

# FY2026 PROPOSED BUDGET



#### Fire & Rescue

Presented to the City Council
On March 5, 2025

Perry E. Plummer
Fire Chief / Emergency Management Director

#### **Mission Statement**

To provide the community with information, education, services and representation to improve the quality of life and to enhance their ability to survive the devastation of fire, environmental, natural, and man-made emergencies.



Our real mission lies in a statement that has been repeated for more than 100 years.

The first duty of government is to keep the people safe.

Because if we don't, nothing else matters!

|                                 | 7,891,558<br>17,298,396<br>2,805,056<br>31,493,614 | 8,820,760<br>18,866,656<br>3,616,567<br>35,257,601 | 20,199,334<br>3,645,193<br>38,510,525            | 21,137,974<br>4,589,131<br>40,997,129            | 4,286,840<br>43,735,038<br>8,454,265 | 5,404,763<br>48,768,600<br>9,075,484 |                       |                               |                                    |  |  |
|---------------------------------|--|--|--|--|--------------------------------------|--------------------------------------|-----------------------|-------------------------------|------------------------------------|--|--|
|                                 | 6,730,748<br>9,296,859<br>1,046,897<br>17,074,504  | 7,295,142<br>10,952,094<br>1,075,000<br>19,322,236 | 7,237,521<br>11,731,122<br>250,000<br>19,218,643 | 7,981,281<br>12,100,816<br>100,000<br>20,182,097 | 11,509,762                           | 20,145,970                           | 425,000<br>21,204,263 |                               | 22.294.069<br>368.398<br>1.375.775 |  |  |
| City<br>School<br>County<br>Tax | 50,939<br>3,044,710<br>31,056<br>3,126,705         | 1,384,216<br>1,568,260<br>811,511<br>3,763,987     | 1,891,620<br>1,332,678<br>28,626<br>3,252,924    | 943,938<br>2,486,604<br>743,760                  | 2,737,909                            | aste                                 | 97 149<br>535,144     | 248,569<br>783,258<br>425,000 |                                    |  |  |
| Balance                         | 673,483<br>723,735<br>796,897                      | 564,394<br>1,655,235<br>28,103<br>2,247,732        | (57,621)<br>779,028<br>(825,000)<br>(103,593)    |  |                                      |                                      | 1,058,293             | 606/827                       |                                    |  |  |

### Build a Resilient Community



#### Capabilities Provided to Our Citizens & Visitors

- Paramedic EMS
- Fire Suppression
- Vehicle Extrication
- Ice / Cold Water Rescue
- High Angle Rescue
- Confined Space Rescue
- Trench Rescue
- Hazardous Materials Response
- Lift Assists
- Animal Removal

- Animal Rescue
- Motor Vehicle Lock-Outs
- Residential Lock-Outs
- Dewatering
- Fire Investigation
- Emergency Planning
- Emergency Management
- Public Education
  - Children's Fire Safety Festival
    - All Volunteer
    - Back after long absence



#### 7,115 Total Responses

(19 ½ responses a day)

- 112 Fires
- 4,621 Emergency Medical Service & Rescue
- 1,296 Non-emergency calls
  - 698 False alarms, both fire and medical
    - 10 Severe weather & Natural Disaster
  - 375 Hazardous materials spills and leaks, electrical arching
    - 3 Overpressure Rupture, Explosion. Overheat

**Extremely Busy Department** 



Our real metric is how quick can we get to the emergency (Response Time) and how many resources (Staffing) do we have to mitigate it once we get there.

How quick can we reduce the damage to the person or property.

- Fires
- Medical Emergencies
  - From Heart Attack to someone who has fallen.
- Broken Pipe

It all comes down to time and resources.



# Simultaneous

versus

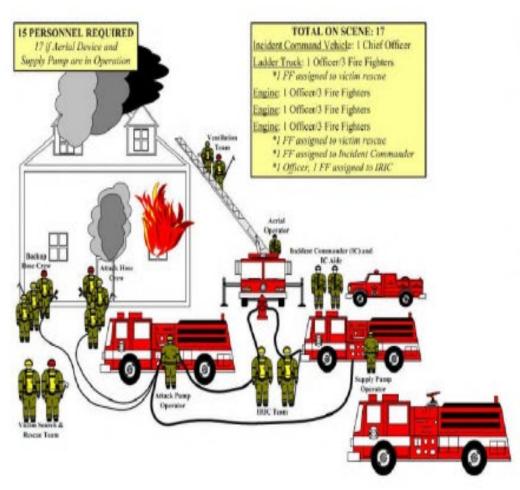
**Sequential** 



How does this relate to a structure fire?



#### NEEDS | NFPA 1710 STAFFING



#### **KEY REQUIREMENTS**



#### Occupancy Type: Single-Family Dwelling Deployment: Minimum of 16 members or 17 if aerial device is used

The initial full alarm assignment to a structure fire in a typical 2000 ft<sup>2</sup> (186 m<sup>2</sup>), two-story, single-family dwelling without a basement and with no exposures must provide for a minimum of 16 members (17 if an aerial device is used).



### Occupancy Type: Open-Air Strip Mall Deployment: Minimum of 27 members or 28 if aerial device is used

The initial full alarm assignment to a structure fire in a typical open-air strip shopping center ranging from 13,000 ft<sup>2</sup> to 196,000 ft<sup>2</sup> (1203 m<sup>2</sup> to 18,209 m<sup>2</sup>) in size must provide for a minimum of 27 members (28 if an aerial device is used).



### Occupancy Type: Garden-Style Apartment Deployment: Minimum of 27 members or 28 if aerial device is used

The initial full alarm assignment to a structure fire in a typical 1200 ft<sup>2</sup> (111 m<sup>2</sup>) apartment within a three-story, garden-style apartment building must provide for a minimum of 27 members (28 if an aerial device is used).

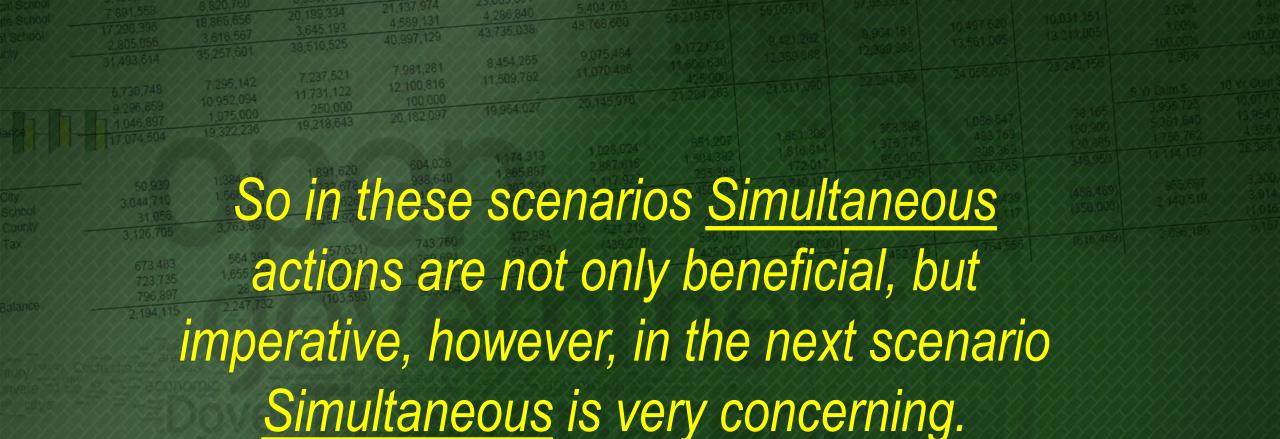


## Occupancy Type: High-Rise Deployment: Minimum of 42 members or 43 if building is equipped with fire pump

The initial full alarm assignment to a fire in a building with the highest floor greater than 75 ft (23 m) above the lowest level of fire department vehicle access must provide for a minimum of 42 members (43 if the building is equipped with a fire pump).

|                          | 7,891,558<br>17,298,396<br>2,805,056<br>31,493,614 | 18,866,656<br>3,616,567<br>35,257,601          | 20,199,334<br>3,645,193<br>38,510,525                   | 21,137,974<br>4,589,131<br>40,997,129<br>7,981,281 | 4,286,840<br>43,735,038<br>8,454,265           | 5,404,763<br>48,768,600<br>9,075,484           | 51,219,578<br>9,172,633<br>11,606,630     |                                 |                      |                      |                        |  |
|--------------------------|--|--|---|--|--|--|---|---------------------------------|----------------------|----------------------|------------------------|--|
| arce                     | 6,730,748<br>9,296,859<br>1,046,89 <sup>2</sup>    | 7,295,142<br>10,952,094<br>1,075,000           | 7,237,521<br>11,731,122<br>250,000<br>19,218,643<br>OOS | 12,100,816<br>100,000                              | 11,509,762<br>19,964,027<br>rela               | te to  | a EN                                      | 1S F                            | mer                  | aenc                 | :v?                    |  |
| City<br>School<br>County | 50,939<br>3,044,710<br>31,056<br>3,126,705         | 1,384,216<br>1,588,260<br>811,511<br>3,763,987 | 1,891,620<br>1,332,678<br>28,626<br>3,252,924           | 938,640<br>938,640<br>943,938<br>2,486,604         | 1,365,887<br>(302,291)<br>2,737,909<br>472,984 | 2,881,017<br>1,117,923<br>5,033,562<br>521,219 | 295,389<br>2,450,978<br>97,149<br>536,144 | 3,840,139<br>248,569<br>783,258 | 2.584.275<br>402.979 | 593,439<br>1 171,117 | (486,469)<br>(358,000) |  |
|                          | 673,483<br>723,735<br>796,897                      | 564,394<br>1,655,235<br>28,103                 | (57.621)<br>7<br>(8)                                    | 2,760<br>22,80 <u>694</u>                          | (591,054                                       |  | 425000                                    |                                 | 482,979              | (764,556)            |                        |  |





#### Simultaneous Calls

Simultaneous calls greatly reduces our resources to mitigate the emergency

49% of the time we are on 2 or more calls at the same time.

2 calls - 32%

3 calls -11%

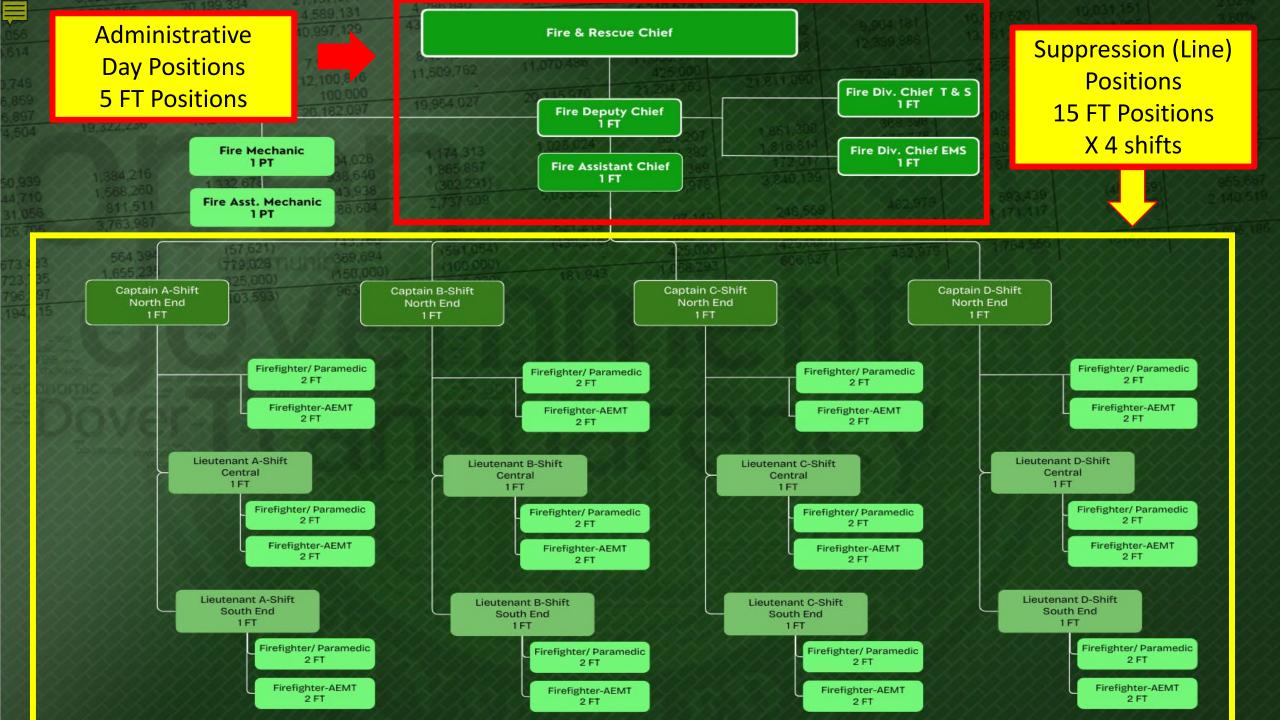
4 or more calls - 12%

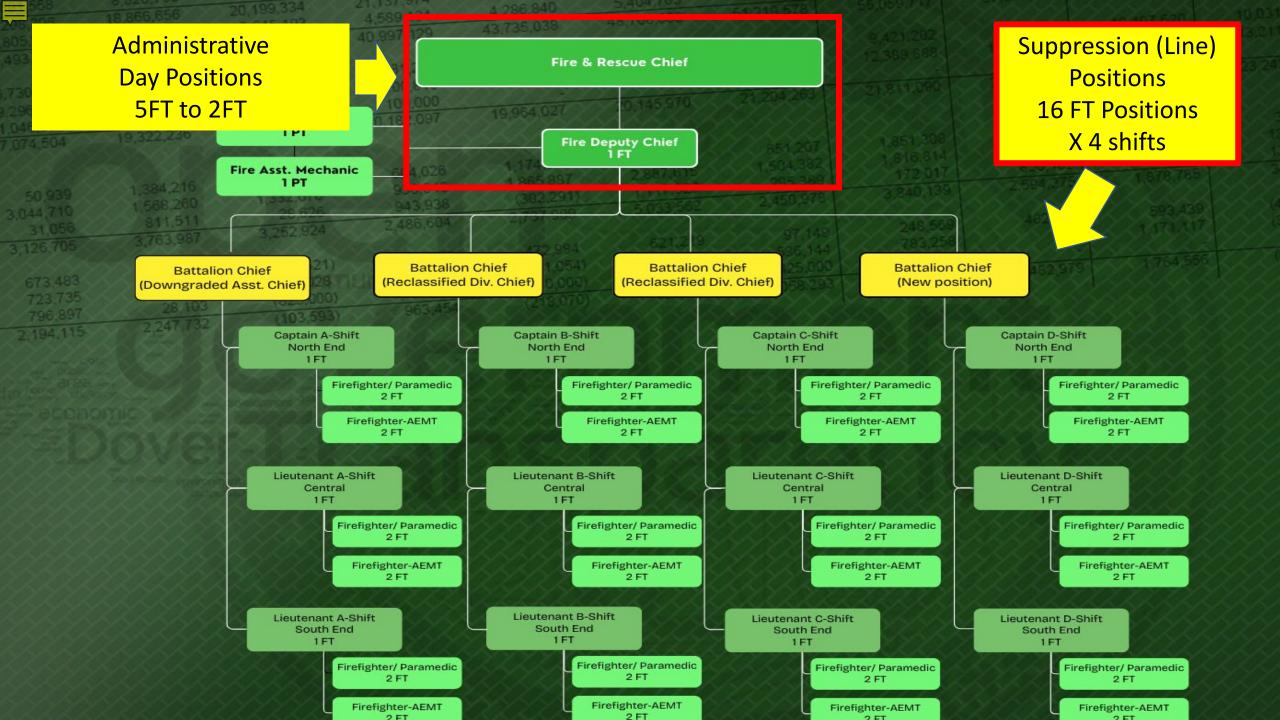
To address the ever increasing demand for services in the most cost effective manner we need to make a major change in the department.

We must reduce our administrative foot print and transfer these resources back to line where the rubber meets the road. Where it will have the greatest impact on safety for the citizen's and firefighters.

#### Reduce administrative foot print by 60 %


- Downgrade Assistant Chief (Administrative position) and transfer it to Suppression
- Reclassify Division Chief of EMS (Administration position) and transfer it to Suppression
- Reclassify Division Chief of Training (Administration position) and transfer it to Suppression

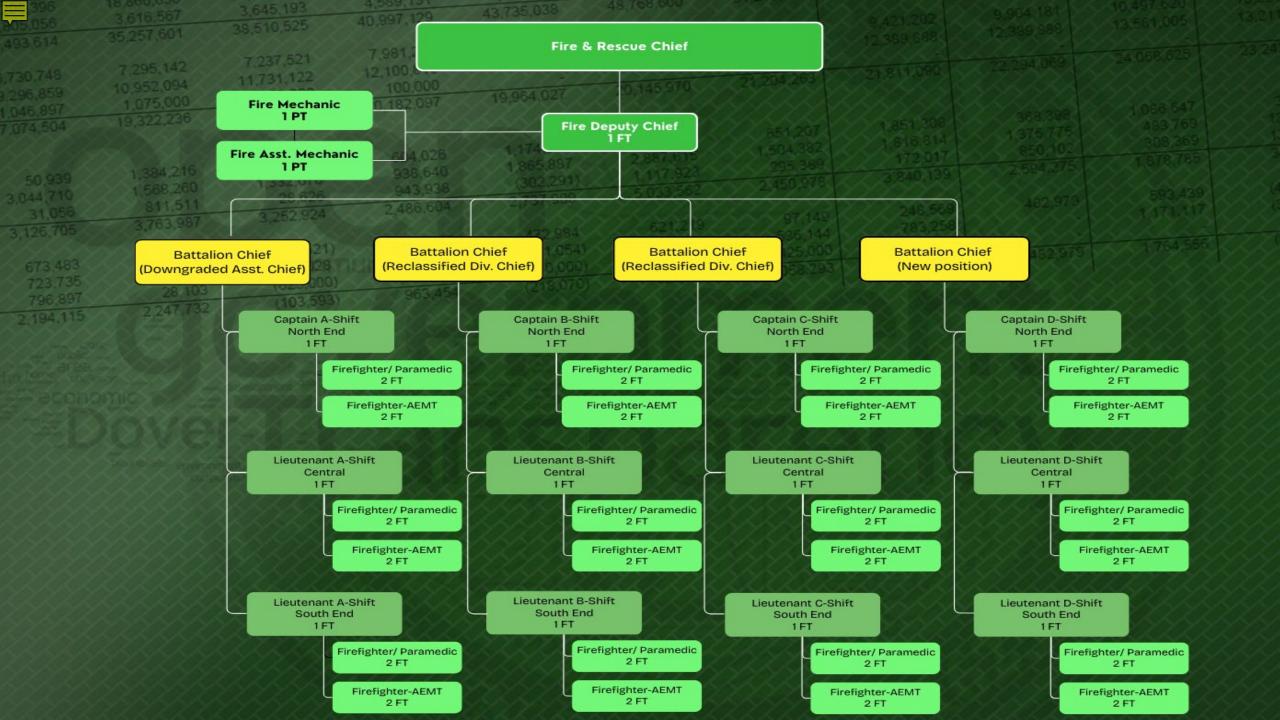




#### **Battalion Chief's**

- Provide more resources in Suppression
- Increased staffing to respond to emergencies
- Provide stronger leadership during emergencies
- Provides for more simultaneous resources
- Increased safety during the most dangerous times
- More efficient fire ground






# **Continuous Quality Improvement Program EMS Advisory Committee**

We have worked with our dedicated fire officers and firefighters over the last few months so this realignment could happen.

The greatest accomplishment is the department's comprehensive Continuous Quality Improvement Program and EMS Advisory Committee.



#### FY25 Fire & Rescue Budget \$ 12,809,683

FY26 Proposed Budget \$ 13,347,091

Bare bones budget to balance increases as much as possible. 75% of accounts reduced or level funded

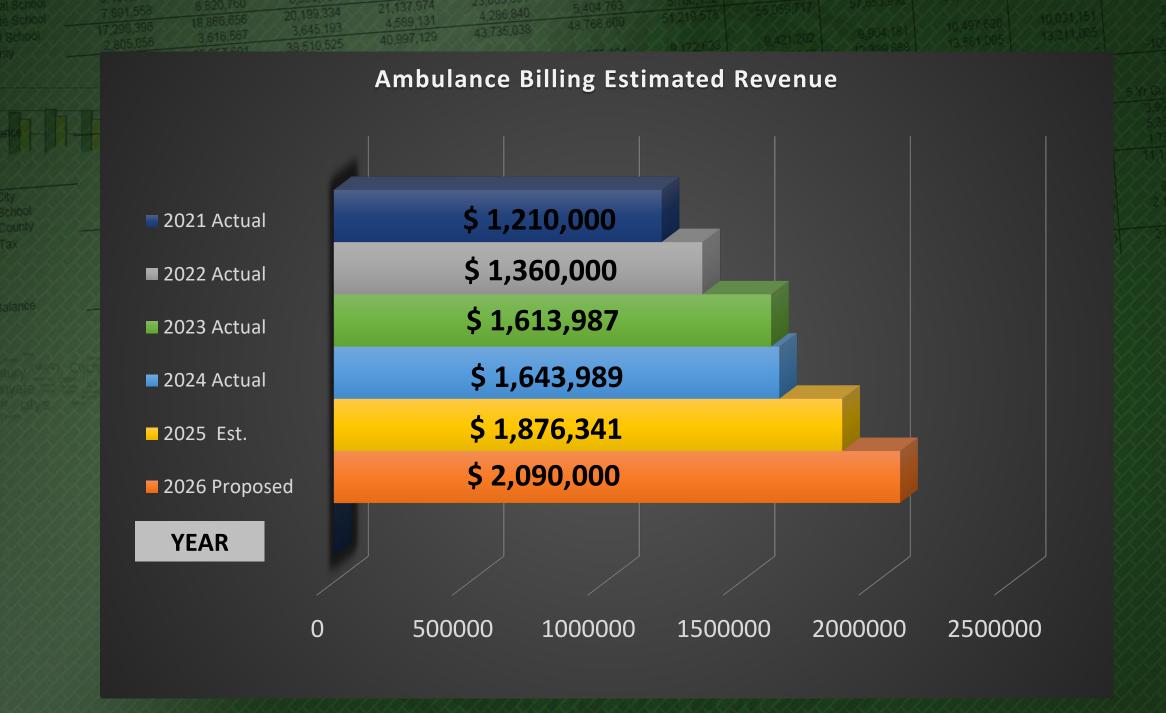
\$537,408 increase of 4.2%

#### **Budget Increases**

- New Contractual Obligations
- Employee Benefit Increases
  - Health Insurance
  - Dental Insurance
  - Disability Insurance
  - Medicare
  - Retirement
- Uniforms PFAS Free Law
- Air Bag Replacement
- B/C Addition
- Overtime

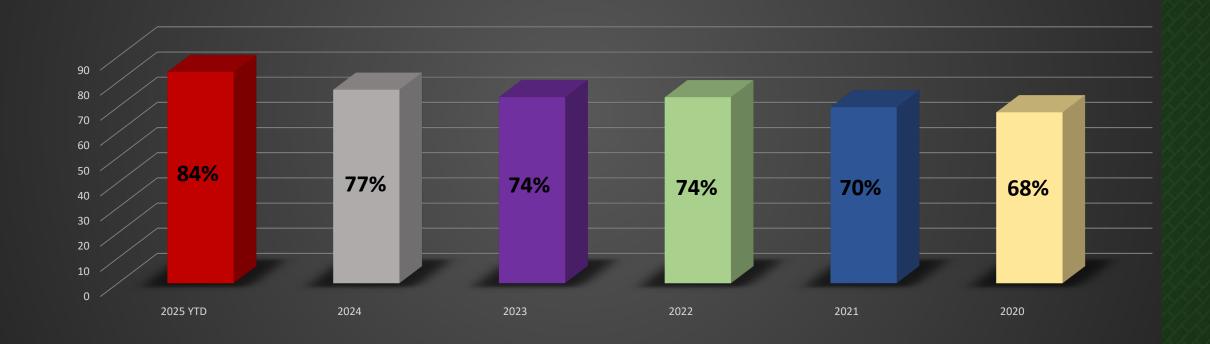
|                          | 7,891,558<br>17,298,396<br>2,805,056<br>31,493,614 | 35,251,00  | 20,199,334<br>3,645,193<br>38,510,525<br>7,237,521 | 21,137,974<br>4,589,131<br>40,997,129<br>7,981,281 | 4,286,840<br>43,735,038<br>8,454,265<br>11,509,762 | 5,404,763<br>48,768,600<br>9,075,484<br>11,070,486 | 51,219,578<br>9,172,633<br>11,606,630 |  |                                 |  |  |
|--------------------------|--|--|--|--|--|--|---------------------------------------|--|---------------------------------|--|--|
| ance A                   | 6,730,748<br>9,296,859<br>1,046,897<br>17,074,504  | 7,295,142<br>10,952,094<br>1,075,000<br>19,322,236 | 11,731,122<br>250,000<br>19,218,643                | 12,100,816<br>100,000<br>20,182,097                | 19,964,027   | 20,145,970   |                                       | 21.811.090<br>1.851.308<br>1.816.814         | 368,398<br>1,375,775<br>850,102 |  |  |
| City<br>School<br>County | 50,939<br>3,044,710<br>31,056<br>3,126,705         | 1,384,216<br>1,568,260<br>811,511<br>3,763,987     | 1,891,620<br>1,332,678<br>28,626<br>3,252,924      | 938,640<br>943,938<br>2,486,604                    | Re   | vei  | nue                                   | 3 840,139<br>3 840,139<br>248,569<br>783,258 |                                 |  |  |
| Balance                  | 673,483<br>723,735<br>796,897<br>2,194,115         | 564,394<br>1,655,235<br>28,103<br>2,247,732        | (57,621)<br>779,028<br>(825,000)<br>(83,593)       | 963,454  | (100,000)  |  | ρF                                    | 606.927                                      | nɗ                              |  |  |

# Ambulance Billing

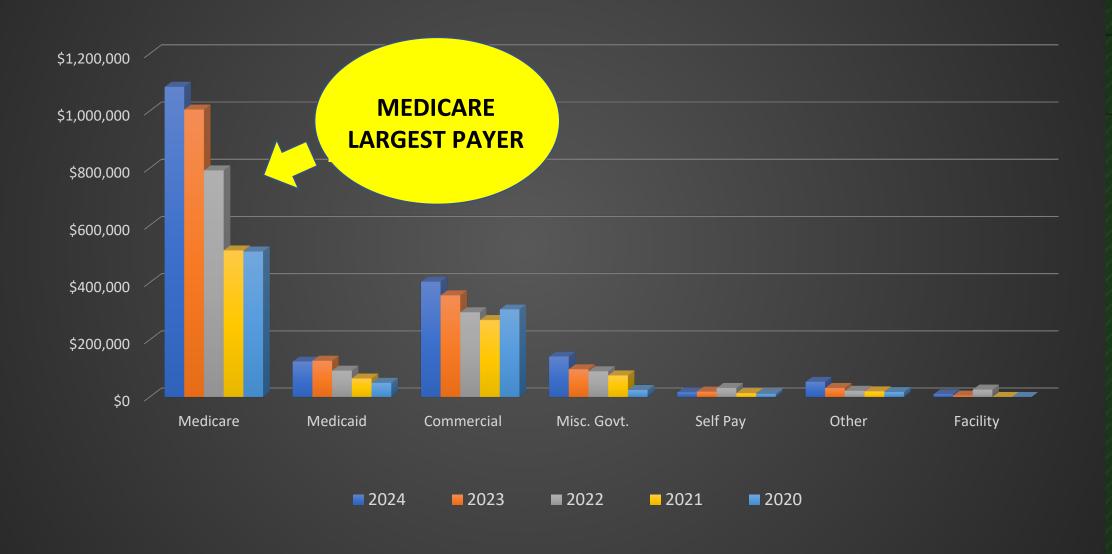


7,891,558 8,820,760 3,045,193 4,589,131 4,286,840 5,404,763 5,404,764 5,404,763 5,404,763 5,404,763 5,404,763 5,404,763 5,404,763 5,404,763 5,404,763 5,404,763 5,404,763 5,404,763 5,404,763 5,404,

#### **Ambulance Revenue Collection Rate**



#### Ambulance Estimated Revenue Breakdown





| al School        | 7,891,558              | 8,820,760<br>18,866,656        | 20,199,334              | 21,137,974<br>4,589,131 | 4,286,840               | 5,404,763<br>48,768,600 | 51,219,578 |                      |           |  |  |
|------------------|------------------------|--------------------------------|-------------------------|-------------------------|-------------------------|-------------------------|------------|----------------------|-----------|--|--|
|                  |                        |                                | 3,645,193<br>38,510,525 | 40,997,129              | 43,735,038              | 9,075,484               |            |                      |           |  |  |
|                  | 31,493,614             | 30,231,03                      | 7,237,521               | 7,981,281               | 8,454,265<br>11,509,762 | 11,070,486              |            |                      |           |  |  |
|                  | 6,730,748<br>9,296,859 | 7,295,142<br>10,952,094        | 11.731.122              | 12,100,816<br>100,000   | 19,964,027              | 20,145,970              |            |                      |           |  |  |
| arice            | 1,046,897              | 1,075,000                      | 250,000<br>19,218,643   | 20,182,097              |                         |                         |            |                      |           |  |  |
|                  |                        |                                | 604 620                 | 604,026                 | 1,174,313               | 1,028,024<br>2,887,615  |            | 1 816,814<br>172,017 |           |  |  |
| City             | 50,939                 | 1,384,216<br>1,568,260         | 1,332,019               | 938,640<br>943,938      | 1,865,887<br>(302,291)  | 1,117,923<br>5,033,562  | 2,450,978  |                      |           |  |  |
| School<br>County | 3,044,710<br>31,056    | 811,511<br>3,763,987           | 28.626<br>3,252,924     | 2,486,604               |                         |                         |            |                      |           |  |  |
| Tax              | 3,126,705              |                                | (57,621)                | 743,760                 | 472,984<br>(591,054)    | (439,276)               |            |                      | 1,764,556 |  |  |
|                  | 673,483<br>723,735     | 564,394<br>1,655,235<br>28,403 | (779,028<br>(825,000)   |                         |                         |                         |            | 606.827              |           |  |  |

W 4 Constants 600 722

Alle de siène printing n