

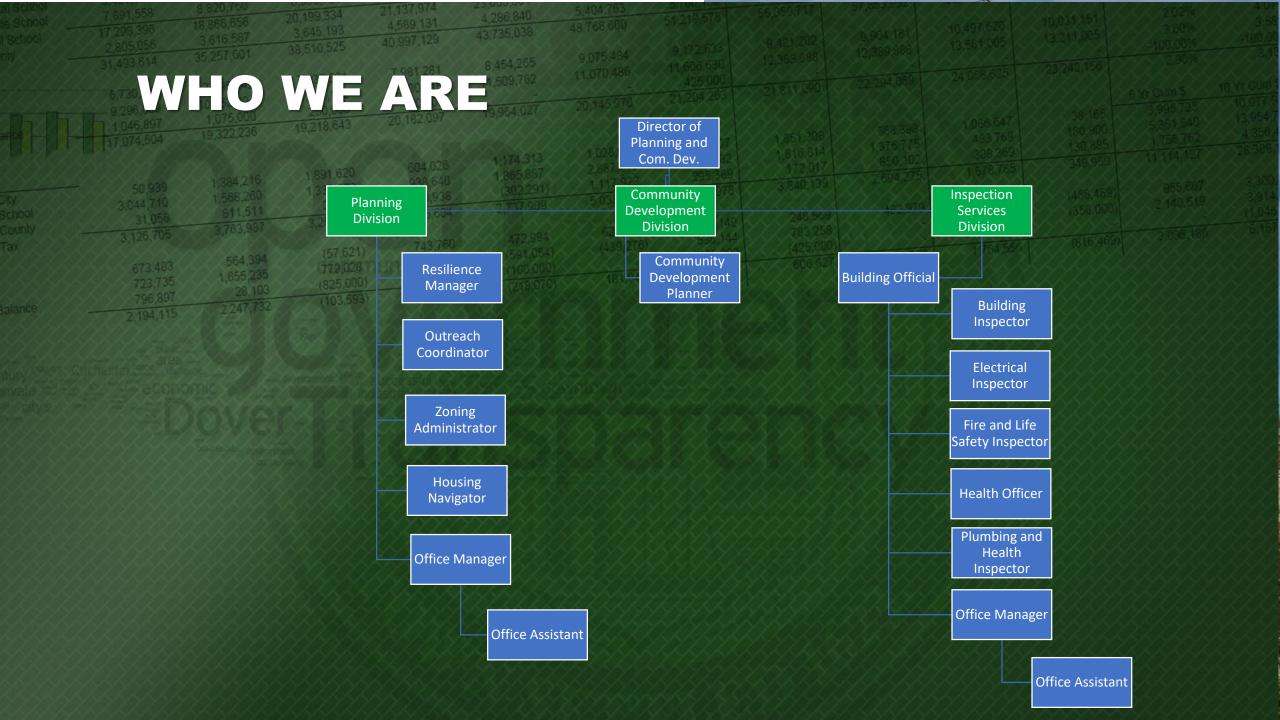
FY2025 PROPOSED BUDGET



Planning & Community Development Department

Presented to the City Council
On March 6, 2024

Donna P. Benton, AICP



WHAT WE DO

The Planning Department is responsible for assisting the community in reaching its goals through creative problem solving.



- ✓ Conservation/Resilience
- ✓ Master Plan
- **✓** Placemaking (Arts, Trails)
- **✓** Transportation
- ✓ Housing
- ✓ Inspection Services (Health, Plumbing, Electrical, Life Safety, Commercial and Residential Building)





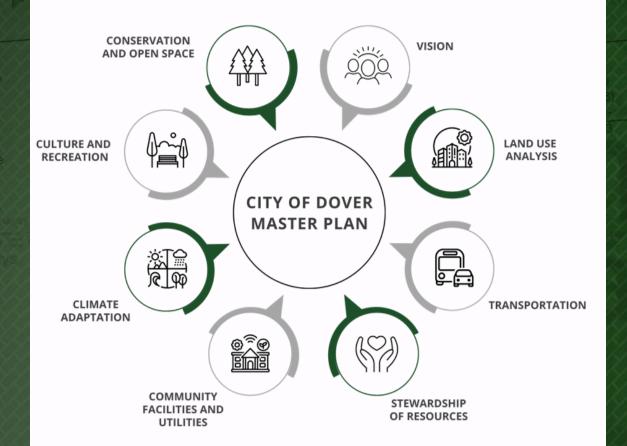
Master Plan

1,981,281 8,454 2,100,816 11,509

8,454,265 11,509,762 9,075,484 11,070,486

0.000

19,964,027 20,145,97







CITY OF DOVER, NEW HAMPSHIRE MASTER PLAN

2018 Climate Adaptation Chapter

Planning Today for a Resilient Tomorrow







Master Plan

Recommendations and Implementation Plan – Transportation

7,981,281 12,100,816 100,000 20,182,097

Connectivity (C)

Goal/Action			Responsibility	Chapter Reference	Status
Goal	Dover provides an attractive, integrated transportation netwo pedestrian, bicycle, and public transit travel throughout the C				
Objective C1	Build and maintain attractive infrastructure that accommodate neighborhoods.				
Action C 1.1	Conduct a citywide existing conditions sidewalk inventory and establish a sidewalk asset management plan that will be used to set annual sidewalk budgets and set priorities for implementation into the CIP.	Immediate	Transportation Advisory Commission	Pg. 18-22	In Progress (2024)
Action C 1.2	Use the sidewalk asset management plan to target the construction of sidewalk that connects people to land use (such as connecting the Dover Transportation Center to the downtown or connecting neighborhoods to the Community Trail and other recreational facilities).	Long	Planning and Community Services	Pg. 20	In Progress (2024)
Action C 1.3	Construct sidewalks to connect densely populated areas to the existing sidewalk network and public transit service.	Short	Community Services	Pg. 21-22	Ongoing
Action C 1.4	Utilize existing easements (if allowed) and/or open space parcels to build new off-road pedestrian and bicycle paths between	Ongoing	Community Services	Pg. 23-24	To be Reviewed

Strategic Plan

- ✓ Permit/Plan Portal
- ✓ Professional Development both in house and outside
- ✓ Use of Social Media/Public Outreach
- ✓ Scanning physical files for online viewing
- ✓ Grant opportunities for multiple Departments (ex. LWCF for pool, waterfront pavilion, quality of life items)







Incorporating Diversity, Equity, and Inclusion





- ✓ Including different populations in Master Plan process
- ✓ Video overviews of Planning Board and Zoning Board meetings
- ✓ Multiple ways for public to provide input
- ✓ Bi-weekly E-newsletters
- ✓ Guests on Dover Download podcast
- ✓ Placemaking for all (Arts, Trails, multi-modal transportation)
- ✓ Housing Efforts to encourage diverse housing options
- ✓ Professional Development including DEI specifically

Highlights of FY25

Addition of Inspection Services (Budget-wise) plus new facility needs

Update Land Use Chapter

Housing Navigator (continued through InvestNH)

Customer Service and Outreach

In no particular order

Back to the Basics

- **General Fund Request:**
- Change from FY24:
- % of total GF Budget:
- % of total Municipal:
- Revenue:

- \$2,473,641
- \$1,212,299
 - 1.5
 - 1.4
- \$381,674 for Planning
- \$1,200,475 for Inspection Services

REVENUE CHANGE:

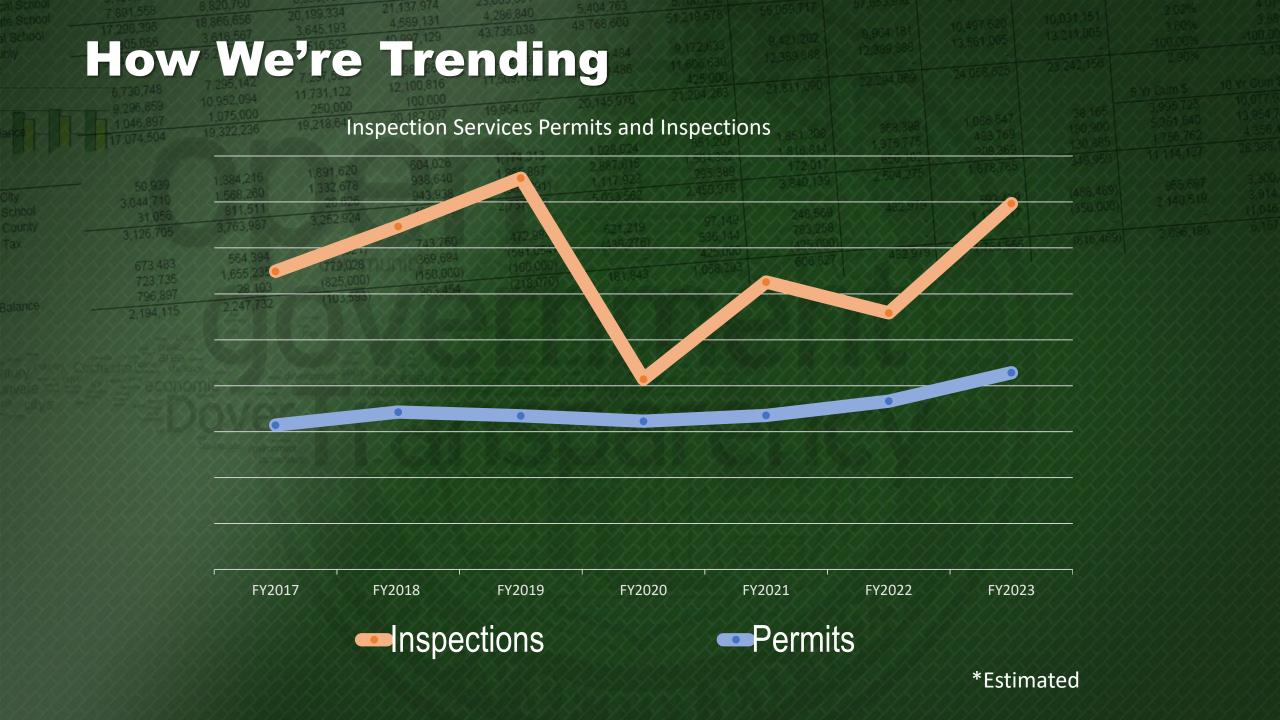
\$23,476 for Planning

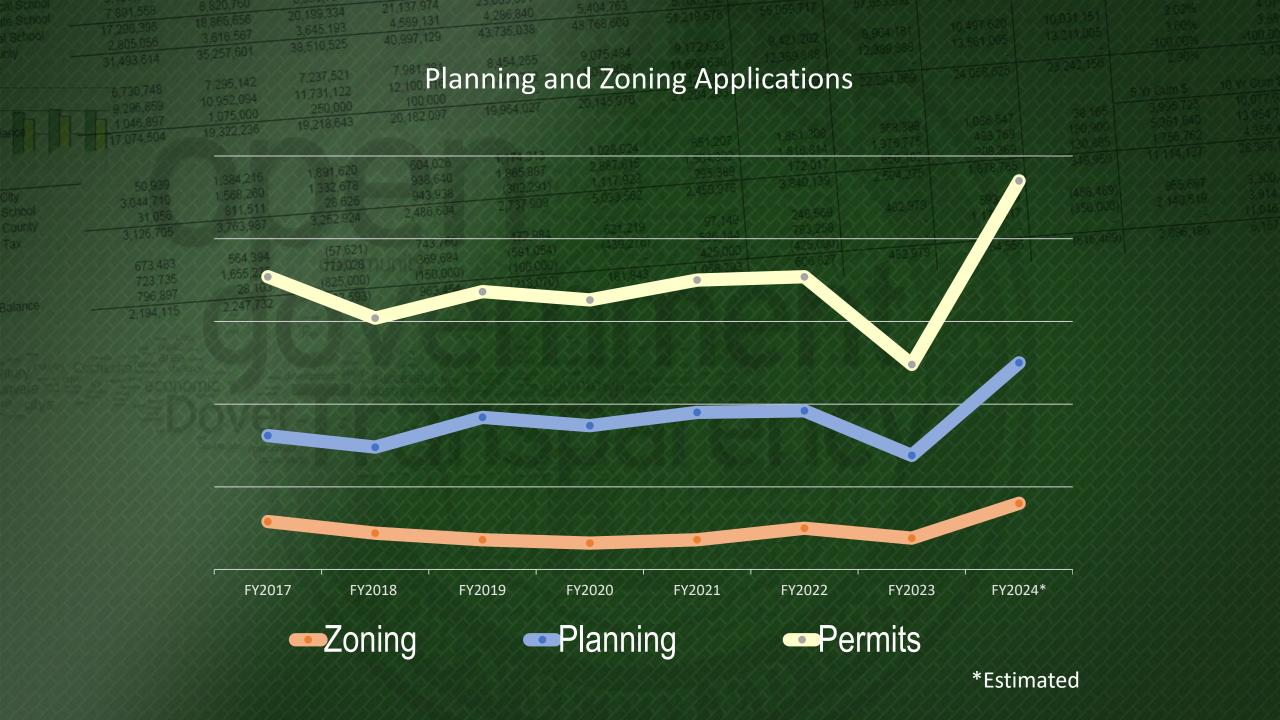
\$195,500 for Inspection Services

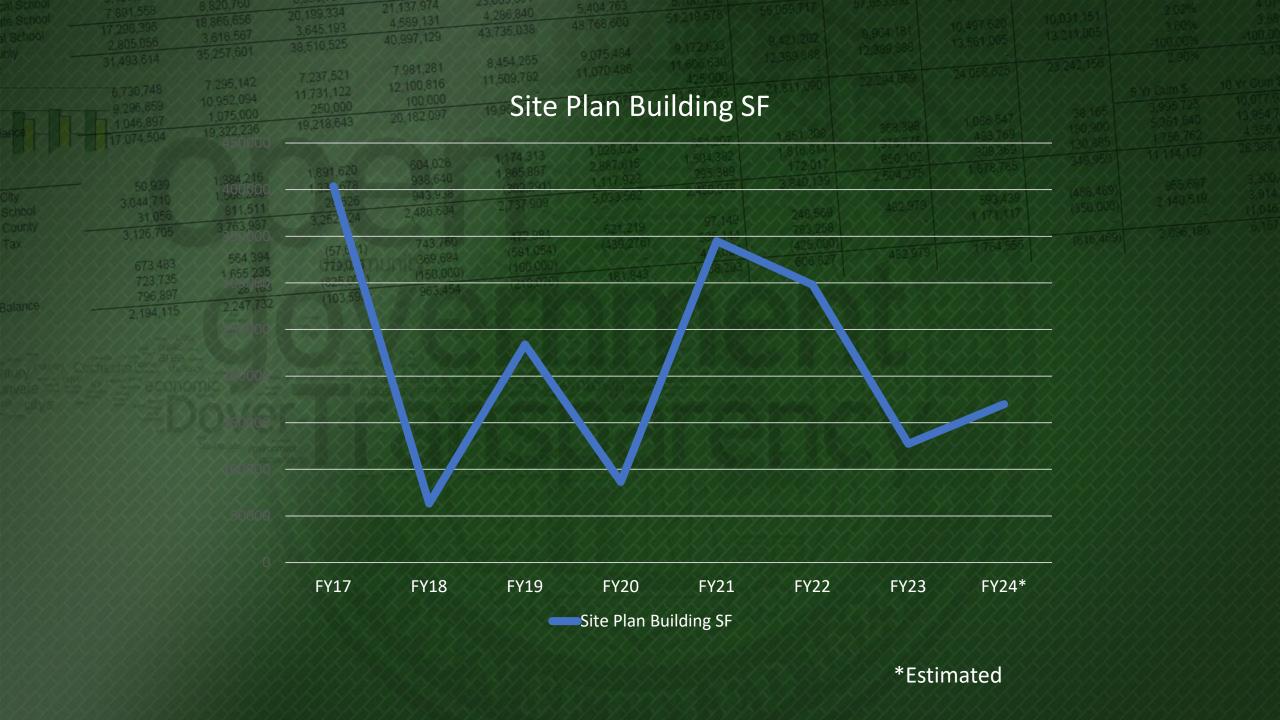
Second Building Inspector Option

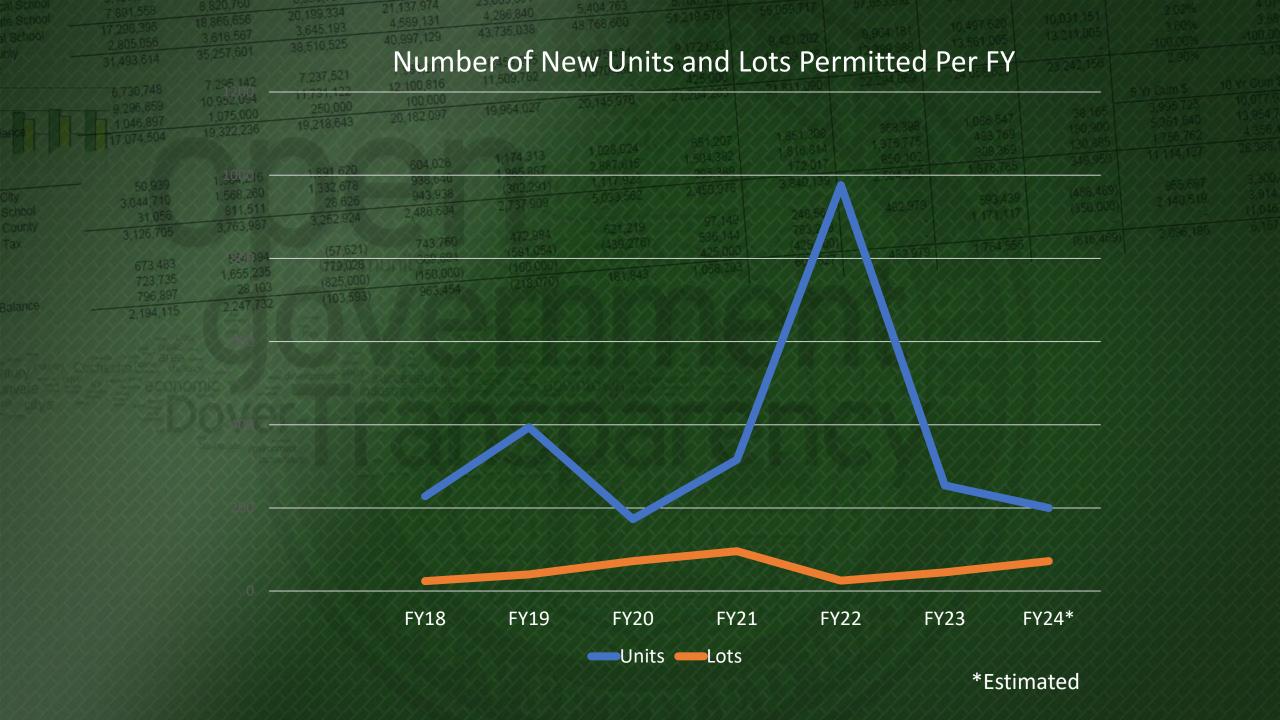
- ✓ Lower staff ratio compared to similar communities
- ✓ Receives ~50 phone calls every day
- ✓ Permit data trending up again
- **✓** Commercial and Residential Development needs
- ✓ Plan review takes time
- ✓ Code knowledge/research
- ✓ High number of inspections needed













In no particular order

7,891,558 8,820,760 17,298,396 18,866,656 2,905,056 3,616,567	20,199,334 3,645,193	(137,974 23,00 4,589,131 4,2 (0,997,129 43,7	36,840 5,404,763 35,038 48,768,600				
31,493,614 35,257,601	7,237,521	7,981,281 8,4 ⁶ 12,100,816 11,5	454,265 9,075,484 509,762 11,070,486				
			20 145.87			38 165 130,900 5,361,64	25 10,077,9 340 13,954,7

RECAP

- Addition of Inspection Services and Building
- InvestNH Revenue
- Update Land Use Chapter
- Customer Service/Outreach

Thank you

Questions?