



# POLICE DEPARTMENT

Presented to the City Council
On April 15, 2015

By Chief Anthony F. Colarusso, Jr.



# Dover Police Department

# FY16 Budget Process General Fund

Staff Request to Chief Chief to City Manager

City Manager Proposed

\$7,882,441

\$7,878,171 (\$4,270)

\$7,804,208 (\$73,963)

FY15 Police Budget \$7,420,749 FY16 Proposed Budget \$7,804,208 \$383,459 Increase



# Dover Police Department

## **Budget Highlights**

Increase of one Police Officer

WDH Grant of \$125,000

Utility costs for the new police facility



**Dover Middle School SRO** 

## Calls for Service at the Dover Middle School

2010: 115

2011: 93

2012: 89

2013:90

2014: 83



**Dover Middle School SRO** 

# Types of Calls at the Dover Middle School

- Assault
- Theft
- Drug Possession
- Missing Person/Attempt to Locate
- Vandalism
- Harassment



**Dover Middle School SRO** 

## Duties of the Dover Middle School Resource Officer

- Bullying prevention and investigation
- Social media education for students, teachers, and parents
- Truancy enforcement and tracking attendance of at risk youth
- Overall coordination of the DARE program
- Liaison with Juvenile Probation
- Safety Planning and Security
- Threat Assessment



Community Outreach Bureau

## **Funding for Community Outreach Bureau**

Drug Free Communities Grant expired 12/31/14

- Wentworth Douglass Hospital = \$125,000
- Stop Act Grant
- Granite Youth Alliance (United Way)
- General Fund



**Community Outreach Bureau** 

# **Funding for Community Outreach Bureau**

## Coalition Coordinator: \$73,717


Fully funded by Wentworth Douglass Hospital

## Prevention Coordinator: \$ 56,395

- Funded by Wentworth Douglass Hospital (\$26,283) and
- General Fund (\$30,112)

# Prevention Programmer: \$60,641

- \$45,458 from STOP Act Grant
- \$15,183 from Granite Youth Alliance



# Crime & Activity Trends



# Police Calls for Service

71	2005	28.526 3.252.924	04:190 16:201 2:01000	22,361
3.4	2006			23,219
10.0	2007			24,253
	2008			26,175
	2009			24,910
	2010			24,574
	2011			28,276
	2012			32,461
	2013			30,911
	2014			29,543
	2005 -	2014		+ 32.1%



## Robbery

2010	15
2011	12
2012	9
2013	5
2014	10



#### Burglary

2010	60
2011	90
2012	93
2013	78
2014	51



#### Theft

2010	427
2011	483
2012	532
2013	480
2014	406



#### Vandalism

2010	373
2011	334
2012	360
2013	276
2014	213



# Heroin and Fentanyl Overdoses

2013 9 Overdoses 1 Death

2014 45 Overdoses 6 Deaths

2015 (to date) 11 Overdoses 2 Deaths



# Community Growth Residential & Commercial



## Growth

#### Residential Growth 2000-2015

Population in 2000 = 26,884.

Population in 2015 = 30,528.

Nearly 500 households added since 2010

Growth rate of families with children is over 10%

#### Current projects:

- 45 Additional units in the Cocheco Falls Mills
- 32 Residential units on First Street
- 40-50 Residential units on Portland Ave
- 42 Senior Housing residential units on Grapevine



## Growth

#### Commercial Growth 2000-2015

New businesses added over 6,000 employees

Past 5 years-over 50 new businesses and nearly 850 employees

Five hotels with nearly 400 rooms

Nearly 50 restaurants and bars with liquor licenses

Coming are more restaurants, a manufacturing plant, and an office park

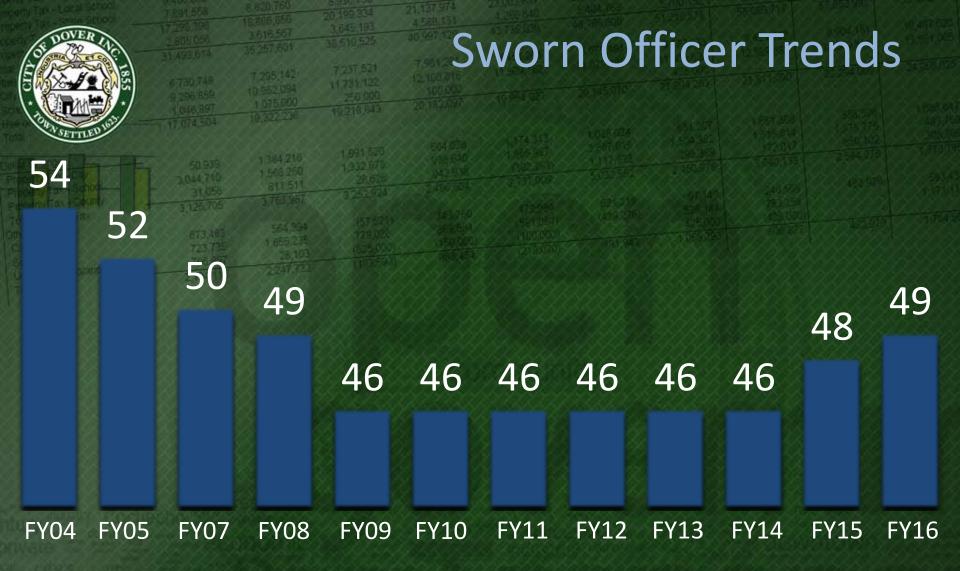


# Staffing Needs

**Strategic Planning Committee 2012** 

"It is imperative that the department add more officers. Otherwise, the community is at risk. The potential consequences of not keeping up with the city's growth have this committee very concerned."

> - Strategic Planning Committee November 2012





# Police Protection Levels

Average per 1000 Residents 2014

	R11511		
Portsmouth	2.9	New Hampshire	2.2
Salem	2.2	Strafford County	1.7
Nashua	2.0	To Cot to NILL Avores	f 2 2
Manchester	2.0	To Get to NH Average	ge of z.z
Concord	2.0	Dover would need 66 Police Officers.	
Londonderry	1.9		
Rochester	1.9	To Get to Strafford County Average of	
Somersworth	1.9	Dover would need 52 Po	lice Officers.
Hudson	1.9		
Derry	1.7	An increase from 48 officer	
Dover	1.6	Dover from 1.59 to	0 1.61.



# **General Fund**

Overtime vs. Overall Budget

50,939 1,384,210 1,332 3,044,710 1,566,260 2,3 31,056 811,511 2,3 3,126,705 3,763,967 3,26	Overtime	Total Budget	%
Salem	\$853,208	\$9,784,158	8.7%
Derry	\$620,432	\$8,433,391	7.3%
Londonderry	\$519,904	\$7,965,362	6.5%
Portsmouth	\$519,423	\$9,343,994	5.6%
Keene	\$353,730	\$6,681,610	5.2%
Merrimack	\$261,486	\$5,651,034	4.6%
Hudson	\$261,200	\$6,908,300	3.8%
Concord	\$371,082	\$10,185,988	3.6%
Dover FY15	\$221,700	\$7,420,749	3.0%
Dover FY16	\$222,160	\$7,804,208	2.8%
Rochester	\$187,846	\$8,299,508	2.7%




# **General Fund**

**FY15 Overtime Reimbursement** 

OT Spent YTD \$169,233

OT Reimbursed \$29,171 % of Total 17.2%





A Nationally Accredited Law Enforcement Agency