# City of Dover, NH FY25 CDBG Annual Action Plan

Draft

# **Section 1**

**CDBG Program Description** 

#### CDBG PROGRAM DESCRIPTION

The City of Dover is designated as an Entitlement Community by HUD. That means that each year, the City receives funds directly from HUD rather than having to apply to the State for CDBG funds.

These funds may only be used to address one of HUD's three National Objectives:

- 1. Benefit low and moderate income persons.
- 2. Prevent or eliminate blight.
- 3. Meet other community development needs having a particular urgency because existing conditions pose a serious and immediate threat to the health or welfare of the community, and other financial resources are not available to meet such needs.

The City of Dover has traditionally used CDBG funding to address the first National Objective listed above.

#### **CONSOLIDATED PLAN**

In 2020, the City adopted a 5-year Consolidated Plan as mandated by HUD requirements. The Consolidated Plan serves as a strategic plan for addressing issues such as of homelessness, housing, public services, community and development needs and expanding economic opportunities for very low, low and moderate income persons within the community. The Consolidated Plan includes the Goals provided below. Funded activities must meet one of the Goals.

## **DOVER CONSOLIDATED PLAN GOALS**

Goal #1: Access to Services

Goal Description: To provide increased opportunities to residents of the City who require education, health,

recreation, shelter, transportation and related human services.

Goal #2: Renter and Homeowner Assistance

Goal Description: Weatherization and energy efficiency, Housing unit rehab, security deposit assistance,

Lead based paint hazard.

Goal #3: Public Improvements

Goal Description: Development and improvements related to facilities and housing units utilized by

qualifying populations and individuals.

Goal #4: Economic Development

Goal Description: Improvements, and the support of efforts, intended to promote economic development

and to enhance economic opportunities for qualifying business, populations and

individuals.

Goal #5: Accessibility and Transportation

Goal Description: Access to social services and employment and removal of architectural barriers.

## **ACTION PLAN**

To implement the Consolidated Plan, the community must annually adopt an Action Plan that identifies activities and projects that the community has decided to fund with CDBG funds. The Action Plan serves as a means to assure that the Goal and Objectives of the Consolidated Plan are being addressed. As part of the Action Plan process, citizens must be allowed an opportunity to provide comments on the Plan during the review process and after it has been approved by the City. After approval by the City, and a subsequent 30-day public comment period, the Action Plan must be sent to HUD for their review and approval.

This is the fifth Action Plan of the current Consolidated Plan.

## **ELIGIBLE ACTIVITIES**

Examples of eligible activities include:

Acquisition: Acquisition of real property for any public purpose.

Activity Delivery Costs (ADC): Separate from general administration and planning activities, these are costs associated with administering specific grant awards. These costs include activities such as contract provision monitoring, Davis Bacon related activities and preforming environmental reviews for each recipient.

Administration and Planning: Payment of administrative costs and carrying charges related to the general planning and execution of Community Development program. The amount shall not exceed 20 percent of the grant plus 20 percent of the current year's estimated program income.

Clearance and Remediation Activities: Clearance, demolition, and removal of buildings and improvements.

Disposition: Disposition of real property acquired with CDBG funds.

*Economic Development*: Activities include direct economic development assistance to for-profit entities and job training programs.

Housing Rehabilitation: Single family, multi-family, low income public housing or other publicly owned residential buildings.

Loss of Rental Income: Payments to owners for losses of rental income during relocation of individuals or families displaced by Community Development program activities.

Planning: Planning activities, data gathering, studies and analysis.

*Public Facilities and Improvements*: Acquisition, construction, reconstruction, rehabilitation or installation of public facilities and improvements.

*Public Services*. Provision of public services including labor, supplies, and materials. The amount shall not exceed 15 percent of the grant plus 15 percent of program income from the previous year.

## **Section 2**

Funding Pool, Funding Categories, Mandated Funding Formulas, Proposed Funding by Category & Contingency Funding Formula

## AVAILABLE FUNDING Overview

## **FUNDING POOL**

The City of Dover calculates the total FY25 Action Plan funding pool based upon the following factors:

Anticipated FY25 Annual Allocation from HUD: \$307,000.00
 Anticipated FY25 Program Income available for FY25 AP: \$10,030.00
 Anticipated FY24 Program Income available for FY25 AP: \$11,200.00

Based upon items 1, 2 & 3 above, the total anticipated funding pool for the FY25 Action Plan is \$328,230.00

## **FUNDING CATEGORIES**

All funded activities fall into one of four categories:

- 1. Public Services
- 2. Public Facilities
- 3. Economic Development
- 4. Administration (General Administration & Planning; Activity Administration)

#### **HUD MANDATED FUNDING FORMULAS**

*Public Services*: The <u>maximum</u> amount of funding that can be allocated for all Public Services equals fifteen percent of the *anticipated* FY25 grant amount plus fifteen percent of the *anticipated* FY24 program income: **\$48,150.00** 

General Administration & Planning: The <u>maximum</u> amount of funding that can be allocated for General Administration & Planning equals twenty percent of the *anticipated* FY25 grant amount plus twenty percent of the *anticipated* FY25 program income: \$63,760.00

Note: There are no HUD mandated funding formulas/caps for Public Facilities, Economic Development or Activity Administration

FY25 Action Plan Section 2 Page 1 of 2

## PROPOSED FUNDING BY CATEGORY

Public Services: \$48,150.00

 Allocations to applicants under the Public Services category include activities such as operating expenses, supplies and rental security deposits.

Public Facilities: \$199,625.00

Funding for construction based activities and projects.

Economic Development: \$8,695.00

Funding for the DELP loan pool and related economic development activities.

Administration: \$71,760.00

General Administration & Planning: \$63,760.00

General Administration of the CDBG program such as updating of the Consolidated Plan; development of the Action Plan; annual performance reporting to HUD (CAPER); quarterly and semi-annual reporting to HUD; training & legal notices.

Activity Administration: \$8,000.00

Administrative costs associated with individual Activities. Activity specific costs include contract development & administration, processing requests for reimbursement, site visits, subrecipient monitoring and environmental review.

## **CONTINGENCY FUNDING FORMULA**

In the event that that the FY25 Entitlement Grant amount and/or the FY24 or FY25 Program Income amounts are other than as listed above, allocations will be adjusted as follows:

*Public Services*: Public Service allocations will each be adjusted by an equal percentage, to achieve a total Public Service allocation amount that will meet, but not exceed, the 15% Public Services CAP.

General Administration and Planning: Allocation will be adjusted to meet, but not exceed, the 20% cap.

Economic Development: After adjusting for General Administration and Public Services, the Economic Development allocation will be adjusted as necessary to assure that the total of all FY25 allocations meet, but do not exceed, the total funding pool.

FY25 Action Plan Section 2 Page **2** of **2** 

# **Section 3**

Funding Requests – Activity Summary

## **FUNDING REQUESTS – ACTIVITY SUMMARY**

## Public Services, Public Facilities, Economic Development & Administration

Following are the names of applicants with the amount requested, Planning Board recommended funding and a very brief description of proposed use of funds. See applications from organizations in Section 4 for a description of the program and expanded discussion regarding use of funds. See Section 2 for anticipated funding pool, HUD mandated spending caps for Public Services & Administration, proposed funding by category and contingency funding formula.

## **PUBLIC SERVICES**

## 1. AIDS Response Seacoast

Amount Requested: \$10,000.00 Planning Board Recommendation: \$7,250.00

Partially support the salaries and benefits of the Case Management Department staff, consisting of a Program Manager, Medical Case Managers and a Financial Administrator.

## 2. Alliance for Community Transportation

Amount Requested: \$4,000.00 Planning Board Recommendation: \$4,000.00

Operate TripLink, a regional transportation call center; operate Community Rides that provides transportation to healthcare for seniors and individuals with disabilities; provide staffing for Regional Coordination Council to provide greater access to community transportation resources.

## 3. CASA of NH

Amount Requested: \$5,000.00 Planning Board Recommendation: \$3,000.00

Recruitment and training/support of additional CASA Volunteer Advocates to serve the victimized children of Dover

#### 4. Community Partners

Amount Requested: \$5,000.00 Planning Board Recommendation: \$4,000.00

Provide rental assistance including security deposits, and first month's rent assistance for individuals and families in Dover with mental illness or a developmental disability who are in threat of becoming homeless.

## 5. Cornerstone VNA

Amount Requested: \$25,000.00 Planning Board Recommendation: \$3,000.00

Offset underinsured or free care provided to Dover residents in need. It would also offset subsidized homemaking services, community education, and caregiver support in Dover.

## 6. Cross Roads

Amount Requested: \$15,000.00 Planning Board Recommendation: \$7,250.00

Provide emergency and transitional shelter and supportive services for families and individuals from Dover who are experiencing homelessness.

## 7. Dover Welfare

Amount requested: \$5,000.00 Planning Board Recommendation: \$3,000.00

Security deposit program. To help people of Dover move into apartments when they cannot afford deposits.

## 8. HAVEN

Amount Requested: \$7,500.00 Planning Board Recommendation: \$6,000.00

Funds requested will pay a portion (approximately 5%) of the rental costs of our new Strafford County 6-unit Domestic Violence shelter

## 9. My Friend's Place

Amount requested: \$30,000.00 Planning Board Recommendation: \$7,650.00

General operating cost to run both the Emergency Shelter and the Transitional Housing programs.

#### 10. Strafford Nutrition & Meals on Wheels

Amount requested: \$5,000.00 Planning Board Recommendation: \$3,000.00

Help provide meals to homebound, elderly & low-income disabled Dover residents. Approximately 5,000 meals.

## 11. Triangle Club

Amount Requested: \$18,796.99 Planning Board Recommendation: \$0.00

General operating costs/ custodial payroll

## **PUBLIC FACILITIES PROJECTS**

1. Community Action Partnership of Strafford County - Weatherization & Energy Efficiency

Amount Requested: \$25,000.00 Planning Board Recommendation: \$25,000.00

Funding to supplement the Weatherization Assistance Program for Dover residents.

2. MFP Barn

Amount Requested: \$30,625.00 Planning Board Recommendation: \$30,625.00

New roof and siding of existing barn storage building.

3. Dover Housing Authority - Elevator Modernization @ Jack Buckley Commons

Amount Requested: \$200,740.00 Planning Board Recommendation: \$5,000.00

Modernization of elevator in elderly/disabled low-income residential building.

4. Triangle Club – Mini Splits

Amount Requested: \$20,000.00 Planning Board Recommendation: \$20,000.00

Upgrading electrical in two upstairs offices, installing mini splits in downstairs back room and upstairs office.

5. Triangle Club - Parking Lot and Fence

Amount Requested: \$65,000.00 Planning Board Recommendation: \$65,000.00

Repairing and repaving portion of existing parking lot. Removal and replacement of existing fence.

6. Home for How – Security Cameras

Amount Requested: \$49,000.00 Planning Board Recommendation: \$49,000.00

Install hardwired security system to monitor all areas of the shelter.

7. Home for How - Windows

Amount Requested: \$5,000.00 Planning Board Recommendation: \$5,000.00

Replace two windows in kitchen that do not open with two windows that open for airflow & ventilation.

## **ECONOMIC DEVELOPMENT**

1. City of Dover - Economic Development Activities:

Amount Requested: \$8,695.00 Planning Board Recommendation: \$8,695.00

Funding for the DELP loan pool, job training and related economic development activities.

## **ADMINISTRATION**

1. General Administration & Planning

Amount Requested: \$63,760.00 Planning Board Recommendation: \$63,760.00

Activities associated with overall administration of the CDBG program. Activities include development of the Action Plan; quarterly, semi-annual and annual reporting to HUD; training & legal notices. The amount proposed equals the maximum amount permissible per HUD regulations.

2. Activity Administration

Amount Requested: \$8,000.00 Planning Board Recommendation: \$8,000.00

Administrative costs associated with individual Activities. Activity specific costs include contract development & administration, processing requests for reimbursement, site visits, subrecipient monitoring and environmental review.

# **Section 4**

Applications, Funding Sources, Funding Requests and Recommended Allocations

## **PROPOSED FY25 FUNDING SOURES & ALLOCATIONS**

## FY25 Funding Pool

Available for FY25 Funding Pool:	\$328,230.00
Anticipated FY24 PI available for the FY25 AP:	\$11,200.00
Anticipated FY25 PI available for the FY25 AP:	\$10,030.00
Anticipated FY25 Federal Grant	\$307,000.00

## **Activities**

	Amount	Current Year	Recommended
Public Services	Requested	Allocation	Allocation
AIDS Responses	\$10,000.00	\$10,000.00	\$7,250.00
Alliance for Community Transportation (ACT)	\$4,000.00	\$4,000.00	\$4,000.00
CASA of NH	\$5,000.00	-	\$3,000.00
Community Partners	\$5,000.00	-	\$4,000.00
Cornerstone VNA	\$25,000.00	-	\$3,000.00
Cross Roads	\$15,000.00	-	\$7,250.00
Dover Welfare Sec Deposit	\$5,000.00	\$4,500.00	\$3,000.00
HAVEN	\$7,500.00	\$7,500.00	\$6,000.00
My Friends Place (MFP)	\$30,000.00	\$30,000.00	\$7,650.00
Strafford Nutrition Meals on Wheels (SNMoW)	\$5,000.00	\$5,000.00	\$3,000.00
Triangle Club	\$18,796.99		\$0.00
Total	\$130,296.99	\$61,000.00	\$48,150.00

Economic Development	Amount Requested	Current Year Allocation	Recommended Allocation
Loan Pool & Business Assistance	\$8,695.00		\$8,695.00
Total	\$8,695.00		\$8,695.00

2.10.2.000	Amount	Current Year	Recommended
Public Facilities	Requested	Allocation	Allocation
CAP Weatherization & Energy Efficiency Program	\$25,000.00	\$25,000.00	\$25,000.00
MFP Barn	\$30,625.00	-	\$30,625.00
DHA - Elevator Modernization @ Jack Buckley Commons	\$200,740.00	-	\$5,000.00
Triangle Club - Mini Splits	\$20,000.00	-	\$20,000.00
Triangle Club - Parking & Fence	\$65,000.00	-	\$65,000.00
Home for Now - Security Cameras	\$49,000.00	-	\$49,000.00
Home for Now - Windows	\$5,000.00	-	\$5,000.00
Total	\$395,365.00	\$25,000.00	\$199,625.00

Administration	Amount Requested	Current Year Allocation	Recommended Allocation
General Administration	\$63,760.00	\$63,504.00	\$63,760.00
Econ Dev Adm	\$2,000.00	-	\$2,000.00
CAP Weatherization Admin	\$1,000.00	\$2,000.00	\$1,000.00
MFP Barn Admin	\$1,000.00	-	\$1,000.00
DHA - Elevator Admin	\$0.00	-	\$0.00
Triangle Club Mini Splits Admin	\$1,000.00	-	\$1,000.00
Triangle Club Parking & Fence Admin	\$1,000.00	-	\$1,000.00
Home for Now Security Cameras Admin	\$1,000.00	-	\$1,000.00
Home for Now Windows Admin	\$1,000.00	-	\$1,000.00
Total	\$71,760.00	\$65,504.00	\$71,760.00

Grand Total	\$606,116.99	\$328,230.00

## **APPLICATION: DOVER CDBG FY25**

Applicant	INFORMATION
Organization AIDS Response Seacoast	
Name of Program or Project Medical Case Management	
Name of Executive Director Tamara Leibowitz	
Mailing Address 7 Junkins Avenue Portsmouth, NH 03801	
Physical Address Same	
Contact Person Tamara Leibowitz	Phone 603-433-5377
E-Mail tamaral@arsnh.org	Website www.aidsresponse.org
Identify the Type of Organization Applying for Funds (Note	: More than one may apply)
∑ 501(c)(3) ☐ For-profit au Government	thorized under 570.201(o) Unit of
Faith-based Organization Institution or	f Higher Education
Other (Explain):	
Tax ID # 22-2884488	
<b>SAM UEI #</b> V1F8M6GH2P98	SAM Expiration Date 2-01-2024
ACTIVITY or PROJECT INFORMATION	
Activity or Pro	DIECT INFORMATION
Amount of Dover CDBG funds requested for activity/project	t: \$ 10,000
Provide a <u>very brief</u> summary of the <u>activity</u> or <u>project</u> for very two sentences (i.e. After School Care for K-4 <sup>th</sup> grade student Funding will be utilized to partially support salaries and beneficiary Manager, Medical Case managers and a Financial and the program Manager.	efits of the Case Management Department staff, consisting of a
PROJECT	r Location
Location(s) where services will be provided or physical imp 7 Junkins Ave. Portsmouth, NH 03801	rovements will be made.

Beneficiaries
Beneficiary type: (e.g. Homeless Individuals, Low-Income Households, etc.)
Persons living with HIV/AIDS, Low-income households
Beneficiaries:
For <u>FY 2025</u> (7/1/2024 – 6/30/2025) please provide the <i>estimated</i> number of unduplicated Dover beneficiaries that will benefit from this CDBG funded activity or project, not necessarily your entire client population (Note: these numbers will be monitored during the funding year): 22
For <u>FY 2023</u> (7/1/2022 – 6/30/2023) please provide the number of unduplicated Dover beneficiaries that benefited from this activity or program, not necessarily your entire client population: 22
Were Dover CDBG funds used to fund this activity or project in FY 2024 (7/1/2023 – 6/30/2024): yes  If so, how much? \$8100.00

	CLIENT PO	PULATION	
Does your organization have criteria/protocoassistance for this program or activity?:	•		termine when clients will or will not receive
If yes, are the criteria/protocols in writing?:	X Yes	No	

## NARRATIVE - PUBLIC SERVICE ACTIVITY OR PROGRAM ONLY

Please provide a detailed description for the proposed <u>activity</u> (not the organization). This section should describe the use of funds, why the funds are needed and how the funds will ultimately benefit Dover low-moderate income individuals.

The Department of Clients Services provides clients-centered Medical Case Management for people living with HIV/AIDS who live in Rockingham and Strafford Counties of New Hampshire. Case managers at ARS provide direct, face-to-face meetings for initial assessments, reassessments and informal 'check-in' meetings, phone support and medical and social referrals as indicated. Within this process, a client's needs and goals are assessed and an individual service plan (ISP) is developed in collaboration with the client to attain their goals. A case manager coordinates this process by providing information, advocacy and referrals linking clients to primary and specialty health care, dental, mental health/substance misuse counseling, Medicaid, Medicare, fuel assistance, SNAP, Section 8 Housing and the AIDS Drug Assistance Program (ADAP) administered by the New Hampshire Department of Health and Human Services CARE program.

CDBG funds will be used to partially cover the salaries and benefits of the Medical Case Managers, program director and financial administrator. The services provided by ARS Client Services Department directly benefit Dover residents, of which 90 % are low or very low incomes, receive the medical care necessary for them to maintain their health and obtain viral suppression.

## NARRATIVE - PUBLIC FACILITY ACTIVITY OR PROJECT ONLY

Please provide the following information for the proposed project (not the organization):

Describe the nature of the project:

Describe how the project will ultimately benefit Dover low/moderate income individuals or Dover presumed benefit populations :

Proposed project starting date:

Proposed project completion date:

Provide a total project cost broken down by major phases of the project (purchase property, clearing & grading, foundation, building construction, etc.):

Note: Written estimates, <u>based upon the information provided above</u>, are required and must be submitted with this application. Estimates must be prepared by qualified individuals/companies. Please include three estimates.

Performance Ou	ITCOME MEASURES		
Provide the <u>outcomes</u> proposed & the <u>method of measurement</u> . You may list multiple outcomes.			
Outcome	Measurement		
Example 1: Decrease in number of "latch-key kids" Example 2: Decreased dependence on emergency care facilities for non-emergency care of low/mod adults	Example 1: # of children who participate in aftersch program Example 2: Increase in number of low/mod income residents that seek care from health program.		
95% of clients will maintain stable and satisfactory housing	Number of clients in stable housing and satisfactory housing divided by total number of clients		
90% of clients will have an HIV viral load of <200 copies/ml at last viral load test during measurement year	Number of clients with viral load <200 copies/ml divided by number of clients with HIV diagnosis with at least one HIV viral load test in measurement year.		
	The vitational cost in measurement year.		

## **DESCRIPTION OF ORGANIZATION**

Please provide a description for the organization or agency that is undertaking the activity or project.

AIDS Response Seacoast (ARS) is a non-profit community-based HIV/AIDS Service organization dedicated to providing direct assistance, education and advocacy for persons living with and affected by HIV/AIDS. ARS provides services to clients at all stages of HIV infection that live in Rockingham and Strafford counties of New Hampshire as well as providing educational programs though out our catchment area. It is the mission of ARS to support and assist those infected and affected by HIV/AIDS in maintaining a high quality of life through direct assistance and advocacy and to prevent the spread of new infections by promoting safer sex practices and education for local and regional communities.

## **AUDIT AND EVALUATION**

Does your organization have an annual CPA audit or other financial statement? Yes

If yes, please submit most recent audit or financial statements as an attachment to this application.

Is your organization evaluated by outside agencies or programs? Yes

If yes, please note the agency/program and how often the evaluation occurs.

New Hampshire Department of Health & Human services, Bureau of Infectious Disease Control: Program and fiscal audit done annually.

Boston Public Health Commission, HIV/AIDS Service Division (administering agency for Ryan White CARE Act for Boston Eligible Metropolitan Area (EMA)-Program and fiscal audit annually.

	BOARD OF DIRECTORS
Name	Residence (city/town)
Raymond Ouellette	Dover, NH
Elvin Palacios	Dover, NH
Art Nicholson	Portsmouth, NH
David Steady	Portsmouth, NH
Kelsey Elliott	Somersworth, NH
Tyra Bauguess	Somersworth, NH
Monica Dorley	Portsmouth, NH
Jordan McKenny	Dover, NH
Andrew Houldsworth	Somersworth, NH

## **BUDGET: ACTIVITY or PROJECT-PLEASE SEE ATTACHED**

Use box 1 or 2 below to provide a budget for the proposed activity or project. Include all proposed expenses. Note: Documentation must be kept that clearly tracks the use of the CDBG funds for the requested activities.

	Α	В	A + B
	Dover CDBG Funds Requested	Other Funding*	Total Proposed Budget
Office Supplies	and the facility of the same o		
Utilities		11.000	
Repairs/Maintenance			
Travel			
Salaries (List relevant positions)			
			110 100 110 11

# AIDS Response Seacoast Projected Program Budget - Client Services Department For Fiscal Year Ending June 30, 2025

LINE ITEM DESCRIPTION:	VER FUNDS QUESTED	 OTHER FUNDING	 TOTAL
Client Services Dept. Staff Salaries Program Manager Medical Case Manager 1 Medical Case Manager 2 Financial Administrator	\$ 7,100.00	\$ 175,900.00	\$ 183,000.00
Payroll Taxes & Fringe Benefits	\$ 1,990.00	\$ 49,010.00	\$ 51,000.00
Clinical Supervision & Consultants	\$ _	\$ 4,600.00	\$ 4,600.00
Consultant - Quality Improvement	\$ -	\$ 2,100.00	\$ 2,100.00
Consultant - Tech Support	\$ -	\$ 2,000.00	\$ 2,000.00
Direct Financial Assistance to Clients			
Housing and Utilities Assistance	\$ -	\$ 20,200.00	\$ 20,200.00
Food & Nutrition	\$ .=	\$ 14,100.00	\$ 14,100.00
Client Transportation	\$ -	\$ 2,200.00	\$ 2,200.00
Linguistic Services	\$ -	\$ 100.00	\$ 100.00
Other Direct Client Support	\$ -	\$ 1,000.00	\$ 1,000.00
Supplies - Office and PC	\$ -	\$ 4,400.00	\$ 4,400.00
Copying & Printing	\$ -	\$ 1,600.00	\$ 1,600.00
Postage	\$ _	\$ 700.00	\$ 700.00
Audit & Professional Fees	\$ -	\$ 6,700.00	\$ 6,700.00
Insurance	\$ -	\$ 4,400.00	\$ 4,400.00
Telephone & Internet	\$ -	\$ 5,000.00	\$ 5,000.00
Equipment Maintenance & Repairs	\$ -	\$ -	\$ -
Training and Conferences	\$ -	\$ 200.00	\$ 200.00
Case Managers Travel - Home Visits	\$ -	\$ 600.00	\$ 600.00
Rent	\$ -	\$ 19,900.00	\$ 19,900.00
Direct Department Overhead	\$ 910.00	\$ 25,290.00	\$ 26,200.00
Total	\$ 10,000.00	\$ 340,000.00	\$ 350,000.00

## Additional Housing Support -

In addition to the support shown above, AIDS Response Seacoast coordinates through a program titled "Housing Opportunities for People With AIDS" (HOPWA) for approximately \$67,300 annually in direct housing and utilities assistance for our clients. These funds are administered directly and are not part of our financial statements. (See Note 7 of Audited Financials)

	11 . 1 - 1 - 1 - 1			
Other:		1111		
			1	
TOTAL PROP	OSED BUDGET:			

	Α	В	A + B	
	Dover CDBG Funds Requested	Other Funding*	Total Proposed Budget	
<b>Hard Costs</b> Note: Federal wage rates may reflect Davis Bacon wage rates estimates.	apply for some projects. App	olicants are encouraged to o	btain estimates that	
Construction				
Other (list)				
	100			
Total Hard Costs				
Soft Costs				
Acquisition				
Appraisals				
Design/Engineering				
Other(list):				
	1 7 7 1 1 1 1 1 1 1 1 1 1 1 1 1 1 1 1 1			
Total Soft Costs				
TOTAL PROPOSED BUDGET:				

<sup>\*</sup> Use the following table (*Activity or Project Funding Sources*) to identify other funding sources that will be used for this specific activity or project.

## ACTIVITY OR PROJECT FUNDING SOURCES -PLEASE SEE ATTACHED

**Other Funding Sources** - please indicate the source and amount of other funding committed, pending or proposed that will be used *for this activity or project*.. *Do not include Dover CDBG amount requested*.

Funding Source (Name(s) of funding source(s))			Total Amount (\$)	Explanation
	Committed:			
Federal:	Pending:			
	Proposed:			
	Committed:			
State:	Pending:		7.200	
	Proposed:			
Local:	Committed:			

# AIDS RESPONSE SEACOAST PROJECTED OTHER FUNDING SOURCES - CLIENT SERVICES DEPARTMENT PROGRAM FOR FISCAL YEAR ENDING JUNE 30, 2025 All Pending

FEDERAL GRANTS  Boston Public Health Ryan White Funding  UW EFSP - Rockingham  UW EFSP - Strafford  HOPWA - Housing Opportunities for People With AIDS  Portsmouth Community Development Block Grant  Dover Community Development Block Grant (Not included)	\$ 136,000 \$ 2,000 \$ 2,000 \$ 11,000 \$ 10,000 \$ -	_
		\$ 161,000
STATE GRANTS & MUNICIPALITIES		
NH DHHS Client Services Portsmouth Social Services Local Municipalities	\$ 133,500 \$ 5,000 \$ 15,000	
		\$ 155,500
FOUNDATIONS: Broadway Cares Bretton Woods Tele Co. PhRMA & Gilead	\$ 7,500 \$ 1,000 \$ 5,000	<u>.</u>
		\$ 13,500
DONATIONS -Restricted In Kind Donations - Food In Kind Donations - Other Client Support	\$ 9,000 \$ 3,000	
TOTALS		\$ 340,000

NOTE:

Does not include funds that would be requested from Dover CDBG

	Pending:			
	Proposed:			
	Committed:			
Private:	Pending:			
	Proposed:			
	Committed:			
Portsmouth CDBG:	Pending:			
	Proposed:			
	Committed:			
Rochester CDBG:	Pending:			
	Proposed:			
	Committed:			
Other:	Pending:		1 1 1 1 1 1 1 1 1 1 1 1 1 1 1 1 1 1 1 1	
	Proposed:			
	Committed:			
Total:	Pending:			
	Proposed:	1 11		

**Organizational Commitment**: For *public facility projects* (building addition, new roof, replacement windows, etc.) – indicate the amount of funds that the organization will be contributing to the project.

Funding Source (Name of Parent Organization)	Committed, Pendin Amount		Explanation
	Committed: Pending: Proposed:		
Total:			

## **BUDGET: ORGANIZATION - PLEASE SEE ATTACHED**

Please provide a breakdown of your <u>organization's</u> overall annual budget. Please indicate the dates of your budget period, i.e. July 1 to June 30 or January 1 to December 31.

Budget Period: from to	Current Year	Next Year (projected)
REVENUES		
Federal Funds		10 1 1 1 1 1
State Funds		** ** ** ** ** ** ** ** ** ** ** ** **
Foundations/Private Contributions		**************************************
United Way		11.2541

## AIDS RESPONSE SEACOAST ANNUAL BUDGETS PERIOD JULY 1 TO JUNE 30

Revenue Sources		RENT YEAR ENDING ne 30, 2024	PROJECTED ENDING June 30, 2025	
Federal Grants	\$	166,992	\$	171,000
State Grants & Municipalities	\$	148,357	\$	153,500
Foundations	\$	11,500 #	\$	13,500
Special Events	\$	31,000	\$	27,000
Charitable Donations	\$	27,100	\$	25,000
Interest Income	\$	51	\$	-
Total	\$	385,000	\$	390,000
Expenses	TOT	AL BUDGET	TOTA	AL BUDGET
Salaries	\$	224,850 #	\$	228,000
Payroll Taxes & Employee Benefits	\$	59,250	\$	62,400
Contracted Services	JΨ	00,200	1 1	
Clinical Supervision and Consultants	\$	4,100	\$	4,600
Consultants - Tech Support	\$	2,000	\$	2,000
Consultants - Quality Improvement	\$	2,100	\$	2,100
Direct Client Financial Assistance	JΦ	2,100 p	-   "	2,100
Housing and Utilities Assistance	] <b>c</b>	20,200	<b>-</b>  \$	20,200
Food and Nutritional Suppliments	\$	15,100	\$	14,100
Client Transportation	\$	2,200	\$	2,200
	\$	100	\$	100
Linguistic Services Other Direct Client Support	\$		\$	1,000
		1,000	\$	4,500
Supplies - Office	\$	4,500	\$	
Copying and Printing	\$	1,800	\$	1,800
Telephone and Internet	\$	5,500 400	\$	5,500 400
Training and Conferences Travel for Client Home Visits		700	\$	700
	\$		\$	
Insurance	<b>\$</b>	4,900	$\mathbb{H}^{\mathfrak{p}}$	4,900
Equipment Expense	7 🛧	발표함(원리 ) 1.12 - 2015 	$\mathbb{H}_{\star}$	
Equipment Rentals	\$		\$	_
Equipment Purchase and Repairs - Office	\$	800 (	\$	4 000
Postage	\$	1,000	\$	1,000
Rent	\$	22,000	\$	22,000
Advertising	\$	100	\$	100
Dues and Subscriptions	\$	500	\$	500
Professional Fees / Audit / Consultants	\$	7,500	\$	7,500
Bank Charges	\$	100	\$	100
Miscellaneous	\$	1,000	\$	1,000
Fundraising Event Costs	\$	3,300	\$	3,300
Other Agency Overhead	\$	-	\$	_
Total	\$	385,000	\$	390,000

Fundraising or other income	
Other (describe)	
Community Dev. Block Grant (include anticipated request)	
TOTAL REVENUE	
EXPENSES	
Salaries	
Fringe Benefits	
Supplies (include printing/copying)	
Travel	
Training	
Communications	* ***
Audit	
Property Maintenance	
Service Contracts	
Construction Supplies/Materials	
Other (describe)	
TOTAL EXPENSES	
NET (Income - Expenses)	

## ORGANIZATION: SCHEDULE OF EXPENDITURES OF FEDERAL AWARDS-PLEASE SEE ATTACHED

	Federal Grantor/Pass- Through Grantor/Program or Cluster Title	Federal CDFA Number	Pass-Through Entity's Identifying Number	Passed Through to Subrecipient	Total Federal Expenditures
U.S. Dept. of	[Agency Name]	11 111		\$	\$
Direct Program	[Program Name]				
Passed Through	[Entity Name]	-1-1-1-1	:	\$	\$
	[Program Name]		**********		
Total U.S. Dept. of	[Agency Name]			\$	\$
U.S. Dept. of	[Agency Name]			\$	\$
Direct Program	[Program Name]	1 17:1	11	1,11,11,11	
Passed Through	[Entity Name]		1	\$	\$
	[Program Name]				
Total U.S. Dept. of	[Agency Name]			\$	\$
U.S. Dept. of	[Agency Name]			\$	\$
Direct Program	[Program Name]	-::-:::::::::::::::::::::::::::::::::::	1		
Passed Through	[Entity Name]		***	\$	\$
	[Program Name]	1	E 1 1 - 1 - 1 - 1 - 1 - 1		-
Total U.S. Dept. of	[Agency Name]			\$	\$
Total Expenditure of				\$	\$
Federal Awards					
NH Dept. of	[Agency Name]			\$	\$

	Federal Grantor/Pass- Through Grantor/Program or Cluster Title	Federal CDFA Number	Pass-Through Entity's Identifying Number	Passed Through to Subrecipient	Total Federal Expenditures
U.S. Dept. of	HRSA				
Direct Program	Ryan White Part A	Unknown	Unknown		
Passed Through	Boston Public Health Commission	93.914	Unknown		\$15,508,205
	ARS			\$136,008	
Total U.S. Dept. of	HRSA			\$136,008	
U.S. Dept. of	FEMA	97.024	Unknown		Unknown
Direct Program	Emergency Food and Shelter				
Passed Through	United Way	Unknown	Unknown		Unknown
	ARS			\$2,584	
Total U.S. Dept. of	FEMA			\$2,584	Unknown
U.S. Dept. of	HUD				
Direct Program	Housing Opportunities for People Living With AIDS	14.241	Unknown	Unknown	\$450,000,000
Passed Through	Merrimack Valley Assistance Program	Unknown	Unknown		\$764,242
	ARS			10,800	
Total U.S. Dept. of	HUD			\$10,800	
U.S. Dept. of	HUD				
Direct Program	CDBG				523,706
Passed Through	Portsmouth  ARS			\$9,500	323,700
Total U.S. Dept. of	HUD/CDBG			\$9,500	Unknown
Total Expenditures of Federal Awards			11.11	\$158,892	
		Mark Street Control			
NH Dept. of	Health and Human Services	Unknown	Unknown	111 111 111	\$1,411,081
	Ryan White Part B to ARS			\$132,357	
Total NH Dept. of	Health and Human Services			\$132,357	
Local Assistance	Various			611.000	60
Local Assistance:	Various	-		\$11,000	\$0
Total Local Assistance:	Various			\$11,000	\$0
Total State and Local Awards				\$143,357	
TOTAL FEDERAL, STATE, & LOCAL ASSISTANCE				\$302,249	

LOCAL ASSISTANCE		·
TOTAL FEDERAL, STATE, &		\$ \$
Total State and Local Awards		\$ \$
		4
Total Local Assistance:	[Agency Name]	\$ \$
	[Program Name]	
Local Assistance:	[Agency Name]	\$ \$
Total NH Dept. of	[Agency Name]	\$ \$
	[Program Name}	
NH Dept. of	[Agency Name]	\$ \$
Total NH Dept. of	[Agency Name]	\$ \$
	[Program Name}	
NH Dept. of	[Agency Name]	\$ \$
Total NH Dept. of	[Agency Name]	\$ \$
	[Program Name}	

I CERTIFY THAT THE INFORMATION CONTAINED IN THIS APPLICATION IS TRUE AND CORRECT AND THAT IT CONTAINS NO FALSIFICATIONS, MISREPRESENTATIONS, INTENTIONAL OMISSIONS, OR CONCEALMENT OF MATERIAL FACTS.

SIGNATURE	November 8, 2023 DATE
Tamara Leibowitz	EXECUTIVE DIRECTOR
PRINTED NAME	TITLE

## FFATA Checklist (contracts \$30,000 and over)

The Federal Funding Accountability and Transparency Act (FFATA) require the Office of Management and Budget (OMB) to maintain a single, searchable website that contains information on all Federal spending awards. As part of this, the City of Dover's CDBG program requires all agencies that meet the following thresholds to report when the agencies:

- had a gross income, from all sources, over \$300,000 in the agency's previous tax year, and
- have been awarded \$30,000 and over.

Please check box, sign and date below and return form if your agency does not meet the above thresholds.

То	Be Filled Out By Dover CDBG Staff
Award title descriptive of the funding action	
CFDA program number for grant	14.218
Program source	CDBG
Amount of award	
	To Be Filled Out By Agency
Name of agency receiving award	
Address of the entity including:	
Place of performance including:	
Congressional district	
	1.
	2.
Total compensation and names of top five executives*	3.
CACCULIVES	4.
	5.
DUNS number	
Central Contractors Registration (CCR) number**	

## How do you get a DUNS number?

The unique identifier used in reporting to FFATA is the entity's Dun & Bradstreet (D&B) Data Universal Numbering System (DUNS) Number. For subgrantees, OMB has issued interim final guidance requiring such recipients to obtain a valid DUNS number. DUNS numbers may be requested via the web at: http://fedgov.dnb.com/webform

**What is a CCR and how do	o you	register?
----------------------------	-------	-----------

CCR stands for Central Contractor Registration, which is the primary registrant database for the U.S. Federal Government. CCR collects, validates, stores, and disseminates data in support of agency acquisition missions. The link to information needed to register and become familiar with CCR is provided below. Registration information: http://www.ccr.gov/startregistration.aspx

Signature of Authorized Person	November Date	8, 2023
Executive Director		
Title		

<sup>\*</sup>Must give total compensation and names of top five executives if:

<sup>(1)</sup> More than 80% of annual gross revenues are from the federal government, and those revenues are greater than \$25M annually, <u>and</u> (2) Compensation information is not already available through reporting to the SEC. \*\*Note: Because CCR registration expires annually, grantees are required to update their CCR information annually.

## AIDS Response Seacoast Dover CDBG FY 2025 Measurement Goals

Goal 1	90% of all clients will have had an <b>HIV Viral Load</b> <200 copies/ml at last HIV viral load test during the measurement period.		
Measurement Dates:	July 1, 2022 to June 30, 2023		
Your Agency Outcome:	96.77%	Statewide ASOs Outcome:	95.15%
Numerator:	Number of patients in the denominator with an HIV viral load <200 copies/mL at last HIV viral load test during the measurement period.		90
Denominator:	Number of patients, regardless of age, with a diagnosis of HIV with at least one HIV viral load test during the measurement period.		93
	1.		

Goal 2	Less than 2% of clients self-identified as <b>Homeless or Unstably Housed</b> during the measurement period.		
Measurement Dates:	July 1, 2022 to June 30, 2023		
Your Agency Outcome:	2.83%	Statewide ASOs Outcome:	3.74%
Numerator:	Number of clients who were homeless or unstable housed during the measurement period.		3
Denominator:	Number of persons receiving HIV services during the measurement period.		106



## COMPASSION | CARE | PREVENTION

November 8, 2023

RE: FY 2023 Audited Financial Report

ARS is awaiting our most current Financial Report for FY 2023, which is currently being completed by our auditing firm. The report should be available shortly, at which time, I will immediately forward it to the City of Dover. In the interim, we have enclosed our FY 2022 Financial Report.

Please contact me with any questions. Thank you for your patience.

Best,

Tamara Leibowitz
Executive Director



James A. Sojka, CPA\*

## Communication of No Material Weaknesses in a Separate Report

Sheryl A. Pratt, CPA\*\*

November 21, 2022

Michael J. Campo, CPA, MACCY

Karen M. Lascelle, CPA, CVA, CFE

To the Board of Directors and Management AIDS Response – Seacoast

Portsmouth, New Hampshire

\* Also licensed in Maine
\*\* Also licensed in Vermoni

In planning and performing our audit of the financial statements of AIDS Response - Seacoast as of and for the year ended June 30, 2022, in accordance with auditing standards generally accepted in the United States of America, we considered AIDS Response - Seacoast's internal control over financial reporting (internal control) as a basis for designing audit procedures that are appropriate in the circumstances for the purpose of expressing our opinion on the financial statements, but not for the purpose of expressing an opinion on the effectiveness of the Organization's internal control. Accordingly, we do not express an opinion on the effectiveness of the Organization's internal control.

A deficiency in internal control exists when the design or operation of a control does not allow management or employees, in the normal course of performing their assigned functions, to prevent, or detect and correct, misstatements on a timely basis. A material weakness is a deficiency, or a combination of deficiencies, in internal control, such that there is a reasonable possibility that a material misstatement of the Organization's financial statements will not be prevented, or detected and corrected, on a timely basis.

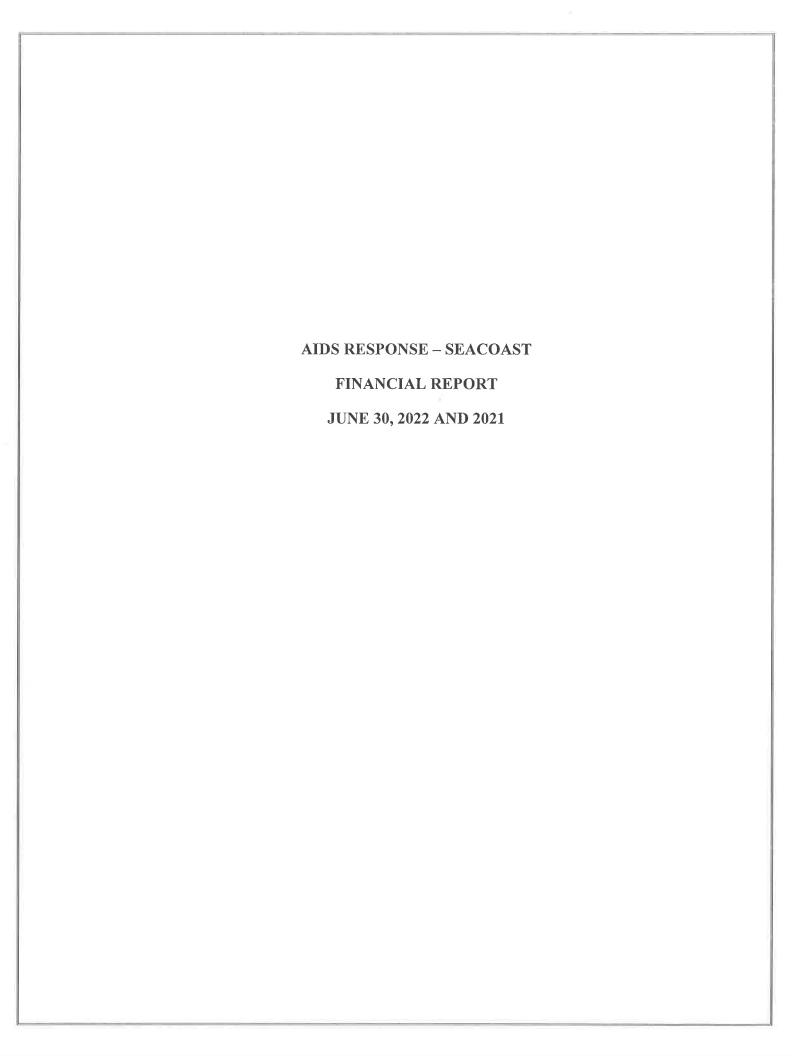
Our consideration of internal control was for the limited purpose described in the first paragraph and was not designed to identify all deficiencies in internal control that might be material weaknesses. Given these limitations, during our audit we did not identify any deficiencies in internal control that we consider to be material weaknesses. However, material weaknesses may exist that have not been identified.

This communication is intended solely for the information and use of management, The Board of Directors, and others within the Organization, and is not intended to be, and should not be, used by anyone other than these specified parties.

PLODZIK & SANDERSON Professional Association

Pladziki & Sanderson

PLODZIK & SANDERSON, P.A. Certified Public Accountants



# AIDS RESPONSE – SEACOAST FINANCIAL REPORT JUNE 30, 2022 AND 2021

## TABLE OF CONTENTS

	PAGES
INDEPENDENT AUDITORS' REPORT	1 - 2
FINANCIAL STATEMENTS	
Statements of Financial Position	3 4 - 5 6 - 7
NOTES TO FINANCIAL STATEMENTS	9 - 13



## PLODZIK & SANDERSON

Professional Association/Accountants & Auditors
193 North Main Street • Concord • New Hampshire • 03301-5063 • 603-225-6996 • FAX 603-224-1380

#### INDEPENDENT AUDITORS' REPORT

To the Board of Directors AIDS Response – Seacoast Portsmouth, New Hampshire

## **Opinion**

We have audited the accompanying financial statements of AIDS Response – Seacoast (a nonprofit organization), which comprise the statements of financial position as of June 30, 2022 and 2021, and the related statements of activities, functional expenses, and cash flows for the years then ended, and the related notes to the financial statements.

In our opinion, the financial statements referred to above present fairly, in all material respects, the financial position of AIDS Response – Seacoast as of June 30, 2022 and 2021, and the changes in its net assets and its cash flows for the years then ended in accordance with accounting policies generally accepted in the United States of America.

## Basis for Opinion

We conducted our audits in accordance with auditing standards generally accepted in the United States of America. Our responsibilities under those standards are further described in the Auditors' Responsibilities for the Audit of the Financial Statements section of our report. We are required to be independent of AIDS Response – Seacoast and to meet our ethical responsibilities in accordance with the relevant ethical requirements relating to our audits. We believe that the audit evidence we have obtained is sufficient and appropriate to provide a basis for our audit opinion.

## Responsibilities of Management for the Financial Statements

Management is responsible for the preparation and fair presentation of these financial statements in accordance with accounting principles generally accepted in the United States of America, and for the design, implementation, and maintenance of internal control relevant to the preparation and fair presentation of financial statements that are free from material misstatement, whether due to fraud or error.

In preparing the financial statements, management is required to evaluate whether there are conditions or events, considered in the aggregate, that raise substantial doubt about AIDS Response – Seacoast's ability to continue as a going concern within one year after the date that the financial statements are available to be issued.

## Auditors' Responsibilities for the Audit of the Financial Statements

Our objectives are to obtain reasonable assurance about whether the financial statements as a whole are free from material misstatement, whether due to fraud or error, and to issue an auditors' report that includes our opinion. Reasonable assurance is a high level of assurance but is not absolute assurance and therefore is not a guarantee that an audit conducted in accordance with generally accepted auditing standards will always detect a material misstatement when it exists. The risk of not detecting a material misstatement resulting from fraud is higher than for one resulting from error, as fraud may involve collusion, forgery, intentional omissions, misrepresentations, or the override of internal control. Misstatements are considered material if there is a substantial likelihood that, individually or in the aggregate, they would influence the judgment made by a reasonable user based on the financial statements.

## AIDS Response – Seacoast Independent Auditor's Report


In performing an audit in accordance with generally accepted auditing standards, we:

- Exercise professional judgment and maintain professional skepticism throughout the audit.
- Identify and assess the risks of material misstatement of the financial statements, whether due to fraud or error, and design and perform audit procedures responsive to those risks. Such procedures include examining, on a test basis, evidence regarding the amounts and disclosures in the financial statements.
- Obtain an understanding of internal control relevant to the audit in order to design audit procedures that are appropriate in the circumstances, but not for the purpose of expressing an opinion on the effectiveness of AIDS Response Seacoast's internal control. Accordingly, no such opinion is expressed.
- Evaluate the appropriateness of accounting policies used and the reasonableness of significant accounting estimates made by management, as well as evaluate the overall presentation of the financial statements.
- Conclude whether, in our judgment, there are conditions or events, considered in the aggregate, that raise substantial doubt about AIDS Response Seacoast's ability to continue as a going concern for a reasonable period of time.

Pladzik & Sanderson Professional association

We are required to communicate with those charged with governance regarding, among other matters, the planned scope and timing of the audit, significant audit findings, and certain internal control related matters that we identified during the audit.

November 16, 2022



### AIDS RESPONSE - SEACOAST STATEMENTS OF FINANCIAL POSITION JUNE 30, 2022 AND 2021

### **ASSETS**

		<u> </u>	2022		2021
CURRENT ASSETS		Ф	110 510	43	
Cash and cash equivalents		\$	110.719	\$	74.311
Accounts receivable Other receivables			39.333		78.857
Prepaid expenses			6,366 1,892		1.877
Inventory - food pantry			3,000		3,000
Total current assets		-	161.310	-	158.045
Total current assets			101.310	_	138.043
PROPERTY AND EQUIPMENT					
Office equipment and computers			11.417		11,417
Furniture and fixtures			12,215		12,215
			23.632		23,632
Less accumulated depreciation			23,632		23.632
•		~==	2	-	198
TOTAL ASSETS		\$_	161,310	\$	158.045
	LIABILITIES AND NET ASSETS				
CURRENT LIABILITIES					
CURRENT LIABILITIES		Ф	11 474	ф	10.464
Accrued expenses			11,474	<u> </u>	10,464
NET ASSETS					
Without donor restrictions					
Undesignated			149,836		147.581
TOTAL LIABILITIES AND NET ASSETS		\$	161,310	\$	158.045
		=	101,010	=	100,010

### AIDS RESPONSE - SEACOAST STATEMENT OF ACTIVITIES AND CHANGES IN NET ASSETS FOR THE YEAR ENDED JUNE 30, 2022

	D	ITHOUT ONOR RICTIONS	DO	TH NOR CTIONS_		2022 ГОТАL
OPERATING REVENUE						
Grant revenue	\$	313.579	\$		\$	313.579
Event revenue		26,631		-		26.631
Municipal revenue		15,108			,	15.108
		355.318				355,318
SUPPORT						
Cash donations		16.532		529		16.532
Donated materials and services		8,451		≅()		8.451
		24,983				24.983
TOTAL REVENUE AND SUPPORT		380,301		(A)		380.301
OPERATING EXPENSES Program services:						
Client services		348,204				348,204
Fundraising		11,344		-		11.344
Management and general		18,516		:#V		18.516
TOTAL OPERATING EXPENSES		378,064		(S)		378,064
DECREASE IN NET ASSETS						
FROM OPERATING ACTIVITIES	8=	2,237	<u> 2</u>		2	2,237
NONOPERATING ACTIVITIES						
Interest income		18		[2]		18
DECREASE IN NET ASSETS		2,255	=	-		2,255
NET ASSETS - BEGINNING		147,581		12		147,581
NET ASSETS - ENDING	\$	149,836	\$		\$	149,836

### AIDS RESPONSE - SEACOAST STATEMENT OF ACTIVITIES AND CHANGES IN NET ASSETS FOR THE YEAR ENDED JUNE 30, 2021

	1	ITHOUT DONOR TRICTIONS	WIT DON RESTRIC	OR	,	2021 I'OTAL
OPERATING REVENUE						
Grant revenue	\$	308.746	\$	::	\$	308.746
Event revenue		27.786		×		27.786
Municipal revenue		13.058		- H	_	13.058
		349,590				349.590
SUPPORT						
Cash donations		15.758		9		15,758
Donated materials and services		7,703		2		7.703
		23.461				23.461
TOTAL REVENUE AND SUPPORT	*	373,051	-		-	373.051
OPERATING EXPENSES						
Program services:						
Client services		353,313				353.313
Fundraising		11,145		9		11.145
Management and general		25,228		9		25,228
TOTAL OPERATING EXPENSES		389,686				389,686
INCREASE IN NET ASSETS						
FROM OPERATING ACTIVITIES	-	(16,635)	-	<u>*</u>	_	(16,635)
NONOPERATING ACTIVITIES						
Interest income		20				20
INCREASE IN NET ASSETS		(16,615)				(16,615)
NET ASSETS - BEGINNING		164,196				164.196
NET ASSETS - ENDING	\$	147,581	\$		\$	147,581

### AIDS RESPONSE - SEACOAST STATEMENT OF FUNCTIONAL EXPENSES FOR THE YEAR ENDED JUNE 30, 2022

	Program Services	Suppor	t Services	
	Client Services	Fundraising	Management and General	Total
Salaries	\$ 219,950	\$ 3.570	\$ 3.570	\$ 227.090
Payroll tax expense	17,653	286	286	18.225
Fringe benefits	22,966	=	11.215	34.181
Contracted services				
Contracted educational services	3,600	嗣	\ <b>\</b>	3,600
Contracted technical support	1,000	5	:5	1.000
Contracted quality improvement	5,575		(E)	5.575
Direct financial assistance				
Shelter assistance	20,829	4		20,829
Food	11,503	163	300	11,503
Client transportation expense	1,874	14.	·	1.874
Other client support	995	1/21		995
Supplies	2,784	23	120	2,927
Copying and printing	2,000	82	82	2,164
Telephone and internet	4,592	255	255	5,102
Training and conferences	8	-	-	÷.
Travel	136	8=	323	136
General insurance	3,940	218	218	4,376
Equipment purchase and repairs	903	4	20	903
Postage	1,897	16	16	1,929
Rent	18,500	1.021	1,021	20,542
Dues and subscriptions	×	(2)	438	438
Professional fees	7,507	307	1,083	8,897
Bank charges	5	255	115	115
Miscellaneous	*	(4)	97	97
Fundraising event costs	2	5.566	(5/)	5,566
Totals	\$ 348,204	\$ 11,344	\$ 18,516	\$ 378,064

### AIDS RESPONSE - SEACOAST STATEMENT OF FUNCTIONAL EXPENSES FOR THE YEAR ENDED JUNE 30, 2021

	Program Services	Support	Services	
			Management	
	Client		and	
	Services	Fundraising	General	Total
Salaries	\$ 226.046	\$ 3.693	\$ 3.693	\$ 233,432
Payroll tax expense	18,550	297	297	19.144
Fringe benefits	26,438	22	17.343	43.781
Contracted services				
Contracted educational services	3.600	±	=	3.600
Contracted technical support	580	94	#	580
Direct financial assistance				
Shelter assistance	24,909	=	=	24,909
Food	11,340	×	<del>**</del> 3	11,340
Client transportation expense	1,121	9	<u> 1</u> 2	1,121
Other client support	1,000	5		1,000
Supplies	1,382	20	568	1,970
Copying and printing	1,956	94	101	2,151
Telephone and internet	4,644	251	246	5,141
Training and conferences	-	=	#i	3.55
Travel	123	×	Æ	123
General insurance	3,841	213	213	4,267
Equipment purchase and repairs	829	=	₽.	829
Postage	1,078	21	21	1,120
Rent	18,810	1,058	1,058	20,926
Dues and subscriptions		¥	518	518
Professional fees	7,066	287	1.001	8,354
Bank charges			95	95
Miscellaneous		*	74	74
Fundraising event costs		5,211		5,211
<u>Totals</u>	\$ 353,313	\$ 11,145	\$ 25,228	\$ 389,686

### AIDS RESPONSE - SEACOAST STATEMENTS OF CASH FLOWS FOR THE YEARS ENDED JUNE 30, 2022 AND 2021

		2022	:	2021
CASH FLOWS FROM OPERATING ACTIVITIES Change in net assets Adjustments to reconcile change in net assets to	\$	2.255	\$	(16,615)
net cash provided by (used in) operating activities:  Changes in assets and liabilities:				
(Increase) decrease in accounts receivable		39,524		(5,952)
(Increase) in other receivables		(6,366)		290
(Increase) decrease in prepaid expenses		(15)		987
Increase in accrued expenses	-	1.010		192
Net cash provided by (used in) operating activities		36.408		(21,388)
Cash and cash equivalents:				
Beginning		74.311		95,699
Ending	\$	110,719	\$	74,311

Summary of Significant Accounting Policies
Organization
Activities and Program Services
Basis of Accounting
Financial Statement Presentation
Income Taxes
Use of Estimates
Cash and Cash Equivalents
Property and Equipment
Revenue Recognition and Restricted Grant Revenues
Donated Services
Functional Allocation of Expenses
Advertising Costs
Accounting for Income Taxes
DETAILED NOTES ON ALL FUNDS  Liquidity and Availability of Financial Assets
Inventory – Food Pantry
Accrued Expenses
Line of Credit
Operating Leases
Operating Leases
Additional Housing Support

### NOTE 1 - SUMMARY OF SIGNIFICANT ACCOUNTING POLICIES

### 1-A Organization

AIDS Response - Seacoast (the Organization) is a non-stock, nonprofit corporation and is exempt for federal income tax purposes under Section 501(c) (3) of the Internal Revenue Code. The Organization has also been classified as an entity that is not a private foundation within the meaning of Section 509(a) and qualifies for deductible contributions as provided in Section 17(b) (1) (A) (VI).

### 1-B Activities and Program Services

The Organization was formed to provide education, advocacy, referral, and other services to people whose lives are affected by the human immunodeficiency virus (HIV) at its various stages. Its service area encompasses the greater metropolitan area of Rockingham and Strafford Counties in New Hampshire and Southern York County in Maine. A description of the Organization's major classes of programs is as follows:

<u>Client Services</u> - To provide direct assistance and coordination of benefits by third parties to people both infected and/or affected by HIV/AIDS.

Education - To prevent new infections by offering educational programs and materials to the community.

### 1-C Basis of Accounting

The Organization prepares its financial statements in accordance with accounting principles generally accepted in the United States of America, which involves the application of accrual accounting; consequently, revenues and gains are recognized when earned, and expenses and losses are recognized when incurred.

### 1-D Financial Statement Presentation

The Organization reports information regarding its financial position and activities according to two classes of net assets that are based upon the existence or absence of restrictions on use that are placed by the donor.

Net assets consist of the following:

<u>Without donor restrictions</u> – net assets that are not restricted by donor-imposed stipulations and, therefore, are available to carry out the Organization's operations. Net assets without donor restrictions also include those net assets that are limited as to their use by action of the Board of Directors.

<u>With donor restrictions</u> – net assets resulting from contributions and other inflows of assets whose use by the Organization is limited by donor-imposed stipulations that either expire by passage of time or can be fulfilled and removed by actions of the Organization pursuant to those stipulations. When such stipulations end or are fulfilled, such net assets with donor restrictions are reclassified to net assets without donor restrictions and reported in the statement of activities as net assets released from restrictions.

### 1-E Income Taxes

The Organization is a non-profit corporation determined to be exempt from Federal income taxes under the Internal Revenue Code, Section 501(c)(3), and is not a private foundation within the meaning of Section 509(a).

### 1-F Use of Estimates

The preparation of financial statements in conformity with accounting principles generally accepted in the United States of America includes the use of estimates that affect the financial statements. Accordingly, actual results could differ from those estimates.

### 1-G Cash and Cash Equivalents

For purposes of reporting the statement of cash flows, the Organization considers all cash accounts and all highly liquid debt instruments purchased with a maturity of three months or less to be cash equivalents. As of June 30, 2022 and 2021, the Organization maintained cash equivalents of \$110,719 and \$74,311, respectively.

### 1-H Property and Equipment

Property and equipment are recorded at cost when purchased and fair market value when donated. Equipment purchased at a cost greater than \$1,500 are capitalized, and equipment purchased at a cost less than \$1,500 are expensed in the year of purchase. Depreciation is calculated using the straight-line method over the following estimated useful lives:

	Years
Office equipment and computers	3 - 7
Furniture and fixtures	3 - 5
Leasehold improvements	2 - 39
Vehicle	5

### 1-I Revenue Recognition and Restricted Grant Revenues

Contributions received are recorded as with or without donor restrictions, depending on the existence and/or nature of any donor restrictions.

Contributions that are restricted by the donor are reported as increases in net assets without donor restrictions if the restrictions expire (that is, when a stipulated time restriction ends, or purpose restriction is accomplished) in the reporting period in which the revenue is recognized. All other donor-restricted contributions are reported as increases in net assets with donor restrictions. When a restriction expires, net assets with donor restrictions are reclassified to net assets without donor restrictions and reported in the Statement of Activities as net assets released from restrictions. The Organization reports gifts of land, buildings, and equipment as support without donor restrictions unless explicit donor stipulations specify how the donated assets must be used. Gifts of long-lived assets with explicit restrictions that specify how the assets are to be used and gifts of cash or other assets that must be used to acquire long-lived assets are reported as support with donor restrictions. Absent explicit donor stipulations about how long those long-lived assets must be maintained, the Organization reports expirations of donor restrictions when the donated or acquired long-lived assets are placed in service.

The Organization considers restricted grant revenues whose restrictions have been met in the same reporting period to be unrestricted revenue. The Organization has numerous reimbursement grants. The revenue from these grants is recognized as the costs are incurred.

### 1-J Donated Services

Numerous volunteers have donated significant amounts of time to the Organization's program services and fundraising efforts. The fair value of these services has not been recognized as revenue in the financial statements because they did not meet the criteria for recognition.

### 1-K Functional Allocation of Expenses

The costs of providing the various programs and other activities have been summarized on a functional basis in the statements of activities. Accordingly, certain costs have been allocated among the programs and supporting services benefited. Expenses are also charged to each program based on direct expenses incurred or estimated usage.

### 1-L Advertising Costs

The Organization expenses all advertising costs as incurred in accordance with the American Institute of Certified Public Accountants Statement of Position 93-7, *Reporting on Advertising Costs*.

### 1-M Accounting for Income Taxes

The Organization considers the provisions of Financial Accounting Standards Board (FASB) Accounting Standards Codification Topic (ASC) 740-10 *Accounting for Uncertainty in Income Taxes*. The purpose of this topic is to clarify whether non-profit organizations may include tax benefits from uncertain tax positions in their financial statements. The Organization records a liability for uncertain tax positions when it is probable that a loss has been incurred and the amount can be reasonably estimated. The Organization recognizes interest accrued related to unrecognized tax benefits in interest expense and penalties in operating expenses.

The Organization is no longer subject to U.S. Federal and State informational return examinations by tax authorities for years before 2019. The Organization has evaluated its tax positions and concludes that there are no tax positions it has taken which if challenged would result in a material effect on the financial statements.

### NOTE 2 - LIQUIDITY AND AVAILABILITY OF FINANCIAL ASSETS

The Organization structures its financial assets, consisting of cash and equivalents to be available as its general expenditures, liabilities, and obligations come due within one year. The Organization receives cash flows mainly from grants and contributions. Financial assets available for general expenditure within one year of the statement of financial position date are comprised of the following at June 30, 2022:

Financial assets at year-end:		
Cash and equivalents	\$	110,719
Accounts receivable		39,333
Other receivables	5.0	6,366
Financial assets at year-end available to meet cash needs		
for expenditure within one year	\$	156,418

### NOTE 3 – INVENTORY — FOOD PANTRY

The Organization maintains a food pantry for the benefit of its clients. Inventory is recorded at cost for items purchased and fair value for items donated. Inventory as of June 30, 2022 and 2021, is valued at \$3,000 and \$3,000, respectively.

### **NOTE 4 – ACCRUED EXPENSES**

Accrued expenses are comprised as follows:

2022		2021
\$	3,520	\$ 2,592
	7,954	7,872
\$	11,474	\$ 10,464
	\$	 4

### NOTE 5 - LINE OF CREDIT

The Organization has a \$35,000 line of credit with Citizens Bank which matures December 30, 2022. Amounts borrowed under this agreement bear interest at 1.0% above the Wall Street Journal Prime Rate (4.75% at June 30, 2022). At June 30, 2022 and 2021, the Organization had no amounts outstanding on the line of credit. The line is secured by cash held in an account at the same financial institution. Funds in that account totaled \$85,294 and \$73,278 at June 30, 2022 and 2021, respectively.

### NOTE 6 – OPERATING LEASES

On August 23, 2018, the Organization entered into a lease agreement with the City of Portsmouth commencing October 1, 2018 and terminating September 30, 2023. The lease requires annual rent of \$20,421. Rent is due in monthly installments of \$1,702. Total rent expense in these financial statements under these leases amounts to \$20,542 and \$20,926 for the years ended June 30, 2022 and 2021, respectively. The lease may be terminated with 30 days prior written notice. Annual rent is renegotiated each September I and is calculated on a formula based on the lessor's operating costs of the building, and square footage utilized by the Organization.

The Organization leased a copier machine at \$146 per month for 60 months. The term of the lease was August 1, 2016 through July 31, 2021. During June 2022, the Organization entered into a new lease at \$140 per month for 60 months, through June 23, 2027. Total equipment rental expense in these financial statements amounts to \$1,540 and \$1,746 for the years ended June 30, 2022 and 2021, respectively, and is included under the expense caption "Copying and Printing."

The Organization leases a postage meter at \$10 per month for 24 months. The term of this lease is June 19, 2022 through June 19, 2024. Total postal meter rental expense in these financial statements amounts to \$314 and \$380 for the years ended June 30, 2022 and 2021, respectively, and is included under the expense caption "Postage."

Future minimum lease payments under these leases, assuming future calculations of the office space lease remain constant, and the office space will be utilized for the full term of the lease, are as follows:

For the year ending	
June 30.	
2023	\$ 22,795
2024	7.089
2025	1,675
2026	1.675
Thereafter	 1,675
<u>Total</u>	\$ 34,909

### NOTE 7 – ADDITIONAL HOUSING SUPPORT

AIDS Response - Seacoast coordinates for its clients with Merrimack Valley Assistance Program (MVAP) in Concord, New Hampshire, for direct housing support for their clients. Total support for the years ended June 30, 2022 and 2021 was \$67,374 and \$66,743, respectively. Funds are provided by the Department of Housing and Urban Development (HUD) through a program titled "Housing Opportunities for People with AIDS" (HOPWA). These funds are not reflected in the financial statements of the Organization.

### NOTE 8 – CURRENT VULNERABILITY DUE TO CONCENTRATIONS AND CONTINGENCIES

Concentration - AIDS Response — Seacoast receives a substantial amount of its support in the form of grant revenues from the State of New Hampshire and the Federal government under the Ryan White Care Act, Part A, and other programs. It is reasonably possible that in the near term these contracts could cease, which would cause a severe impact on the Organization and its ability to continue in its present capacity.

*Grant Contingency* - Amounts received or receivable from grantor agencies are subject to audit and adjustment by such grantor agencies, principally the federal government. Any disallowed claims, including amounts already collected, may constitute a liability of the applicable funds. The amount of expenses which may be disallowed by the grantor cannot be determined at this time, although the Organization expects such amounts, if any, to be immaterial.

### *NOTE 9 – COVID-19*

On March 11, 2020, the World Health Organization declared the outbreak of a coronavirus (COVID-19) a global pandemic. It is anticipated that the impact of the pandemic will continue for some time. As a result, economic uncertainties have arisen which could have a financial impact on the Organization. The full extent of the financial impact cannot be determined as of the date of the financial statements.

### *NOTE 10 – SUBSEQUENT EVENTS*

Subsequent events are events or transactions that occur after the statement of financial position date, but before financial statements are available to be issued. Recognized subsequent events are events or transactions that provide additional evidence about conditions that existed at the statement of financial position date, including the estimates inherent in the process of preparing the financial statements. Non-recognized subsequent events are events that provide evidence about conditions that did not exist at the statement of financial position date but arose after that date. Management has evaluated subsequent events through November 16, 2022, the date the June 30, 2022 financial statements were available to be issued, and noted no events occurred that require recognition or disclosure.

### **APPLICATION: DOVER CDBG FY25**

Applicant Information			
Organization Cooperative Alliance for Seacoast Transportation			
Name of Program or Project Alliance for Community Transpo	ortation		
Name of Executive Director Rad Nichols			
Mailing Address 42 Sumner Drive, Dover, NH 03820			
Physical Address Same			
Contact Person Jeff Donald	Phone 603-516-0796		
E-Mail Info@CommunityRides.org	Website CommunityRides.org		
Please Identify the Type of Organization Applying for Funds	(Note: More than one may apply)		
X 501(c)(3)	thorized under 570.201(o) Unit of		
Faith-based Organization Institution of	Higher Education		
Other (Explain):			
Tax ID # 02-0362579			
SAM UEI # RTMFG5LQG5A1	SAM Expiration Date December 1, 2023		
ACTIVITY or PROJECT INFORMATION			
ACTIVITY OR PRO	JECT INFORMATION		
Amount of Dover CDBG funds requested for activity/project	t: \$4,000		
Provide a <u>very brief</u> summary of the <u>activity</u> or <u>project</u> for which the funds are requested. Keep responses to one or two sentences (i.e. After School Care for K-4 <sup>th</sup> grade students. Repair of homeless shelter roof.) Operate TripLink, a regional transportation call center; operate Community Rides, a "suggested donation" service providing transportation to healthcare for seniors and individuals with disabilities; provide staffing for the Regional Coordination Council to provide greater access to, and improve the operation of, community transportation resources.			
PROJECT LOCATION			
Location(s) where services will be provided or physical improvements will be made. Services are provided throughout Strafford County, eastern Rockingham County, Wakefield, and Brookfield.			

Beneficiaries
DETECTIONS
<b>Beneficiary type:</b> (e.g. Homeless Individuals, Low-Income Households, etc.) Older adults and individuals with disabilities in need of transportation.
Beneficiaries:
For FY 2025 (7/1/2024 – 6/30/2025) please provide the estimated number of unduplicated Dover beneficiaries that will benefit from this CDBG funded activity or project, not necessarily your entire client population (Note: these numbers will be monitored during the funding year): ACT estimates that 5 -10 Dover residents will use Community Rides and that 85 residents will use the TripLink Common Application to apply for transportation services.
For FY 2023 (7/1/2022 – 6/30/2023) please provide the number of unduplicated Dover beneficiaries that benefited from this activity or program, not necessarily your entire client population: 74 Dover residents competed the TripLink Common Application in FY 2023. Four of those individuals also used Community Rides.
Were Dover CDBG funds used to fund this activity or project in FY 2024 (7/1/2023 – 6/30/2024): Yes  If so, how much? \$4,100
CLIENT POPULATION
Does your organization have criteria/protocols in place that are used to determine when clients will or will not receive

### NARRATIVE - PUBLIC SERVICE ACTIVITY OR PROGRAM ONLY

X Yes

assistance for this program or activity?:

If yes, are the criteria/protocols in writing?: X Yes

Please provide a detailed description for the proposed activity (not the organization). This section should describe the use of funds, why the funds are needed and how the funds will ultimately benefit Dover low-moderate income individuals. The Alliance for Community Transportation and COAST operate TripLink, a regional transportation call center. TripLink provides information and referral services to individuals looking for transportation services. ACT also operates Community Rides. Community Rides provides non-emergency medical transportation to seniors and individuals with disabilities if they do not qualify for another service such as COAST ADA Paratransit. Rides are provided by COAST, Rockingham Nutrition, and the Community Action Partnership of Strafford County. In FY23, Community Rides provided 22 rides to 4 Dover residents. In FY23, 74 residents used the TripLink Common Application to apply for services. In previous years, TripLink only collected race and ethnicity data from Dover residents who used Community Rides. In September 2023, TripLink began requesting this data from everyone who completed the Common Application. These numbers will be reported on the CDBG invoice in FY24 Q2.

ACT is the Regional Coordination Council for Community Transportation for Strafford County (RCC), eastern Rockingham County, Wakefield, and Brookfield. RCC's around the state consist of transportation providers, social service agencies, healthcare providers, and regional planning commissions. They work to improve and expand transportation options for older adults and individuals with disabilities. ACT helped to establish a volunteer driver program serving rural communities and launched TripLink, a coordinated call center. TripLink helps agencies operate more efficiently and professionally, by consolidating call-taking, scheduling, and dispatching services at one agency. TripLink manages these services for COAST, Ready Rides, Rockingham Nutrition & Meals on Wheels, Community Rides, and the Community Action Partnership of Strafford County's senior shuttle.

ACT and TripLink are supported by Federal Transit Administration (FTA) funding, transit agencies, and grant funding. While most of the funding for these programs are provided by the FTA, 20% local match is required to leverage the federal dollars.

ACT also requests financial support from philanthropic foundations, hospitals, and others. In November 2021 we began requesting \$3 per trip donations from riders and have begun soliciting donations from the general public. These additional funds will be used exclusively for Community Rides.

This program benefits Dover residents by ensuring seniors and individuals with disabilities have access to a robust transportation network that will allow to continue living in their community by providing reliable access to health care, grocery shopping, and other essential services. TripLink helps callers to find the services that they need, including COAST's ADA Paratransit, Community Rides, and Strafford CAP's senior shuttle. TripLink also provides advice on how to ride the bus, as it is often more cost-effective and can be ridden without clients having to call and request a ride. Community Rides provides rides to medical care for those who would otherwise often go without care.

The Common Application allows users to apply for multiple transportation services at the same time. For Dover residents, this means that they will be able to apply for ADA Paratransit, Community Rides, and the CAP senior shuttle at once.

### NARRATIVE - PUBLIC FACILITY ACTIVITY OR PROJECT ONLY

Please provide the following information for the proposed project (not the organization):

Describe the nature of the project:

Describe how the project will ultimately benefit Dover low/moderate income individuals or Dover presumed benefit populations :

Proposed project starting date:

Proposed project completion date:

Provide a total project cost broken down by major phases of the project (purchase property, clearing & grading, foundation, building construction, etc.):

Note: Written estimates, <u>based upon the information provided above</u>, are required and must be submitted with this application. Estimates must be prepared by qualified individuals/companies. Please include three estimates.

Performance Ou	JTCOME MEASURES	
Provide the <u>outcomes</u> proposed & the <u>method of measuren</u>	nent. You may list multiple outcomes.	
Outcome	Measurement	
Example 1: Decrease in number of "latch-key kids" Example 2: Decreased dependence on emergency care facilities for non-emergency care of low/mod adults	Example 1: # of children who participate in aftersch program Example 2: Increase in number of low/mod income residents that seek care from health program.	
Seniors and individuals with disabilities can remain living in their communities	Number of rides provided by Community Rides and Strafford CAP, and number of unduplicated clients	
Seniors and individuals with disabilities can remain living in their communities	Number of new clients who register for a transportation service	
Seniors and individuals with disabilities have access to health care	Number of rides provided to medical facilities and percentage of trip requests fulfilled	

DECEMBRICAL	0-0-0	
DESCRIPTION	OF URG	ANIZATION

Please provide a description for the <u>organization or agency</u> that is undertaking the activity or project. The Cooperative Alliance for Seacoast Transportation (COAST) is a regional public transit system serving the Seacoast since 1982. COAST is a nonprofit agency governed by a board of directors comprised of the communities served, planning commission, and local agencies. COAST serves as ACT's Lead Agency and fiscal sponsor.

The Alliance for Community Transportation (ACT) is the state-designated Regional Coordination Council for Community Transportation, serving southeastern NH. ACT's mission is to facilitate the implementation of coordinated community transportation and to encourage the development of improved and expanded regional community transportation services. ACT is comprised of transportation providers, regional planning commissions, healthcare providers, and social service agencies.

### **AUDIT AND EVALUATION**

Does your organization have an annual CPA audit or other financial statement? Yes

If yes, please submit most recent audit or financial statements as an attachment to this application.

Is your organization evaluated by outside agencies or programs? Yes

If yes, please note the agency/program and how often the evaluation occurs. Yes

BOARD OF DIRECTORS			
Name	Residence (city/town)		
Dennis Shanahan	Dover		
Michael Scala	Rochester		
Scott Bogle	Durham		
Margaret Joyce	Nottingham		
Dave Sandmann	Greenland		
Kendra Amaral	Somersworth		
Fred Butler	Concord		
Sonke Dornblut	Newmarket		
Benjamin Fletcher	Portsmouth		
Denis Hebert	Newington		
Colin Lentz	Rochester		
Michael Mates	Portsmouth		
Kristen Murphy	Dover		
Joanne Neumann	Portsmouth		
Nick Taylor	Raymond		
Thomas Wright	Berwick		

### **BUDGET: ACTIVITY or PROJECT**

Use box 1 or 2 below to provide a budget for the proposed activity or project. Include all proposed expenses. Note: Documentation must be kept that clearly tracks the use of the CDBG funds for the requested activities.

1. Public Services			
	Α	В	A + B
	Dover CDBG Funds Requested	Other Funding*	Total Proposed Budget
Office Supplies			
Utilities	\$4,000	\$13,272.42	\$17,272.42
Repairs/Maintenance			
Travel			
Salaries (List relevant positions)			
Other:			
TOTAL PROPOSED BUDGET:	\$4,000	\$13,272.42	\$17,272.42

2. <u>Public <b>Facilities</b></u>				
	A	В	A + B	
	Dover CDBG Funds Requested	Other Funding*	Total Proposed Budget	
<i>Hard Costs</i> Note: Federal wage rates may a reflect Davis Bacon wage rates estimates.	apply for some projects. App	olicants are encouraged to o	otain estimates that	
Construction				
Other (list)				
Total Hard Costs				
Soft Costs				
Acquisition				
Appraisals				
Design/Engineering				
Other(list):				
Total Soft Costs				
TOTAL PROPOSED BUDGET:				

<sup>\*</sup> Use the following table (*Activity or Project Funding Sources*) to identify other funding sources that will be used for this specific activity or project.

### **ACTIVITY OR PROJECT FUNDING SOURCES**

**Other Funding Sources** - please indicate the source and amount of other funding committed, pending or proposed that will be used *for this activity or project*.. Do not include Dover CDBG amount requested.

Funding Source (Name(s) of funding source(s))	Committed, Pending or Proposed Amount (\$):		Total Amount (\$)	Explanation
4 1	Committed:	\$13,272.42	\$13,272.42	FTA Section 5310
Federal:	Pending:			funds
	Proposed:			
	Committed:		·	
State:	Pending:			
	Proposed:			
	Committed:			
Local:	Pending:			
	Proposed:			
	Committed:			
Private:	Pending:			
	Proposed:			
	Committed:			
Portsmouth CDBG:	Pending:			
	Proposed:			
	Committed:			
Rochester CDBG:	Pending:			
	Proposed:			
	Committed:			
Other:	Pending:			
	Proposed:			
	Committed:			
Total:	Pending:			
	Proposed:			

**Organizational Commitment**: For *public facility projects* (building addition, new roof, replacement windows, etc.) – indicate the amount of funds that the organization will be contributing to the project.

Funding Source (Name of Parent Organization)	Committed, Pendir Amount	Explanation
	Committed:	
	Pending:	
	Proposed:	
Total:		

### **BUDGET: ORGANIZATION**

Please provide a breakdown of your <u>organization's</u> overall annual budget. Please indicate the dates of your budget period, i.e. July 1 to June 30 or January 1 to December 31.

Budget Period: from July 1 to June 30	Current Year	Next Year (projected)
REVENUES		
Federal Funds	\$482,386.10	\$492,988.06
State Funds		
Foundations/Private Contributions	\$12,000.00	\$12,000.00
Partner Match	\$49,150.00	\$49,150.00
Fundraising or other income	\$29,933.35	\$26,709.40
Rochester CDBG	\$1,000	\$6,000
Community Dev. Block Grant (include anticipated request)	\$4,100	\$4,000
TOTAL REVENUE	\$578,569.45	\$590,847.46
EXPENSES		
Salaries	\$217,373.35	\$223,894.56
Fringe Benefits	\$86,321.14	\$90,637.20
Supplies (include printing/copying)	\$3,000.00	\$3,000.00
Travel		
Training		
Communications	\$3,731.02	\$3,842.95
Audit		
Property Maintenance		
Service Contracts	\$44,293.93	\$45,622.75
Purchased Transportation	\$221,750.00	\$221,750.00
Planning & Marketing	\$2,100.00	\$2,100.00
Total Expenses	\$578,569.45	\$590,847.45
NET (Income - Expenses)		

	Federal Grantor/Pass- Through Grantor/Program or Cluster Title	Federal CDFA Number	Pass-Through Entity's Identifying Number	Passed Through to Subrecipient	Total Federal Expenditures
U.S. Dept. of	Transportation (FTA)			\$	\$
Direct Program	FTA 5310				
Passed Through	NHDOT	20.513		\$492,988.06	\$492,988.06
	[Program Name]				
Total U.S. Dept. of	Transportation			\$	\$
U.S. Dept. of	Housing and Urban Development (HUD)			\$	\$
Direct Program	CDBG				
Passed Through	City of Rochester	14.218		\$6,000	\$6,000
	[Program Name]				
Total U.S. Dept. of	Housing and Urban Development (HUD)			\$	\$
U.S. Dept. of	[Agency Name]			\$	\$
Direct Program	[Program Name]				
Passed Through	[Entity Name]			\$	\$
	[Program Name]				
Total U.S. Dept. of	[Agency Name]			\$	\$
Total Expenditure of Federal Awards				\$498,988.06	\$498,988.06
Local Assistance:	Strafford County NonCounty Special			\$8,000	\$8,000
Local Assistance:	Rockingham County			\$3,000	\$3,000
LUCAL ASSISTANCE:	NonCounty Special			\$3,000	\$3,000
Total Local Assistance:	[Agency Name]			\$11,000	\$11,000
Total State and Local Awards				\$11,000	\$11,000
TOTAL FEDERAL, STATE, & LOCAL ASSISTANCE				\$509,988.06	\$509,988.06

I CERTIFY THAT THE INFORMATION CONTAINED IN THIS APPLICATION IS TRUE AND CORRECT AND THAT IT CONTAINS NO FALSIFICATIONS, MISREPRESENTATIONS, INTENTIONAL OMISSIONS, OR CONCEALMENT OF MATERIAL FACTS.

SIGNATURE

PRINTED NAME

DATE

TITLE

### FFATA Checklist (contracts \$30,000 and over)

The Federal Funding Accountability and Transparency Act (FFATA) require the Office of Management and Budget (OMB) to maintain a single, searchable website that contains information on all Federal spending awards. As part of this, the City of Dover's CDBG program requires all agencies that meet the following thresholds to report when the agencies:

- had a gross income, from all sources, over \$300,000 in the agency's previous tax year, and
- have been awarded \$30,000 and over.

Title

Please check box, sign and date below and	return form if your agency	does not meet the above thresholds.

Award title descriptive of the funding action  CFDA program number for grant  Program source  Amount of award  Name of agency receiving award  Address of the entity including:  Place of performance including:  Congressional district  Total compensation and names of top five executives*  DUNS number  Central Contractors Registration (CCR)	14.218 CDBG  To Be Filled Out By Agency  1. 2. 3.
Program source Amount of award  Name of agency receiving award Address of the entity including: Place of performance including: Congressional district  Total compensation and names of top five executives*	To Be Filled Out By Agency  1. 2. 3.
Amount of award  Name of agency receiving award  Address of the entity including:  Place of performance including:  Congressional district  Total compensation and names of top five executives*	To Be Filled Out By Agency  1. 2. 3.
Name of agency receiving award  Address of the entity including:  Place of performance including:  Congressional district  Total compensation and names of top five executives*	1. 2. 3.
Address of the entity including:  Place of performance including:  Congressional district  Total compensation and names of top five executives*	1. 2. 3.
Address of the entity including:  Place of performance including:  Congressional district  Total compensation and names of top five executives*	2.       3.
Place of performance including:  Congressional district  Total compensation and names of top five executives*	2.       3.
Congressional district  Total compensation and names of top five executives*  DUNS number	2.       3.
Total compensation and names of top five executives*	2.       3.
DUNS number	2.       3.
DUNS number	3.
DUNS number	
DUNS number	
	4.
	5.
Cantral Contractors Registration (CCD)	
number**	
inually, <u>and</u> (2) Compensation information is no gistration expires annually, grantees are required ow do you get a DUNS number? The unique identifier used in reporting to FFA stem (DUNS) Number. For subgrantees, OM walid DUNS number. <u>DUNS numbers may be</u> What is a CCR and how do you register? CR stands for Central Contractor Registration.	rom the federal government, and those revenues are greater than \$25M at already available through reporting to the SEC. **Note: Because CCR
he link to information needed to register and legistration information: http://www.ccr.gov/s	become familiar with CCR is provided below.
Signature of Authorized Person	Date

## COOPERATIVE ALLIANCE FOR SEACOAST TRANSPORTATION

## FINANCIAL STATEMENTS AND SUPPLEMENTAL DATA

FOR THE YEARS ENDED SEPTEMBER 30, 2022 AND 2021

# COOPERATIVE ALLIANCE FOR SEACOAST TRANSPORTATION FINANCIAL STATEMENTS AND SUPPLEMENTAL DATA FOR THE YEARS ENDED SEPTEMBER 30, 2022 AND 2021

### **CONTENTS**

	<u>Page</u>
INDEPENDENT AUDITOR'S REPORT	1 - 3
FINANCIAL STATEMENTS	
Statements of Financial Position	4
Statements of Activities	5
Statement of Functional Expenses, 2022	6
Statement of Functional Expenses, 2021	7
Statements of Cash Flows	8
Notes to Financial Statements	9 - 16
SUPPLEMENTAL DATA	
Grant Expenditures - Operating Grants	17
Grant Expenditures - Other Grants	18
Grant Expenditures - Capital Grants	19

## F.G. BRIGGS, JR., CPA PROFESSIONAL ASSOCIATION

Ninety Eight Salmon Street Manchester, New Hampshire 03104

FREDERICK G. BRIGGS, JR., CPA
ABBY T. DAWSON, CPA
HILARY A. PAUL. CPA

TELEPHONE: 603-668-1340 FAX 603-668-6751 WWW.FGBRIGGSJRCPA.COM MEMBERS OF THE
AMERICAN INSTITUTE OF
CERTIFIED PUBLIC ACCOUNTANTS
MEMBER FIRM OF AICPA
PRIVATE COMPANIES
PRACTICE SECTION

### **INDEPENDENT AUDITOR'S REPORT**

December 24, 2022

To the Board of Directors of the Cooperative Alliance for Seacoast Transportation

## Report on the Audit of the Financial Statements *Opinion*

We have audited the accompanying financial statements of the Cooperative Alliance for Seacoast Transportation (a nonprofit organization), which comprise the statements of financial position as of September 30, 2022 and 2021, the related statements of activities, functional expenses, and cash flows for the years then ended, and the related notes to the financial statements.

In our opinion, the financial statements referred to above present fairly, in all material respects, the financial position of the Cooperative Alliance for Seacoast Transportation as of September 30, 2022 and 2021, and the changes in its net assets and its cash flows for the years then ended in accordance with accounting principles generally accepted in the United States of America.

### **Basis for Opinion**

We conducted our audits in accordance with auditing standards generally accepted in the United States of America and the standards applicable to financial audits contained in *Government Auditing Standards*, issued by the Comptroller General of the United States. Our responsibilities under those standards are further described in the Auditor's Responsibilities for the Audit of the Financial Statements section of our report. We are required to be independent of the Cooperative Alliance for Seacoast Transportation and to meet our other ethical responsibilities, in accordance with the relevant ethical requirements relating to our audits. We believe that the audit evidence we have obtained is sufficient and appropriate to provide a basis for our audit opinions.

### Responsibilities of Management for the Financial Statements

Management is responsible for the preparation and fair presentation of the financial statements in accordance with accounting principles generally accepted in the United States of America, and for the design, implementation, and maintenance of internal control relevant to the preparation and fair presentation of financial statements that are free from material misstatement, whether due to fraud or error.

In preparing the financial statements, management is required to evaluate whether there are conditions or events, considered in the aggregate, that raise substantial doubt about the Cooperative Alliance for Seacoast Transportation's ability to continue as a going concern within one year after the date that the financial statements are available to be issued.

### Auditor's Responsibilities for the Audit of the Financial Statements

Our objectives are to obtain reasonable assurance about whether the financial statements as a whole are free from material misstatement, whether due to fraud or error, and to issue an auditor's report that includes our opinion. Reasonable assurance is a high level of assurance but is not absolute assurance and therefore is not a guarantee that an audit conducted in accordance with generally accepted auditing standards and *Government Auditing Standards* will always detect a material misstatement when it exists. The risk of not detecting a material misstatement resulting from fraud is higher than for one resulting from error, as fraud may involve collusion, forgery, intentional omissions, misrepresentations, or the override of internal control. Misstatements are considered material if there is a substantial likelihood that, individually or in the aggregate, they would influence the judgment made by a reasonable user based on the financial statements.

In performing an audit in accordance with generally accepted auditing standards and *Government Auditing Standards*, we:

- Exercise professional judgment and maintain professional skepticism throughout the audit.
- Identify and assess the risks of material misstatement of the financial statements, whether due to fraud or error, and design and perform audit procedures responsive to those risks. Such procedures include examining, on a test basis, evidence regarding the amounts and disclosures in the financial statements.
- Obtain an understanding of internal control relevant to the audit in order to design audit
  procedures that are appropriate in the circumstances, but not for the purpose of
  expressing an opinion on the effectiveness of the Cooperative Alliance for Seacoast
  Transportation's internal control. Accordingly, no such opinion is expressed.
- Evaluate the appropriateness of accounting policies used and the reasonableness of significant accounting estimates made by management, as well as evaluate the overall presentation of the financial statements.
- Conclude whether, in our judgment, there are conditions or events, considered in the aggregate, that raise substantial doubt about the Cooperative Alliance for Seacoast Transportation's ability to continue as a going concern for a reasonable period of time.

We are required to communicate with those charged with governance regarding, among other matters, the planned scope and timing of the audit, significant audit findings, and certain internal control related matters that we identified during the audit.

### Supplementary Information

Our audit was conducted for the purpose of forming an opinion on the financial statements as a whole. The accompanying schedules of grant expenditures are presented for purposes of additional analysis and are not a required part of the financial statements. Such information is the responsibility of management and was derived from and relates directly to the underlying accounting and other records used to prepare the financial statements. The information has been subjected to the auditing procedures applied in the audit of the financial statements and certain additional procedures, including comparing and reconciling such information directly to the underlying accounting and other records used to prepare the financial statements or to the financial statements themselves, and other additional procedures in accordance with auditing standards generally accepted in the United States of America. In our opinion, the schedules of grant expenditures are fairly stated, in all material respects, in relation to the financial statements as a whole.

### Other Reporting Required by Government Auditing Standards

In accordance with *Government Auditing Standards*, we have also issued our report dated December 24, 2022, on our consideration of the Cooperative Alliance for Seacoast Transportation's internal control over financial reporting and on our tests of its compliance with certain provisions of laws, regulations, contracts, and grant agreements and other matters. The purpose of that report is solely to describe the scope of our testing of internal control over financial reporting and compliance and the results of that testing, and not to provide an opinion on the effectiveness of the Cooperative Alliance for Seacoast Transportation's internal control over financial reporting or on compliance. That report is an integral part of an audit performed in accordance with *Government Auditing Standards* in considering the Cooperative Alliance for Seacoast Transportation's internal control over financial reporting and compliance.

F. G. Bríggs, Jr., CPA ProfessionalAssociation

# COOPERATIVE ALLIANCE FOR SEACOAST TRANSPORTATION STATEMENTS OF FINANCIAL POSITION SEPTEMBER 30, 2022 AND 2021

### **ASSETS**

		2022	2021
Assets			
Cash and equivalents	\$	1,975,763	\$ 1,494,157
Accounts receivable - grants		571,924	430,178
Accounts receivable - other		99,313	178,365
Prepaid expenses		45,849	39,123
Inventories		106,369	86,865
Structures and equipment, net		4,206,913	 2,610,456
TOTAL ASSETS	\$	7,006,131	\$ 4,839,144
LIABILITIES AND NET AS	<u>SETS</u>		
Liabilities			
Accounts payable	\$	215,364	\$ 149,269
Accrued expenses		302,703	252,183
Refundable advances		78,972	 43,787
TOTAL LIABILITIES		597,039	 445,239
Net Assets			
Net assets without donor restrictions		6,409,092	 4,393,905
Total Net Assets		6,409,092	 4,393,905
TOTAL LIABILITIES AND NET ASSETS	\$	7,006,131	\$ 4,839,144

## COOPERATIVE ALLIANCE FOR SEACOAST TRANSPORTATION

### **STATEMENTS OF ACTIVITIES**

### FOR THE YEARS ENDED SEPTEMBER 30, 2022 AND 2021

	2022	2021		
NET ASSETS WITHOUT DONOR RESTRICTIONS				
Support				
Federal grants - operating and planning	\$ 4,754,792	\$ 4,585,747		
State and local match - operating and planning	1,491,834	1,435,501		
Ridership revenue	308,136	291,688		
Advertising revenue	212,807	118,745		
Other revenue (losses)	(13,603)	12,097		
Interest income	2,281	1,804		
Total Without Donor Restrictions Support	6,756,247	6,445,582		
Expenses				
Program	5,479,575	5,942,148		
Administration	1,340,637	712,498		
Fundraising	24,044	20,697		
Total Expenses	6,844,256	6,675,343		
Change in Net Assets from Operations	(88,009)	(229,761)		
Other Changes				
Federal grants - capital	1,897,693	238,310		
Local match - capital	205,503	16,569		
Total Other Changes	2,103,196	254,879		
Change in Net Assets Without Donor Restrictions	2,015,187	25,118		
Net Assets Without Donor Restrictions, Beginning of Year	4,393,905	4,368,787		
Net Assets Without Donor Restrictions, End of Year	\$ 6,409,092	\$ 4,393,905		

# COOPERATIVE ALLIANCE FOR SEACOAST TRANSPORTATION STATEMENT OF FUNCTIONAL EXPENSES SEPTEMBER 30, 2022

							Total	
			Other	Total	Admin-	Fund-	Supporting	Total
	Transit	Maintenance	Program	Program	istration	raising	Services	Expenses
Drivers' salaries	\$ 1,294,000	\$ -	\$ -	\$ 1,294,000	\$ -	\$ -	\$ -	\$ 1,294,000
Operations and administrative salaries	763,858	317,656	210,475	1,291,989	423,642	14,293	437,935	1,729,924
Payroll taxes	155,230	24,657	15,857	195,744	30,813	1,093	31,906	227,650
Benefits	525,412	112,190	60,459	698,061	146,438	4,457	150,895	848,956
Insurance and other fees	46,205	5,666	-	51,871	480,292	-	480,292	532,163
Advertising	6,279	-	1,241	7,520	134,013	-	134,013	141,533
Consulting services	3,090	-	2,879	5,969	43,385	-	43,385	49,354
Mechanical services	-	62,744	-	62,744	-	-	-	62,744
Other services	59,345	17,047	161,507	237,899	21,807	-	21,807	259,706
Facilities cleaning	-	17,261	-	17,261	-	-	-	17,261
Fuel/oil	539,166	-	-	539,166	-	-	-	539,166
Tires, parts and supplies	39,262	145,849	-	185,111	-	-	-	185,111
Occupancy	-	45,049	12,146	57,195	27,540	3,060	30,600	87,795
Dues and subscriptions	925	-	-	925	9,319	-	9,319	10,244
Travel and training	1,066	-	-	1,066	5,102	-	5,102	6,168
Telephone	14,863	1,239	-	16,102	6,013	-	6,013	22,115
Office supplies	30,596	130	-	30,726	10,270	1,141	11,411	42,137
Depreciation	773,276	12,950		786,226	2,003		2,003	788,229
Total Expenditures	\$ 4,252,573	\$ 762,438	\$ 464,564	\$ 5,479,575	\$ 1,340,637	\$ 24,044	\$ 1,364,681	\$ 6,844,256

# COOPERATIVE ALLIANCE FOR SEACOAST TRANSPORTATION STATEMENT OF FUNCTIONAL EXPENSES SEPTEMBER 30, 2021

							Total	
			Other	Total	Admin-	Fund-	Supporting	Total
	Transit	Maintenance	Program	Program	istration	raising	Services	Expenses
Drivers' salaries	\$ 1,381,370	\$ -	\$ -	\$ 1,381,370	\$ -	\$ -	\$ -	\$ 1,381,370
Operations and administrative salaries	777,888	316,761	199,549	1,294,198	336,090	11,883	347,973	1,642,171
Payroll taxes	168,331	24,717	15,400	208,448	25,425	909	26,334	234,782
Benefits	357,832	91,055	48,748	497,635	118,886	3,728	122,614	620,249
Insurance and other fees	60,889	424,354	-	485,243	23,268	-	23,268	508,511
Advertising	4,826	-	1,560	6,386	56,135	-	56,135	62,521
Consulting services	2,593	-	13,161	15,754	63,537	-	63,537	79,291
Mechanical services	-	85,959	-	85,959	-	-	-	85,959
Other services	49,308	34,607	102,583	186,498	20,902	-	20,902	207,400
Facilities cleaning	61	17,843	-	17,904	-	-	-	17,904
Fuel/oil	423,504	-	-	423,504	-	-	-	423,504
Tires, parts and supplies	47,778	335,339	-	383,117	-	-	-	383,117
Occupancy	-	41,124	11,122	52,246	24,570	2,430	27,000	79,246
Dues and subscriptions	2,104	-	-	2,104	5,383	-	5,383	7,487
Travel and training	4,738	-	-	4,738	1,227	-	1,227	5,965
Telephone	17,502	1,665	-	19,167	6,257	-	6,257	25,424
Office supplies	31,557	-	-	31,557	17,667	1,747	19,414	50,971
Depreciation	830,421	15,899		846,320	13,151		13,151	859,471
Total Expenditures	\$ 4,160,702	\$ 1,389,323	\$ 392,123	\$ 5,942,148	\$ 712,498	\$ 20,697	\$ 733,195	\$ 6,675,343

## COOPERATIVE ALLIANCE FOR SEACOAST TRANSPORTATION

### **STATEMENTS OF CASH FLOWS**

### FOR THE YEARS ENDED SEPTEMBER 30, 2022 AND 2021

	2022	2021
Cash Flows From Operating Activities		
Change in net assets	\$ 2,015,187	\$ 25,118
Adjustments to reconcile change in net assets		
to net cash provided by (used in) operating activities:		
Depreciation	788,229	859,471
Loss on disposal of assets	14,534	-
(Increase) decrease in accounts receivable	(62,694)	(89,959)
(Increase) decrease in inventories	(19,504)	(5,603)
(Increase) decrease in prepaid expense	(6,726)	(1,726)
Increase (decrease) in accounts payable	(9,277)	82,585
Increase (decrease) in accrued expenses	50,520	(129,875)
Increase (decrease) in refundable advances	35,185	(692)
Total Adjustments	790,267	714,201
Net cash provided by operating activities	2,805,454	739,319
Cash Flows For Investing Activities		
Payments for the purchase of property and equipment	(2,359,590)	(292,138)
Proceeds from the disposition of assets	35,742	-
Net cash used for investing activities	(2,323,848)	(292,138)
Net increase in cash and cash equivalents	481,606	447,181
Cash and equivalents, beginning of year	1,494,157	1,046,976
Cash and equivalents, end of year	\$ 1,975,763	\$ 1,494,157

#### **NOTE 1: NATURE OF THE ORGANIZATION**

Cooperative Alliance for Seacoast Transportation (COAST) is organized as a Public Nonprofit Corporation and was formed in 1982 to promote and provide public mass transportation for southeastern New Hampshire. The Organization provides administrative, planning, para-transit, and coordination services. COAST receives approximately 75% of its funding directly from the federal government. The balance of its funding comes from local sources, primarily municipalities served by the transit routes.

#### **NOTE 2: SUMMARY OF SIGNIFICANT ACCOUNTING POLICIES**

### **Basis of Presentation**

The accompanying financial statements have been prepared in accordance with the Standards of Accounting and Financial Reporting for Not-for-Profit Organizations as promulgated by the American Institute of Certified Public Accountants. They are stated on the accrual basis and include all material accounts receivable and payable.

### Recent Accounting Pronouncements

In June 2018, the FASB issued ASU 2018-08, "Not-for-Profit Entities: Clarifying the Scope and the Accounting Guidance for Contributions Received and Contributions Made (Topic 958)". The amendments in this Update provide a more robust framework to determine when a transaction should be accounted for as a contribution under Subtopic 958-605 or as an exchange transaction accounted for under other guidance (for example, Topic 606). The amendments also provide additional guidance about how to determine whether a contribution is conditional. COAST adopted this ASU on October 1, 2020.

COAST implemented ASU 2018-08 using a full retrospective method of application. The adoption of ASU 2018-08 resulted in changes to the disclosure of revenue. There were no material changes to the recognition or presentation of revenue as a result of the application of ASU 2018-08. As a result, no cumulative effect adjustment was recorded upon adoption.

In May 2014, the Financial Accounting Standards Board (FASB) issued Accounting Standards Update (ASU) 2014-09, "Revenue from Contracts with Customers (Topic 606)". This ASU supersedes the revenue recognition requirements in "Topic 605, Revenue Recognition", and most industry-specific guidance. The core principle of the guidance is that an entity should recognize revenue to depict the transfer of promised goods or services to customers in an amount that reflects the consideration to which the entity expects to be entitled in exchange for those goods or services. COAST adopted this ASU on October 1, 2020.

COAST implemented ASU 2014-09 using a full retrospective method of application. The adoption of ASU 2014-09 resulted in changes to the disclosure of revenue. There were no material changes to the recognition or presentation of revenue as a result of the application of ASU 2014-09. As a result, no cumulative effect adjustment was recorded upon adoption.

### NOTE 2: SUMMARY OF SIGNIFICANT ACCOUNTING POLICIES (continued)

The majority of COAST's revenue is derived from cost-reimbursable federal contracts and grants, which are conditioned upon costs of providing transit services. Amounts received are recognized as revenue when COAST has incurred expenditures in compliance with specific contract or grant performance requirements (incurring costs for providing transit services).

### **Financial Statement Presentation**

The Organization follows the recommendation of the Financial Accounting Standards Board as applicable to not-for-profit organizations. Under these standards, the Organization is required to report information regarding its financial position and activities according to two classes of net assets, as applicable: net assets with donor restrictions or net assets without donor restrictions.

Descriptions of the two net asset categories are as follows:

### **Net Assets with Donor Restrictions**

The part of net assets of a not-for-profit entity that is subject to donor-imposed restrictions (donors include other types of contributors, including makers of certain grants).

### **Net Assets without Donor Restrictions**

The part of net assets of a not-for-profit that is not subject to donor-imposed restrictions (donors include other types of contributors, including makers of certain grants).

A donor-imposed restriction is a donor stipulation (donors include other types of contributors, including makers of certain grants) that specifies a use for a contributed asset that is more specific than broad limits resulting from the following:

- a. The nature of the not-for-profit entity (NFP)
- b. The environment in which it operates
- c. The purposes specified in its articles of incorporation or bylaws or comparable documents for an unincorporated association.

The Organization reflects all resources used for operations as net assets without donor restrictions since any restricted revenues are generally received and spent in the same year.

### **Receivables**

No allowance for doubtful accounts has been reflected since management believes all accounts receivable to be collectible. Accounts receivable will be considered delinquent based on the contractual terms of the agreement. COAST does not assess interest on outstanding or past-due balances.

### NOTE 2: SUMMARY OF SIGNIFICANT ACCOUNTING POLICIES (continued)

### **Fixed Assets**

Structures and equipment are stated at cost if purchased or fair market value if contributed. Depreciation is recorded on the straight-line method over a two to twenty-five year period. Expenditures for additions, renewals and betterments of buildings and equipment, unless of a relatively minor amount, are capitalized. Expenditures for maintenance and repairs are expensed as incurred.

### <u>Inventory</u>

Inventory, which consists of fuel and bus parts, is stated at the lower of cost or market.

### Income taxes

No income tax provision has been included in the financial statements of COAST since it is a not-for-profit entity exempt from income tax under Section 501(c)(3) of the Internal Revenue Code. It has been classified as an organization that is not a private foundation. COAST has analyzed its tax positions and has determined that there are no unrecognized tax obligations to record.

#### Cash Equivalents

For purposes of the statement of cash flows, COAST considers all unrestricted, highly liquid investments with an initial maturity of three months or less to be cash equivalents.

### **Functional Allocation of Expenses**

The costs of providing various programs and supporting services are summarized on a functional basis in the statement of activities. Expenses are directly charged to the appropriate activity, where feasible. The financial statements report certain categories of expenses that are attributable to more than one program or supporting function. Therefore, they may require allocation on a reasonable basis that is consistently applied. This basis included personnel cost allocations which are based on the estimates of time and effort.

### **Contributed Services**

The value of contributed service of transit drivers is included in these statements. The value of contributed services of other volunteers is not reflected in these statements since there is no objective measurement available for such services.

### **Estimates**

Management uses estimates and assumptions in preparing financial statements. Those estimates and assumptions affect the reported amounts of assets and liabilities, and reported revenues and expenses.

### NOTE 2: SUMMARY OF SIGNIFICANT ACCOUNTING POLICIES (continued)

### **Advertising**

The Organization expenses advertising costs as incurred.

### Risks and Uncertainties

On March 11, 2020, the World Health Organization declared the outbreak of the COVID-19 virus a global pandemic as it spread rapidly throughout the world and still continues to spread. The virus negatively impacted COAST's operations, such as lower ridership, a shortage of bus operators and a subsequent service suspension of some fixed bus routes. Management has evolved with the pandemic in an effort to support its employees and riders.

In an effort to counter the virus' negative impact on operations, COAST has received federal funding to support its operations during the pandemic.

COAST continues to closely monitor the situation. Depending on the severity and duration of the pandemic, COAST could continue to experience additional negative impacts to operations; however, the extent of the future impact cannot be reasonably estimated at this time.

### **NOTE 3: LIQUIDITY AND AVAILABILITY OF FINANCIAL ASSETS**

The following reflects the Organization's financial assets as of the balance sheet date, reduced by amounts not available to meet cash needs for general expenditures within one year. The Organization's working capital and cash flows have variations during the year primarily due to the inconsistent collections of accounts receivable.

As part of the Organization's liquidity management plan, funds in excess of general requirements are invested in a money market account.

Financial assets at year-end:	 2022	 2021
Cash and equivalents	\$ 1,975,763	\$ 1,494,157
Accounts and grants receivable	 671,237	 608,543
Total	\$ 2,647,000	\$ 2,102,700

#### **NOTE 4: CONCENTRATION OF CREDIT RISK**

COAST maintains accounts with First Seacoast Bank and TD Bank that at times exceed the Federal Deposit Insurance Corporation (FDIC) limit of \$250,000. At September 30, 2022, the bank balances for each institution totaled \$1,170,812 and \$308,782, respectively.

The majority of the funding for COAST is received directly from the Federal Government. Accounts receivable at September 30, 2022 includes \$442,024 from the Federal Government and a total of \$129,900 from the states of New Hampshire and Maine.

#### **NOTE 5: STRUCTURES AND EQUIPMENT**

Structures and equipment consist of the following components at September 30, 2022 and 2021.

	2022	2021
Structures, land and leasehold improvements	\$ 1,576,603	\$ 1,289,291
Equipment, vehicles and furniture	9,364,453	8,182,441
Amenities and miscellaneous	693,794	642,140
	11,634,850	10,113,872
Accumulated depreciation	(7,427,937)	(7,503,416)
	\$ 4,206,913	\$ 2,610,456

Included in these figures are three vehicles which are not currently used in operations by COAST. The vehicles are used by community agencies in the provision of transit services for the elderly and disabled. COAST retains the title to these vehicles and would take possession of the vehicles if these services were to cease. At September 30, 2022 and 2021, these vehicles are fully depreciated.

### **NOTE 6: REFUNDABLE ADVANCES**

COAST recognizes conditional income from grants as services are provided and conditions are met. Funds received in advance are recorded as refundable advances.

#### **NOTE 7: OPERATIONS**

Transit operation expenditures are detailed in the Supplemental Data "Grant Expenditures - Operating Grants." Costs are recorded in accordance with the FTA as set forth in its National Transit Database Uniform System of Accounts. Reimbursement rates are 50%, 80% or 100%. Preventive maintenance and facility expenses are included in maintenance.

#### **NOTE 8: PENSION PLAN**

COAST has a SIMPLE pension plan. The organization matches employee contributions up to three percent of salaries. The cost for the years ended September 30, 2022 and 2021, respectively, were \$46,148 and \$41,631.

#### **NOTE 9: CONTINGENT LIABILITIES**

COAST receives money from the federal government under grants. Under the terms of these grants, COAST is required to use the money within the grant period for purposes specified in the grant proposals. If the expenditures of the grant were found not to be in compliance with the proposal, COAST might be required to repay the grantor's funds. The federal government also has an interest in equipment purchased with federal funds. Because specific amounts, if any, have not been determined by grantor agency audits as of September 30, 2022, no provision has been made for this contingency.

### **NOTE 10: COLLABORATION**

During the year ended September 30, 2009, COAST and Stafford Network (a nonprofit organization) formed a working committee known as the Alliance for Community Transportation (ACT) for the purposes of establishing and advancing a transportation brokerage network in the area. COAST has agreed to receive grant funding and provide human resource and oversight of the Manager of Coordination Planning and Operations. COAST also provides dispatch and operational support. Expenditures for this project in the amount of \$450,033, and related revenue of \$496,212, are included in the financial statements for the year ended September 30, 2022.

#### **NOTE 11: COMMITMENTS**

#### **Lease Commitment**

For the year ended September 30, 2021, COAST was engaged in a tenancy-at-will agreement for the rental of its office facilities. COAST incurred net rent expense of \$27,000 and was allotted contributions from the Lessor in the amount of \$3,000. The lease also called for COAST to pay a pro rata share of the utilities and internal maintenance and repairs.

Starting October 1, 2021, COAST entered into a new three-year lease for its office facilities. The lease includes the right to terminate the lease without cause upon at least a ninety days' written notice to the Lessor. The market value of the leased space is \$2,550 per month and the Lessor agrees to provide a \$250 per month contribution towards the market value. COAST owes a net monthly payment of \$2,300. COAST will continue to pay a pro rata share of utilities and internal maintenance and repairs. For the year ended September 30, 2022, COAST incurred net rent expense of \$27,600 and was allotted \$3,000 in contributions from the Lessor. COAST continues to pay a pro rata share of utilities and internal maintenance and repairs.

Future minimum lease payments for the subsequent fiscal year ends are as follows:

	•
2023	\$ 30,600
2024	30,600
	\$ 61,200

#### Construction of New Facility Commitment

COAST is in the planning process of the construction of a new 48,000 square foot facility to house its transit operations and administrative offices. The estimated cost of the new facility is approximately \$15,000,000. Funds for the project will come from a blend of sources, including up to \$12,000,000 in Federal Transit Authority (FTA) capital grants, which will require \$3,000,000 in matching funds. COAST is in the process of raising the matching funds.

For the fiscal year ended September 30, 2022, COAST has been awarded \$449,600 in federal grants, of which COAST has drawn down \$246,195, or 80% of its \$307,744 in related expenditures.

### **NOTE 12: SUBSEQUENT EVENTS**

Subsequent events have been evaluated through December 24, 2022, which is the date the financial statements were available to be issued.

The COVID-19 virus is still present in the United States. Future potential impacts caused by the virus may include additional disruptions or restrictions on the COAST's ability to serve its riders; however, the related financial impact and duration cannot be reasonably estimated at this time.



# COOPERATIVE ALLIANCE FOR SEACOAST TRANSPORTATION SUPPLEMENTAL DATA FOR THE YEAR ENDED SEPTEMBER 30, 2022

### **Grant Expenditures - Operating Grants**

				Admin- istration	
			Total	&	Total
	Transit	Maintenance	Operations	Fundraising	Expenses
Drivers' salaries	\$ 1,294,000	\$ -	\$ 1,294,000	\$ -	\$ 1,294,000
Operations and administrative salaries	763,858	317,656	1,081,514	437,935	1,519,449
Payroll taxes	155,230	24,657	179,887	31,906	211,793
Benefits	525,412	112,190	637,602	150,895	788,497
Insurance and other fees	46,205	5,666	51,871	480,292	532,163
Advertising	6,279	-	6,279	134,013	140,292
Consulting services	3,090	-	3,090	43,385	46,475
Mechanical services	-	62,744	62,744	-	62,744
Other services	59,345	17,047	76,392	21,807	98,199
Facilities cleaning	-	17,261	17,261	-	17,261
Fuel/oil	539,166	-	539,166	-	539,166
Tires, parts and supplies	39,262	145,849	185,111	-	185,111
Occupancy	-	45,049	45,049	30,600	75,649
Dues and subscriptions	925	-	925	9,319	10,244
Travel and training	1,066	-	1,066	5,102	6,168
Telephone	14,863	1,239	16,102	6,013	22,115
Office supplies	30,596	130	30,726	11,411	42,137
Depreciation	773,276	12,950	786,226	2,003	788,229
Total Expenditures	\$ 4,252,573	\$ 762,438	\$ 5,015,011	\$ 1,364,681	\$ 6,379,692
			_		

Federal Match	
NH-2020-002	\$ 694,604
NH-2020-005	1,848,556
NH-2021-012	1,083,097
NH-2021-012	665,682
Total Match	\$ 4,291,939

# COOPERATIVE ALLIANCE FOR SEACOAST TRANSPORTATION SUPPLEMENTAL DATA

### FOR THE YEAR ENDED SEPTEMBER 30, 2022

## **Grant Expenditures - Other Grants**

Administrative Expenditures	ACT Re Coordin	-	Str	nncial & rategic anning	Op	Total perations
Salaries Payroll taxes Consulting services	\$	-	\$	10,761 891 2,879	\$	10,761 891 2,879
Program Expenditures						
Salaries Payroll taxes Benefits Advertising Other services - providers Occupancy  Total Expenditures	1	199,714 14,966 60,459 1,241 161,507 12,146	<u>\$</u>	- - - - - 14,531	\$	199,714 14,966 60,459 1,241 161,507 12,146
				ral Match 2020-002	\$	11,625 11,625
	Pass-Through	State of		<b>ampshire</b> 385-2019		451,228
			Tot	al Match	\$	462,853

# COOPERATIVE ALLIANCE FOR SEACOAST TRANSPORTATION SUPPLEMENTAL DATA

### FOR THE YEAR ENDED SEPTEMBER 30, 2022

### **Grant Expenditures - Capital Grants**

### **Capital Expenditures**

Structures and improvements Equipment Software	\$ 307,744 2,071,246 55,972
Total Expenditures	\$ 2,434,962
Federal Match	
NH-2020-002	\$ 1,532,156
NH-2021-012	119,342
NH-2022-016	 246,195
Total Match	\$ 1,897,693

# **APPLICATION: DOVER CDBG FY25**

Applicant Information				
Organization Court Appointed Special Advocates (CASA) of NH				
Name of Program or Project Volunteer recruitment an	d support			
Name of Executive Director Marcia R. Sink, Presiden	t and CEO			
PO Box 1327 Manchester NH 03	105			
Physical Address 138 Coolidge Ave Manchester, N	H 03102			
Contact Person Tarah Bergeron, Development Associate	Phone 603-626-4600 x2113			
E-Mailtbergeron@casanh.org	Website www.casanh.org			
Please Identify the Type of Organization Applying for Funds				
	thorized under 570.201(o) Unit of			
☐ Faith-based Organization ☐ Institution of	Higher Education			
Other (Explain):				
Tax ID #02-0432242				
SAM UEI # CLJQB5GM33E7  SAM Expiration Date 08/06/2024				
ACTIVITY or PROJECT INFORMATION				
ACTIVITY OR PROJECT INFORMATION				
Amount of Dover CDBG funds requested for activity/project: \$5,000				
Provide a <u>very brief</u> summary of the <u>activity</u> or <u>project</u> for which the funds are requested. Keep responses to one or two sentences (i.e. After School Care for K-4 <sup>th</sup> grade students. Repair of homeless shelter roof.)  Recruitment and training/support of additional CASA Volunteer Advocates to serve the victimized children of Dover				
PROJECT LOCATION				
Location(s) where services will be provided or physical improvements will be made.				
Dover, NH and State of NH	Dover, NH and State of NH			

BENEFICIARIES
Beneficiary type: (e.g. Homeless Individuals, Low-Income Households, etc.) victimized children
Beneficiaries:  For <u>FY 2025</u> (7/1/2024 – 6/30/2025) please provide the <i>estimated</i> number of unduplicated Dover beneficiaries that will
benefit from this CDBG funded activity or project, not necessarily your entire client population (Note: these numbers will be monitored during the funding year): CASA estimates 75 children from the City of Dover during FY25
For <u>FY 2023</u> (7/1/2022 – 6/30/2023) please provide the number of unduplicated Dover beneficiaries that benefited from this activity or program, not necessarily your entire client population:
In FY 23, CASA volunteer advocates spoke on behalf of 61 children from 49 cases in the City of Dover

Were Dover CDBG funds used to fund this activity or project in FY 2024 (7/1/2023 – 6/30/2024):NO If so, how much?

C	CLIENT POPULATION
Does your organization have criteria/protocols in place assistance for this program or activity?:  If yes, are the criteria/protocols in writing?:	lace that are used to determine when clients will or will not receive Yes No Yes No

#### NARRATIVE - PUBLIC SERVICE ACTIVITY OR PROGRAM ONLY

Please provide a detailed description for the proposed <u>activity</u> (not the organization). This section should describe the use of funds, why the funds are needed and how the funds will ultimately benefit Dover low-moderate income individuals.

Court Appointed Special Advocates (CASA) of NH respectfully requests appropriated funds in the amount of \$5,000. The City of Dover's support will allow CASA of NH to expand and elevate our continued recruitment efforts in your community. Funding will provide training and support for two CASA volunteer advocates so that they may serve children who are the victims of abuse and neglect in your area. CASA of NH estimates that it costs \$2,000 to train and support one volunteer advocate per year who, in turn, will serve 2.5 children on average.

### NARRATIVE - PUBLIC FACILITY ACTIVITY OR PROJECT ONLY

Please provide the following information for the proposed project (not the organization):

Describe the nature of the project:

Describe how the project will ultimately benefit Dover low/moderate income individuals or Dover presumed benefit populations :

Proposed project starting date:

Proposed project completion date:

Provide a total project cost broken down by major phases of the project (purchase property, clearing & grading, foundation, building construction, etc.):

Note: Written estimates, <u>based upon the information provided above</u>, are required and must be submitted with this application. Estimates must be prepared by qualified individuals/companies. Please include three estimates.

PERFORMANCE OUTCOME MEASURES			
Provide the <u>outcomes</u> proposed & the <u>method of measurement</u> . You may list multiple outcomes.			
Outcome Measurement			
Example 1: Decrease in number of "latch-key kids"  Example 2: Decreased dependence on emergency care facilities for non-emergency care of low/mod adults	Example 1: # of children who participate in afterschool program  Example 2: Increase in number of low/mod income residents that seek care from health program.		
Provide advocacy services to more children who are the victims of abuse and neglect in the City of Dover	Number of children we served in Dover for the funding year.		
	Increased number of advocates in Strafford County for the funding year.		

#### **DESCRIPTION OF ORGANIZATION**

Please provide a description for the organization or agency that is undertaking the activity or project.

CASA of NH provides a voice for abused and neglected children and youth by empowering a statewide network of trained volunteers to advocate on their behalf so they can thrive in safe, permanent homes. It is our goal to provide an advocate for 100 percent of NH's children

### **AUDIT AND EVALUATION**

Does your organization have an annual CPA audit or other financial statement? Yes

If yes, please submit most recent audit or financial statements as an attachment to this application.

Is your organization evaluated by outside agencies or programs? Yes

If yes, please note the agency/program and how often the evaluation occurs.

National Court Appointed Special Advocates (NCASA). Evaluations occur quarterly via phone and physically at the discretion of NCASA.

Last physical evaluation occurred 6/18/2021

BOARD OF DIRECTORS			
Name	Residence (city/town)		
Michael Burns – Co- Chairman	Hollis, NH		
Terry Heinzmann – Co- Chairman	Manchester, NH		
Kathleen Thomas - Treasurer	Hampton, NH		
Evelyn Aissa - Vice Chair	Concord, NH		
Sabrina Dunlap - Secretary	Hopkinton, NH		
Karen J. Borgstrom, Esq.	Lyme, NH		
Dr. Charles Cappetta	Nashua, NH		
Paul Chant	Chocorua, NH		
Sue Chollet	Peterborough, NH		
Pat Clancey	Nashua, NH		
Madison Dragon - Laconia, NH	Mike Ambrogi - North Hampton, NH		
JoAnn Fenton - Keene, NH	Tom Stevens - Manchester, NH		
Chief David Goldstein - Auburn, NH	Corrine Rober - Colebrook, NH		
Bill Glahn - Concord, NH	Evan Lowry - Nashua, NH		

## **BUDGET: ACTIVITY or PROJECT**

Use box 1 or 2 below to provide a budget for the proposed <u>activity or project</u>. Include all proposed expenses. Note: Documentation must be kept that clearly tracks the use of the CDBG funds for the requested activities.

1. Public Services			
	Α	A B	
	Dover CDBG Funds Requested	Other Funding*	Total Proposed Budget
Office Supplies			
Utilities			
Repairs/Maintenance			
Travel			
Salaries (List relevant positions)			
Program Manager	4197	53,092	57,289
taxes and benefits	802	10,142	10,944
Other:			
TOTAL PROPOSED BUDGET:	5000	63,234	68,233

2. <u>Public <b>Facilities</b></u>			
	Α	В	A + B
	Dover CDBG Funds Requested	Other Funding*	Total Proposed Budget
Hard Costs Note: Federal wage rates may	apply for some projects. Ap	plicants are encouraged to obt	ain estimates that
reflect Davis Bacon wage rates estimates.			
Construction			
Other (list)			
Total Hard Costs			
Soft Costs			
Acquisition			
Appraisals			
Design/Engineering			
Other(list):			
		-	
Total Soft Costs		_	
TOTAL PROPOSED BUDGET:			

<sup>\*</sup> Use the following table (*Activity or Project Funding Sources*) to identify other funding sources that will be used for this specific activity or project.

### **ACTIVITY OR PROJECT FUNDING SOURCES**

**Other Funding Sources** - please indicate the source and amount of other funding committed, pending or proposed that will be used *for this activity or project*.. *Do not include Dover CDBG amount requested*.

Funding Source (Name(s) of funding source(s))	Committed, Pending or Proposed Amount (\$):		Total Amount (\$)	Explanation
	Committed:			
Federal:	Pending:			
	Proposed:	30,704	30,704	VOCA Funding
	Committed:			
State:	Pending:			
	Proposed:			
	Committed:			
Local:	Pending:			
	Proposed:			
	Committed:			
Private:	Pending:			
	Proposed:			
	Committed:			
Portsmouth CDBG:	Pending:			
	Proposed:	5,000	5,000	
	Committed:			
Rochester CDBG:	Pending:			
	Proposed:	5,000	5,000	
	Committed:			
Other:	Pending:			
	Proposed:	22,528	22,528	Individual Donations
	Committed:			
Total:	Pending:			
	Proposed:	63,832	63,832	68,832 with Dover

**Organizational Commitment**: For *public facility projects* (building addition, new roof, replacement windows, etc.) – indicate the amount of funds that the organization will be contributing to the project.

Funding Source (Name of Parent Organization)	Committed, Pendii Amoun	 Explanation
	Committed:	
	Pending:	
	Proposed:	
Total:		

## **BUDGET: ORGANIZATION**

Please provide a breakdown of your <u>organization's</u> overall annual budget. Please indicate the dates of your budget period, i.e. July 1 to June 30 or January 1 to December 31.

Budget Period: from July 1 to June 30, 2024	Current Year	Next Year (projected)
REVENUES		
Federal Funds	685,912	508,950
State Funds	1,126,550	1,126,550
Foundations/Private Contributions	350,000	350,000
United Way	3,000	3,000
Fundraising or other income	830,000	830,000
Other (describe) Individual Donations	789,900	1,066,862
Community Dev. Block Grant (include anticipated request)	28,000	28,000
TOTAL REVENUE	3,813,362	3,913,362
EXPENSES		
Salaries	2,644,306	2,723635
Fringe Benefits	515,275	530,733
Supplies (include printing/copying)	27,000	27,000
Travel	30,600	30,900
Training	6,150	6,150
Communications	219,400	219,400
Audit	22,660	22,660
Property Maintenance	61,752	61,752
Service Contracts	0	0
Construction Supplies/Materials	0	0
Other (describe) Equip, insurance, bank fees, consulting, cc fees,	447,510	452,423
dues, utilities, postage, rent  Total Expenses	\$3,974,653	4,074,653
NET (Income - Expenses)	-161,291	-161,291

### **ORGANIZATION: SCHEDULE OF EXPENDITURES OF FEDERAL AWARDS**

	Federal Grantor/Pass- Through Grantor/Program or Cluster Title	Federal CDFA Number	Pass-Through Entity's Identifying Number		d Through to cipient	<b>Expe</b> Bu	Il Federal enditures dgeted for E 6/30/2024
116 5 1 6	, Office of Juvenile Justice			\$		\$	
	elinguency Prevention (OJJDP)			۶		۶	
Direct Program				<u> </u>		<u> </u>	
	ate of NH Justice Department	16.575		\$	FCF 247	\$	565 247
	sistance Formula Grant-ARPA	16.575	N/A		565,347		565,347
Total U.S. Dept. of	(OJJDP)			\$	565,347	\$	565,347
Doling	Office of Juvenile Justice and ency Prevention (OJJDP)						
0.3. Dept. 01	ency r revention (033B1)			\$		\$	
Direct Program	_						
	te of NH Justice Department			\$		\$	
	ims Assistance Formula Grant	16.575	N/A		78,501		78,501
Total U.S. Dept. of	(OJJDP)			\$	78,501	\$	78,501
U.S. Dept. of Health & Human	Services, Administration for Ch	ildren & Families		\$		\$	
	artment of Health & Human						
Passed Through Services, Division	n of Children, Youth and			\$		\$	
- Lamilies	VE-CASA Training Partnership	93.658	N/A		26,064		26,064
Total U.S. Dept. offealth & Huma		hildren & Families	,	\$	26,064	\$	26,064
OJJDP-National CASA-Pass Th		16.726	N/A		16,000		16,000
Total Expenditure of	ough Growth Grunt			\$		\$	
Federal Awards				1	685,912		685,912
NH Dept. of	NH Judicial Council			\$	1,126,550	\$	1,126,550
	GAL Program			·			
Total NH Dept. of	NH Judicial Council			\$	1,126,550	\$	1,126,550
				'			
NH Dept. of	[Agency Name]			\$		\$	
	[Program Name]			7		T	
Total NH Dept. of	[Agency Name]			\$		\$	
	[ .geney manney			7		T	
NH Dept. of	[Agency Name]			\$		\$	
<b></b>	[Program Name]			7			
Total NH Dept. of	[Agency Name]			\$		\$	
Total Hill Dept. Of	[, Series Harrie]			+		<del>                                     </del>	
Local Assistance:	Towns & Cities			\$	120,000	\$	120,000
	Local Support			7	-,		120,000
Total Local Assistance:	Towns & Cities			\$	120,000	\$	120,000
Total State and Local Awards				\$	1,246,550	\$	1,246,550
TOTAL FEDERAL, STATE, & LOCAL ASSISTANCE				\$	1,932,462	\$	1,932,462

Tarah Bergeron	11/15/2023
SIGNATURE	DATE
Tarah Bergeron	Development Associate
PRINTED NAME	TITLE

 ${\bf MISREPRESENTATIONS, INTENTIONAL\ OMISSIONS, OR\ CONCEALMENT\ OF\ MATERIAL\ FACTS.}$ 

I CERTIFY THAT THE INFORMATION CONTAINED IN THIS APPLICATION IS TRUE AND CORRECT AND THAT IT CONTAINS NO FALSIFICATIONS,

### FFATA Checklist (contracts \$30,000 and over)

The Federal Funding Accountability and Transparency Act (FFATA) require the Office of Management and Budget (OMB) to maintain a single, searchable website that contains information on all Federal spending awards. As part of this, the City of Dover's CDBG program requires all agencies that meet the following thresholds to report when the agencies:

- had a gross income, from all sources, over \$300,000 in the agency's previous tax year, and
- have been awarded \$30,000 and over.

Please check box, sign and date below and return form if your agend	cy $\overline{ ext{does not}}$ meet the above thresholds. $lacksquare$
---------------------------------------------------------------------	------------------------------------------------------------------------

То	Be Filled Out By Dover CDBG Staff
Award title descriptive of the funding	
action	
CFDA program number for grant	14.218
Program source	CDBG
Amount of award	
	To Be Filled Out By Agency
Name of agency receiving award	
Address of the entity including:	
Place of performance including:	
Congressional district	
	1.
	2.
Total compensation and names of top five executives*	3.
executives.	4.
	5.
DUNS number	
Central Contractors Registration (CCR) number**	
onually, and (2) Compensation information is n gistration expires annually, grantees are require ow do you get a DUNS number? he unique identifier used in reporting to FFA system (DUNS) Number. For subgrantees, Ol valid DUNS number. DUNS numbers may be	from the federal government, and those revenues are greater than \$25M ot already available through reporting to the SEC. **Note: Because CCR ed to update their CCR information annually.  ATA is the entity's Dun & Bradstreet (D&B) Data Universal Numbering MB has issued interim final guidance requiring such recipients to obtain be requested via the web at: <a href="http://fedgov.dnb.com/webform">http://fedgov.dnb.com/webform</a>
overnment. CCR collects, validates, stores, a	ion, which is the primary registrant database for the U.S. Federal and disseminates data in support of agency acquisition missions. I become familiar with CCR is provided below. (startregistration.aspx
Signature of Authorized Person	Date
Title	

## FINANCIAL STATEMENTS

**JUNE 30, 2023** 

### **TABLE OF CONTENTS**

Independent auditor's report	1
Statement of financial position	4
Statement of activities and changes in net assets	5
Statement of functional expenses	7
Statement of cash flows	8
Notes to financial statements	C



HESSION & PARE, P.C.
CERTIFIED PUBLIC ACCOUNTANTS
62 Stark Street. Manchester, New Hampshire 03101

603-669-5477 FAX 603-669-0197

### INDEPENDENT AUDITOR'S REPORT

To the Board of Directors Court Appointed Special Advocates of New Hampshire, Inc. Manchester, New Hampshire

### **Opinion**

We have audited the accompanying financial statements of Court Appointed Special Advocates of New Hampshire, Inc. ("CASA") (a nonprofit organization), which comprise the statement of financial position as of June 30, 2023, and the related statements of activities, functional expenses, and cash flows for the year then ended, and the related notes to the financial statements.

In our opinion, the financial statements referred to above present fairly, in all material respects, the financial position of CASA as of June 30, 2023, and the changes in its net assets and its cash flows for the year then ended in accordance with accounting principles generally accepted in the United States of America.

### **Basis for Opinion**

We conducted our audit in accordance with auditing standards generally accepted in the United States of America and the standards applicable to financial audits contained in Government Auditing Standards, issued by the Comptroller General of the United States. Our responsibilities under those standards are further described in the Auditor's Responsibilities for the Audit of the Financial Statements section of our report. We are required to be independent of CASA and to meet our other ethical responsibilities, in accordance with the relevant ethical requirements relating to our audit. We believe that the audit evidence we have obtained is sufficient and appropriate to provide a basis for our audit opinions.

### Responsibilities of Management for the Financial Statements

Management is responsible for the preparation and fair presentation of the financial statements in accordance with accounting principles generally accepted in the United States of America, and for the design, implementation, and maintenance of internal control relevant to the preparation and fair presentation of financial statements that are free from material misstatement, whether due to fraud or error.

To the Board of Directors Court Appointed Special Advocates of New Hampshire, Inc.

In preparing the financial statements, management is required to evaluate whether there are conditions or events, considered in the aggregate, that raise substantial doubt about CASA's ability to continue as a going concern within one year after the date that the financial statements are available to be issued.

### Auditor's Responsibilities for the Audit of the Financial Statements

Our objectives are to obtain reasonable assurance about whether the financial statements as a whole are free from material misstatement, whether due to fraud or error, and to issue an auditor's report that includes our opinion. Reasonable assurance is a high level of assurance but is not absolute assurance and therefore is not a guarantee that an audit conducted in accordance with generally accepted auditing standards and *Government Auditing Standards* will always detect a material misstatement when it exists. The risk of not detecting a material misstatement resulting from fraud is higher than for one resulting from error, as fraud may involve collusion, forgery, intentional omissions, misrepresentations, or the override of internal control. Misstatements are considered material if there is a substantial likelihood that, individually or in the aggregate, they would influence the judgment made by a reasonable user based on the financial statements.

In performing an audit in accordance with generally accepted auditing standards and Government Auditing Standards, we:

- Exercise professional judgment and maintain professional skepticism throughout the audit.
- Identify and assess the risks of material misstatement of the financial statements, whether due to fraud or error, and design and perform audit procedures responsive to those risks. Such procedures include examining, on a test basis, evidence regarding the amounts and disclosures in the financial statements.
- Obtain an understanding of internal control relevant to the audit in order to design audit procedures that are appropriate in the circumstances, but not for the purpose of expressing an opinion on the effectiveness of CASA's internal control. Accordingly, no such opinion is expressed.
- Evaluate the appropriateness of accounting policies used and the reasonableness of significant accounting estimates made by management, as well as evaluate the overall presentation of the financial statements.
- Conclude whether, in our judgment, there are conditions or events, considered in the aggregate, that raise substantial doubt about CASA's ability to continue as a going concern for a reasonable period of time.

To the Board of Directors Court Appointed Special Advocates of New Hampshire, Inc.

We are required to communicate with those charged with governance regarding, among other matters, the planned scope and timing of the audit, significant audit findings, and certain internal control related matters that we identified during the audit.

# Report on Summarized Comparative Information

We have previously audited CASA's 2022 financial statements, and we expressed an unmodified audit opinion on those audited financial statements in our report dated November 7, 2022. In our opinion, the summarized comparative information presented herein as of and for the year ended June 30, 2022, is consistent, in all material respects, with the audited financial statements from which it has been derived.

# Other Reporting Required by Government Auditing Standards

In accordance with Government Auditing Standards, we have also issued our report dated November 6, 2023, on our consideration of CASA's internal control over financial reporting and on our tests of its compliance with certain provisions of laws, regulations, contracts, and grant agreements and other matters. The purpose of that report is solely to describe the scope of our testing of internal control over financial reporting and compliance and the results of that testing, and not to provide an opinion on the effectiveness of CASA's internal control over financial reporting or on compliance. That report is an integral part of an audit performed in accordance with Government Auditing Standards in considering CASA's internal control over financial reporting and compliance.

Manchester, NH November 6, 2023 Hessin, Pare pe

### STATEMENT OF FINANCIAL POSITION

# As of June 30, 2023 (with comparative totals for 2022)

### **ASSETS**

	Without Donor	With Donor		
	<b>Restrictions</b>	Restrictions	<u>2023</u>	<u>2022</u>
Current assets				
Cash and cash equivalents	\$ 3,126,394	\$ 135,261	\$ 3,261,655	\$ 3,727,198
Sponsorship receivable	18,235	-	18,235	10,025
Grants receivable	185,866	-	185,866	174,234
Pledges receivable	-	165,150	165,150	181,195
Prepaid expenses	5,185_		5,185	
Total current assets	3,335,680	300,411	3,636,091	4,092,652
Noncurrent assets				
Investments	2,037,879	1,007,411	3,045,290	2,298,349
Pledges receivable, net of current	-	100,753	100,753	43,503
Property and equipment, net	1,015,158	-	1,015,158	1,056,940
Operating lease, right-of-use asset	148,454	-	148,454	-
Total noncurrent assets	3,201,491	1,108,164	4,309,655	3,398,792
Total assets	\$ 6,537,171	\$ 1,408,575	\$ 7,945,746	\$ 7,491,444
	ITIES AND NET	T ASSETS		
Current liabilities		Φ.	o 40.711	e 40.000
Accounts payable	\$ 42,711	\$ -	\$ 42,711	\$ 40,208 98,553
Accrued expenses	108,593	-	108,593	90,333
Operating lease liability	35,379		35,379 186,683	138,761
Total current liabilities	186,683	-	100,003	136,701
Noncurrent liabilities				
Operating lease liability, net of current	113,573		113,573	_
Total liabilities	300,256		300,256	138,761
Commitments (see Notes)				
Net assets				
Without donor restrictions	6,236,915	-	6,236,915	6,094,468
With donor restrictions	-	1,408,575	1,408,575	1,258,215
Total net assets	6,236,915	1,408,575	7,645,490	7,352,683
Total liabilities and net assets	\$ 6,537,171	\$ 1,408,575	\$ 7,945,746	\$ 7,491,444

## STATEMENT OF ACTIVITIES AND CHANGES IN NET ASSETS

## For the Year Ended June 30, 2023

	Without Donor Restrictions	With Donor Restrictions	2023
Public support Contributions Government grants Fundraising events, net of costs of \$136,224 Private grants Other income Donated goods, services and use of facilities	\$ 782,880 1,836,869 691,936 257,630 29,895 80,351	\$ 271,776 - 75,000 -	\$ 1,054,656 1,836,869 691,936 332,630 29,895 80,351
Total public support	3,679,561	346,776	4,026,337
Investment income, net of fees of \$8,586	67,117	113,246	180,363
Total public support and investment income	3,746,678	460,022	4,206,700
Net assets released from restrictions For satisfaction of program restrictions	309,662	(309,662)	
Total public support, investment income and net assets released from restrictions	4,056,340	150,360	4,206,700
Expenses Program services	3,317,024	-	3,317,024
Supporting activities  Management and general  Fundraising	262,231 334,638	-	262,231 334,638
Total expenses	3,913,893		3,913,893
Increase in net assets	142,447	150,360	292,807
Net assets, beginning of year	6,094,468	1,258,215	7,352,683
Net assets, end of year	\$ 6,236,915	\$ 1,408,575	\$ 7,645,490

# STATEMENT OF ACTIVITIES AND CHANGES IN NET ASSETS

## For the Year Ended June 30, 2022

	Without Donor Restrictions	With Donor Restrictions	<u>2022</u>	
Public support Contributions Government grants Fundraising events, net of costs of \$131,983 Private grants Other income Donated goods, services and use of facilities	\$ 627,320 1,989,070 624,582 238,200 31,458 31,493	\$ 725,422 - 178,650 - -	\$ 1,352,742 1,989,070 624,582 416,850 31,458 31,493	
Total public support	3,542,123	904,072	4,446,195	
Investment loss, net of fees of \$14,224	(94,699)	(152,403)	(247,102)	
Total public support and investment income	3,447,424	751,669	4,199,093	
Net assets released from restrictions For satisfaction of program restrictions	1,130,691	(1,130,691)	-	
Total public support, investment income and net assets released from restrictions	4,578,115	(379,022)	4,199,093	
Expenses Program services	2,794,184	-	2,794,184	
Supporting activities  Management and general  Fundraising	184,761 314,527		184,761 314,527	
Total expenses	3,293,472	•	3,293,472	
Increase (decrease) in net assets	1,284,643	(379,022)	905,621	
Net assets, beginning of year	4,809,825	1,637,237	6,447,062	
Net assets, end of year	\$ 6,094,468	\$ 1,258,215	\$ 7,352,683	

### STATEMENT OF FUNCTIONAL EXPENSES

For the Year Ended June 30, 2023 (with comparative totals for 2022)

	Program Services	Management and General	Fundraising	<u>2023</u>	<u>2022</u>
Payroll					
Salaries and wages	\$2,101,303	\$ 166,121	\$ 211,990	\$ 2,479,414	\$2,162,841
Payroll taxes	165,837	13,110	16,730	195,677	178,500
Benefits	22,452	1,775	2,265	26,492	7,436
Total payroll	2,289,592	181,006	230,985	2,701,583	2,348,777
Other					
Insurance	220,502	17,432	22,245	260,179	227,080
Professional fees and contract labor	196,690	15,550	19,843	232,083	103,448
Advertising	149,079	11,786	15,040	175,905	175,495
Depreciation	71,261	5,634	7,189	84,084	69,417
Lease expense	56,208	4,444	5,671	66,323	64,937
Training	55,993	4,427	5,649	66,069	14,786
Office expense	49,325	3,898	4,978	58,201	67,207
Service contracts	49,029	3,876	4,946	57,851	57,571
Travel	37,723	2,982	3,806	44,511	22,509
Bank fees	37,644	2,976	3,798	44,418	20,275
Telephone	24,943	1,972	2,516	29,431	30,527
Dues, memberships and subscriptions	17,082	1,350	1,723	20,155	24,088
Postage	12,876	1,018	1,299	15,193	15,845
Repairs and maintenance	12,157	961	1,226	14,344	28,301
Meals and entertainment	12,027	951	1,213	14,191	4,450
Utilities	9,802	775	989	11,566	9,273
Printing	6,960	550	702	8,212	6,472
Gifts and promotions	4,727	374	477	5,578	1,513
Conferences and meetings	3,404	269	343	4,016	1,501
Total other	1,027,432	81,225	103,653	1,212,310	944,695
Total expenses	\$3,317,024	\$ 262,231	\$ 334,638	\$ 3,913,893	\$3,293,472

### STATEMENT OF CASH FLOWS

# For the Year Ended June 30, 2023 (with comparative totals for 2022)

	<u>2023</u>	<u>2022</u>
Cash flows from operating activities		
Change in net assets	\$ 292,807	\$ 905,621
Adjustments to reconcile change in net assets to cash		
provided by operating activities		
Depreciation	84,084	69,417
Net realized and unrealized (gains) losses on investments	(68,622)	282,856
Loss on disposal of fixed asset	-	849
(Increase) in sponsorships receivable	(8,210)	(8,025)
(Increase) decrease in grants receivable	(11,632)	1,834
(Increase) decrease in pledges receivable	(41,205)	309,439
Contributions restricted for long-term investment	-	(30,279)
(Increase) decrease in prepaid expenses	(5,185)	2,380
Increase (decrease) in accounts payable and accrued expenses	12,543	(60,077)
Increase in operating lease liability	498	
Net cash provided by operating activities	255,078	1,474,015
Cash flows from investing activities		
Proceeds from sale of investments	255,809	609,751
Purchase of investments	(934,128)	(2,174,307)
Purchase of property and equipment	(42,302)	(81,897)
Net cash used in investing activities	(720,621)	(1,646,453)
Cash flows from financing activities		
Contributions restricted for long-term investment		30,279
Net (decrease) in cash and cash equivalents	(465,543)	(142,159)
Cash and cash equivalents, beginning of year	3,727,198	3,869,357
Cash and cash equivalents, end of year	\$ 3,261,655	\$ 3,727,198

### NOTES TO FINANCIAL STATEMENTS

### **Note 1. NATURE OF ACTIVITIES**

Court Appointed Special Advocates of New Hampshire, Inc. ("CASA") is a non-stock, non-profit corporation organized in New Hampshire. CASA's primary service is training volunteers in New Hampshire to advocate for abused and neglected children in the court system. The major sources of revenue are government grant income and contributions.

### **Note 2. SUMMARY OF SIGNIFICANT ACCOUNTING POLICIES**

### Significant accounting policies

CASA prepares its financial statements in accordance with generally accepted accounting principles promulgated in the United States of America (U.S. GAAP) for not-for-profit entities. The significant accounting and reporting policies used by CASA are described subsequently to enhance the usefulness and understandability of the financial statements.

### Change in Accounting Principle

ASU 2016-02, Leases

Effective July 1, 2022, CASA adopted Financial Accounting Standards Board (FASB) Accounting Standards Codification (ASC) 842, *Leases*. CASA determines if an arrangement contains a lease at inception based on whether CASA has the right to control the asset during the contract period and other facts and circumstances. CASA elected the package of practical expedients permitted under the transition guidance within the new standard, which among other things, allowed it to carry forward the historical lease classification. CASA elected the short-term lease recognition exemption for all leases that qualify. Consequently, for those leases that qualify, CASA will not recognize right-of-use assets or lease liabilities on the Statement of Financial Position. CASA generally does not have access to the rate implicit in the lease and, therefore, CASA utilizes a risk-free rate as the discount rate.

The adoption of ASC 842 resulted in the recognition of right-to-use assets of \$168,010 and operating and financing lease liabilities totaling \$168,010 as of July 1, 2022. Results for periods beginning prior to July 1, 2022 continue to be reported in accordance with CASA's historical accounting treatment. The adoption of ASC 842 did not have a material impact on CASA's results of operations and cash flows.

### NOTES TO FINANCIAL STATEMENTS

### Note 2. SUMMARY OF SIGNIFICANT ACCOUNTING POLICIES (continued)

### Comparative financial information

The financial statements of CASA include certain prior-year summarized comparative information in total. Such information does not include sufficient detail to constitute a presentation in conformity with generally accepted accounting principles. Accordingly, such information should be read in conjunction with CASA's financial statements for the year ended June 30, 2022, from which the summarized information was derived.

### Use of estimates and assumptions

Management uses estimates and assumptions in preparing financial statements. Those estimates and assumptions affect the reported amounts of assets and liabilities, the disclosure of contingent assets and liabilities and the reported revenues and expenses. Accordingly, actual results may differ from estimated amounts.

### Cash and cash equivalents

For purposes of reporting cash flows, CASA considers all highly liquid debt instruments purchased with a maturity of three months or less to be cash and cash equivalents. There were no cash equivalents at June 30, 2023. Excess cash is deposited into a sweep account and earns interest on a daily basis. Temporary cash investments held in the investment portfolio are excluded from cash and cash equivalents.

### Sponsorships receivable

Sponsorships receivable consist of amounts due from sponsors for events that have already occurred, but for which amounts have not yet been paid. CASA establishes its allowance for uncollectible accounts based on prior collection experience. It is CASA's policy to write off uncollectible accounts receivable when management determines the receivable will not be collected. Management does consider a variety of factors, including risk characteristics of the selected accounts, number of days outstanding, and current economic conditions.

### Grants receivable

Grants receivable are recognized when the qualifying costs are incurred for costreimbursement grants or contracts, or when a unit of service is provided for performance grants.

### NOTES TO FINANCIAL STATEMENTS

### Note 2. SUMMARY OF SIGNIFICANT ACCOUNTING POLICIES (continued)

### Pledges receivable

CASA has launched a capital campaign to generate funds to expand their capacity to meet the emergency faced by our children today from the impact of the opioid epidemic. The campaign was designed to solicit pledges to be paid over time (up to 5 years). Pledges are recorded as net assets with donor restrictions due to the purpose and/or implied time restrictions. The contributions are recorded as revenue at the time the pledges are made. When the purpose and/or time restrictions are met, restrictions are released, and the amounts are recorded on the statement of activities as net assets released from restrictions.

#### **Investments**

CASA carries investments in marketable securities with readily determinable fair values based upon quoted market prices. Unrealized and realized gains and losses are included with investment income in the accompanying statement of activities and changes in net assets. Purchased and gifted securities are recorded at fair value on the date of the acquisition or gift date, net of any brokerage fees. CASA's investments do not have a significant concentration of credit risk within any industry, geographic location, or specific location.

### Property and equipment

Property and equipment are recorded at cost, or in the case of donated assets, at fair value. Items with an individual or aggregate cost of less than \$1,000 are expensed in the year of purchase. Maintenance, repairs, and minor renewals are expensed as incurred.

The provision for depreciation is made using the straight-line method by annual charges calculated to absorb the costs over the following estimated useful lives:

Buildings and improvements 39 years Furniture, equipment and software 3-5 years

### NOTES TO FINANCIAL STATEMENTS

### Note 2. SUMMARY OF SIGNIFICANT ACCOUNTING POLICIES (continued)

#### Leases

CASA is a lessee in several noncancellable leases for office space. CASA determines if an arrangement is a lease, or contains a lease, at inception of a contract and when the terms of an existing contract are changed. CASA recognizes a lease liability and a right-of-use (ROU) asset at the commencement date of the lease. The lease liability is initially and subsequently recognized based on the present value of its future lease payments. Variable payments are included in the future lease payments when those variable payments depend on an index or a rate. CASA generally does not have access to the rate implicit in the lease and, therefore, CASA utilizes a risk-free rate as the discount rate at the lease commencement date for all classes of underlying assets. The ROU asset is subsequently measured throughout the lease term at the amount of the remeasured lease liability (i.e., present value of the remaining lease payments), plus unamortized initial direct costs, plus (minus) any prepaid (accrued) lease payments, less the unamortized balance of lease incentives received, and any impairment recognized. Lease cost for lease payments is recognized on a straight-line basis over the lease term.

CASA has elected, for all underlying classes of assets, to not recognize ROU assets and lease liabilities for short-term leases that have a lease term of 12 months or less at lease commencement, and do not include an option to purchase the underlying asset that CASA is reasonably certain to exercise. CASA recognizes lease costs associated with short-term leases on a straight-line basis over the lease term.

### Net assets

The financial statements report net assets based upon the existence or absence of restrictions placed by its donors, as follows:

Net assets without donor restrictions — Net assets without donor restrictions are resources available to support operations. The only limits on the use of these net assets are the broad limits resulting from the nature of CASA, the environment in which it operates, the purposes specified in its corporate documents and its application for tax-exempt status, and any limits resulting from contractual agreements with creditors and others that are entered into in the course of its operations.

### NOTES TO FINANCIAL STATEMENTS

### Note 2. SUMMARY OF SIGNIFICANT ACCOUNTING POLICIES (continued)

Net assets with donor restrictions – Net assets with donor restrictions are resources that are restricted by a donor for use for a particular purpose or in a particular future period. Some donor-imposed restrictions are temporary in nature, and the restriction will expire when the resources are used in accordance with the donor's instructions or when the stipulated time has passed. Other donor-imposed restrictions are perpetual in nature; CASA must continue to use the resources in accordance with the donor's restrictions.

### Revenue recognition

### Contributions and private grants

Contributions are recognized when cash, securities or other assets, an unconditional promise to give, or a notification of a beneficial interest is received. Conditional promises to give, that is, those with a measurable performance or other barrier, and a right of return, are not recognized until the conditions on which they depend have been substantially met.

### Government grants

Government grants are recognized when the qualifying costs are incurred for costreimbursement grants or contracts, or when a unit of service is provided for performance grants.

### Fundraising events

Revenue from fundraising events is recognized when the performance obligation of providing the event is met. The performance obligation of conducting the events is simultaneously received and consumed by the attendees; therefore, the revenue is recognized when the event occurs. Upon receipt of a prepayment from a registrant, CASA recognizes a contract liability in the amount of the prepayment for its performance obligation to provide the event in the future. Due to the nature and timing of the performance and/or transfer of services, certain contract liabilities at June 30 of each year are recognized in the following year.

### NOTES TO FINANCIAL STATEMENTS

### Note 2. SUMMARY OF SIGNIFICANT ACCOUNTING POLICIES (continued)

### Donated goods and services

A significant portion of CASA's functions are conducted by unpaid officers, Board members, and volunteers. The value of this contributed time is not reflected in the accompanying financial statements since it does not meet the criteria necessary for recognition under U.S. GAAP. GAAP allows recognition of contributed services only if (a) the services create or enhance nonfinancial assets, or (b) the services would have been purchased if not provided by contribution, require specialized skills, and are provided by individuals possessing those skills.

Donated goods, services and use of facilities consisted of the following at June 30:

	<u>2023</u>	<u>2022</u>
Consulting services	\$ 66,650	\$ -
Office space	7,800	7,800
Auction items	-	12,374
Advertising	3,118	8,372
Other	2,783	2,947
Total	\$ 80,351	\$ 31,493

CASA recognized donated goods, services and use of facilities within public support for consulting services, office space, auction items, advertising and other. Unless otherwise noted, donated goods, services and use of facilities did not have donor-imposed restrictions.

Donated goods, services and use of facilities were used toward program, fundraising events and general and administrative costs. Donated professional services are recorded at the respective fair values of the services received. Donated goods are recorded at fair value at the date of donation and as expenses when placed in service or distributed. Donated use of facilities is reported as a contribution and as an expense at the estimated fair value of similar space for rent under similar conditions. If the use of the space is promised unconditionally for a period greater than one year, the amount is reported as a contribution and an unconditional promise to give at the date of the gift, and the expense is reported over the term of use.

### NOTES TO FINANCIAL STATEMENTS

### Note 2. SUMMARY OF SIGNIFICANT ACCOUNTING POLICIES (concluded)

### Functional allocation of expenses

The costs of providing various programs and other activities have been summarized on a functional basis in the accompanying statement of activities and changes in net assets and in the statement of functional expenses. Accordingly, certain costs have been allocated among program services, supporting activities, and fundraising as benefited.

### **Advertising costs**

CASA charges advertising costs to operating expenses as incurred.

### Financial instruments and credit risk

Deposit concentration risk is managed by placing cash and cash equivalents with financial institutions believed to be creditworthy. At times, amounts on deposit may exceed insured limits or include uninsured investments. To date, no losses have been experienced in any of these accounts. Credit risk associated with receivables is considered to be limited due to high historical collection rates and because substantial portions of the outstanding amounts are due from governmental agencies and entities supportive of CASA's mission.

#### Income taxes

CASA is a not-for-profit organization exempt from income tax under Section 501(c)(3) of the Internal Revenue Code and is classified as other than a private foundation. However, certain unrelated business income is subject to federal taxation. For the year ended June 30, 2023, there was no liability for tax on unrelated business income. Accordingly, no provision for federal income tax has been recorded in the accompanying financial statements.

CASA is no longer subject to income tax examinations by U.S. Federal or State tax authorities for tax years before 2019.

### Subsequent events

CASA has evaluated subsequent events through November 6, 2023, the date which the financial statements were available to be issued and has not evaluated subsequent events after that date. No subsequent events were identified that would require disclosure in the financial statements for the year ended June 30, 2023.

### NOTES TO FINANCIAL STATEMENTS

## Note 3. LIQUIDITY AND AVAILABILITY

Financial assets available for general expenditure, that is, without donor or other restrictions limiting their use within one year of June 30 are:

·	<u>2023</u>	<u>2022</u>
Financial assets:		
Cash and cash equivalents	\$ 3,261,655	\$ 3,727,198
Investments	3,045,290	2,298,349
Sponsorship receivable	18,235	10,025
Grants receivable	185,866	174,234
Pledges receivable	291,400	224,698
Total financial assets	6,802,446	6,434,504
Less financial assets held to meet donor-imposed restrictions:		
Purpose-restricted net assets	(109,764)	(139,342)
Pledges receivable	(291,400)	(224,698)
Donor-restricted endowment funds	(1,007,411)	(894,175)
Amount available for general expenditures within		
one year	<u>\$ 5,393,871</u>	<u>\$ 5,176,289</u>

CASA's endowment funds consist of donor-restricted endowments. Income from donor-restricted endowments is available for general use and could be made available if necessary. Donor-restricted endowment funds are not available for general expenditure.

### NOTES TO FINANCIAL STATEMENTS

### Note 4. INVESTMENTS AND FAIR VALUE MEASUREMENT

The FASB defines fair value as the price that would be received for an asset or paid to transfer a liability (an exit price) in CASA'S principal or most advantageous market in an orderly transaction between market participants on the measurement date.

The standard establishes a fair value hierarchy which requires CASA to maximize the use of observable inputs and minimize the use of unobservable inputs when measuring fair value. The standard describes three levels of inputs that may be used to measure fair value:

Level 1: Quoted prices (unadjusted) for identical assets or liabilities in active markets that CASA has the ability to access as of the measurement date.

Level 2: Significant other observable inputs other than Level 1 prices such as quoted prices for similar assets or liabilities, quoted prices in markets that are not active, or other inputs that are observable or can be corroborated by observable market data.

Level 3: Significant unobservable inputs that reflect CASA's own assumptions about the assumptions that market participants would use in pricing an asset or liability.

In many cases, a valuation technique used to measure fair value includes inputs from multiple levels of the fair value hierarchy. The lowest level of significant input determines the placement of the entire fair value measurement in the hierarchy.

Investments measured at fair value at June 30 are summarized below:

	Fair			
June 30, 2023	<u>Value</u>	(Level 1)	(Level 2)	(Level 3)
Valued on a recurring basis				
Investment cash	\$ 103,009	\$ 103,009	\$ -	\$ -
US equities	721,966	721,966	-	-
International equities	264,686	264,686	-	-
Fixed income	1,710,993	1,710,993	-	-
Other investments	<u>244,636</u>	244,636		
Total investments	\$ 3,045,290	\$ 3,045,290	<u>\$</u>	<u>\$</u>

## NOTES TO FINANCIAL STATEMENTS

## Note 4. INVESTMENTS AND FAIR VALUE MEASUREMENT (concluded)

	Fair			
June 30, 2022	<u>Value</u>	(Level 1)	(Level 2)	(Level 3)
Valued on a recurring basis				
Investment cash	\$ 93,824	\$ 93,824	\$ -	\$ -
US equities	608,890	608,890	-	_
International equities	177,636	177,636	-	-
Fixed income	1,254,322	1,254,322	-	-
Other investments	163,677	<u>163,677</u>	<u> </u>	
Total investments	\$ 2,298,349	\$ 2,298,349	<u>\$</u>	<u>\$</u>

Fair values of Level 1 investments are determined by reference to quoted market prices and other relevant information generated by market transactions.

Generally accepted accounting principles require disclosure of an estimate of fair value of certain financial instruments. CASA's significant financial instruments are cash and other short-term assets and liabilities. For these financial instruments, carrying values approximate fair value.

### **Note 5. PLEDGES RECEIVABLE**

Pledges receivable were as follows at June 30:

200802 20007 1000 1100 1100 1100 1100 1100 1	<u>2023</u>	<u>2022</u>
Promises to give expected to be collected in		
Less than one year	\$ 165,150	\$ 181,195
One to five years	126,250	77,301
	291,400	258,496
Less discount to present value	(10,926)	(2,501)
Less allowance for uncollectible pledges	(14,571)	(31,297)
Net pledges receivable	\$ 265,903	\$ 224,698

### NOTES TO FINANCIAL STATEMENTS

## Note 5. PLEDGES RECEIVABLE (concluded)

Pledges receivable are reported at their fair value, which is estimated as the present value of expected future cash inflows on a non-recurring basis. At June 30, 2023, a discount rate of 3% was considered to determine net present value. As discussed in Note 4, the valuation technique used by CASA is a level 3 measure because there are no observable market transactions.

# **Note 6. PROPERTY AND EQUIPMENT**

Property and equipment are stated at cost and were as follows at June 30:

	<u>2023</u>	<u>2022</u>
Buildings and improvements	\$ 1,418,855	\$ 1,394,343
Furniture, equipment and software	279,916	262,127
	1,698,771	1,656,470
Less accumulated depreciation	683,613	599,530
Property and equipment, net	\$ 1,015,158	\$ 1,056,940

### **Note 7. NET ASSETS WITH DONOR RESTRICTIONS**

Net assets with donor restrictions are available for the following purposes or periods at June 30:

at varie 50.		2022	2022
		<u>2023</u>	<u>2022</u>
Time			
Portion of perpetual endowment funds subject			
to time restriction under the Uniform Prudent			
Management of Institutional Funds Act			
(UPMIFA)	\$	322,789	\$ 209,542
Pledges receivable		291,400	224,698
Restricted for		·	
Training and community relations		62,068	-
CRM system		25,506	52,816
Language bank		21,340	24,000
Generator		980	1,117
Leadership coaching program		-	46,550
Fiscal year 2023 operations		-	15,000
Endowment restricted in perpetuity		684,492	684,492
Total	\$ :	1,408,575	\$ 1,258,215

### NOTES TO FINANCIAL STATEMENTS

## **Note 8. ENDOWMENT FUNDS AND NET ASSETS**

CASA adheres to the Other Presentation Matters section of the Presentation of Financial Statements for Not-for-Profit Organizations in accordance with U.S. GAAP. U.S. GAAP provides guidance on the net asset classification of donor-restricted endowment funds for a non-profit organization that is subject to an enacted version of the Uniform Prudent Management of Institutional Funds Act (UPMIFA). U.S. GAAP also requires additional disclosures about an organization's endowment funds (both donor-restricted endowment funds and board-designated endowment funds), whether or not the organization is subject to UPMIFA.

The State of New Hampshire enacted UPMIFA effective July 1, 2008, the provisions of which apply to endowment funds existing on or established after that date. CASA adopted these provisions for the year ended June 30, 2009.

CASA's endowment is comprised of five named funds and includes donor-restricted endowment funds. As required by GAAP, net assets associated with endowment funds, including any funds designated by the Board of Directors to function as endowments, are classified and reported based on the existence or absence of donor-imposed restrictions.

The Board of Directors of CASA has interpreted UPMIFA as allowing CASA to appropriate for expenditure or accumulate as much of an endowment fund as CASA determines to be prudent for the uses, benefits, purposes and duration for which the endowment fund is established, subject to the intent of the donor as expressed in the gift instrument.

The original gift is defined by CASA as (a) the original value of gifts donated to the donor-restricted endowment, (b) the original value of any subsequent gifts to donor-restricted endowment, and (c) accumulations to donor-restricted endowment made in accordance with the direction of the applicable donor gift instrument at the time the accumulation is added to the fund.

Investment Return Objectives, Risk Parameters and Strategies

CASA has adopted an investment policy, approved by the Board of Directors, to create a balanced portfolio among several asset classes managing moderate levels of return with moderate levels of risk, while exceeding long-term inflation. Given CASA has no immediate intention of appropriating any assets for expenditure, there is currently no spending policy in place for the year ended June 30, 2023. However, management is currently in the process of establishing a spending policy that will be in accordance with UPMIFA. During this process, CASA will consider the following

## NOTES TO FINANCIAL STATEMENTS

# **Note 8. ENDOWMENT FUNDS AND NET ASSETS (continued)**

factors in making a determination to appropriate or accumulate donor-restricted endowment funds: (1) the duration and preservation of the various funds, (2) the purposes of the donor-restricted endowment funds, (3) general economic conditions, (4) the possible effect of inflation and deflation, (5) the expected total return from income and the appreciation of investments, (6) other resources of CASA and (7) the investment policies of CASA.

Endowment net assets composition by type of fund were as follows:

	Without Donor Restrictions	With Donor Restrictions	<u>Total</u>
June 30, 2023			
Donor-restricted endowment funds	<u>\$</u>	<u>\$ 1,007,411</u>	<u>\$ 1,007,411</u>
June 30, 2022	Without Donor Restrictions	With Donor Restrictions	<u>Total</u>
Donor-restricted endowment funds	<u>\$</u>	<u>\$ 894,175</u>	<u>\$ 894,175</u>

# NOTES TO FINANCIAL STATEMENTS

# Note 8. ENDOWMENT FUNDS AND NET ASSETS (continued)

Endowment net assets were as follows:

June 30, 2023	Without Donor Restrictions	With Donor Restrictions	<u>Total</u>
Investments, beginning of year	\$ -	\$ 894,175	\$ 894,175
Net investment income Unrealized gain Realized loss	- -	9,120 109,221 (5,105)	9,120 109,221 (5,105)
Total investment income		113,236	113,236
Investments, end of year	<u>\$</u>	\$ 1,007,411	\$ 1,007,411
June 30, 2022	Without Donor Restrictions	With Donor Restrictions	<u>Total</u>
Investments, beginning of year	\$ -	\$ 1,016,649	\$ 1,016,649
Net investment income Unrealized loss Realized gain	- - -	20,090 (303,336) 130,843	20,090 (303,336) 130,843
Total investment loss	-	(152,403)	(152,403)
Contributions		29,929	29,929
Investments, end of year	<u>\$</u>	<u>\$ 894,175</u>	<u>\$ 894,175</u>

### NOTES TO FINANCIAL STATEMENTS

## Note 8. ENDOWMENT FUNDS AND NET ASSETS (concluded)

In a prior year, CASA created a donor-restricted endowment fund named in memory of one of CASA's strongest supporters, Mr. John Zahr. While the endowment principal will be permanently invested, the income from the endowment may be used to support the general operations of CASA, unless otherwise stated by the donor. Through the donor-restricted endowment fund, donors who feel compelled to leave a legacy gift or otherwise invest in CASA's future will now have that opportunity.

### **Note 9. OPERATING LEASE COMMITMENTS**

CASA has operating lease agreements for various office spaces in Laconia, Dover Claremont, Berlin, and Keene, New Hampshire. In July 2020, CASA entered into a 5-year operating lease agreement in Dover expiring June 2025 with monthly payments of \$1,042, increased for utility costs each year. In November 2020, CASA entered into a 5-year operating lease agreement in Keene expiring October 2025 with monthly payments of \$940, increased each year by 2%. In May 2023, CASA entered into a 5-year operating lease agreement in Laconia expiring April 2028 with monthly payments of \$1,957, increased each year by 3%. The operating lease agreement in Claremont is rented on a month-to-month basis at \$440 per month. The operating lease agreement for Berlin automatically renews each year at \$500 per month.

Noncash investing and financial activities related to these operating leases includes a lease asset obtained in exchange for lease liabilities of \$168,010.

There is currently no rent requirement other than utilities for CASA's Colebrook office. The estimated fair value of the monthly rental for this space is \$7,800.

### NOTES TO FINANCIAL STATEMENTS

## Note 9. OPERATING LEASE COMMITMENTS (concluded)

Future payments due under the operating leases are as follows:

Year ending June 30,	Amount
2024	\$ 40,482
2025	41,419
2026	28,950
2027	25,790
2028	22,524
Total lease payments	159,165
Imputed interest	(10,213)
Present value of lease liability	\$ 148,952

For the years ended June 30, 2023 and 2022, lease expenses were \$66,322 and \$64,937, respectively.

## Note 10. RETIREMENT PLAN

CASA has a defined contribution plan covering all eligible employees. During the year ended June 30, 2023, CASA approved plan contributions up to 2% of eligible employees' salary. For the years ended June 30, 2023 and 2022, CASA contributed \$26,492 and \$7,436, respectively.

### **Note 11. COMMITMENTS AND CONTINGENCIES**

CASA has entered into grant agreements that are recognized when qualifying costs are incurred for cost-reimbursement grants or when a unit of service is provided for performance grants. Revenue from government agencies is subject to review by grantor agencies. The review could result in the disallowance of expenditures under the terms of the grants or reductions of future grant awards.

## NOTES TO FINANCIAL STATEMENTS

# **Note 12. RELATED PARTY TRANSACTION**

CASA has purchased consulting services from a partnership owned by a family member of CASA's officer. During the years ended June 30, 2023 and 2022, there was \$125,700 and \$20,736 in consulting expenses, of which \$66,650 and \$0 was donated, respectively.

# **APPLICATION: DOVER CDBG FY25**

APPLICANT INFORMATION			
Organization Behavioral Health and Developmenta	al Services o	f Strafford County, Inc. d/b/a Community Partners	
Name of Program or Project Rental Assistance			
Name of Executive Director Christopher Kozak			
Mailing Address 113 Crosby Road – Suite 1, Dover, NH 03820  Physical Address 113 Crosby Road – Suite 1, Dover, NH 03820			
Contact Person Elizabeth Fourar-Laidi	Contact Person Elizabeth Fourar-Laidi Phone 603-516-9321		
E-Mail eflaidi@communitypartnersnh.org Website www.communitypartnersnh.org			
Please Identify the Type of Organization Applying	g for Funds	(Note: More than one may apply)	
		horized under 570.201(o) Unit of	
Faith-based Organization Institution of Higher Education		Higher Education	
Other (Explain):			
Tax ID # 02-0366120			
SAM UEI # F6H7M3LQKZP4 SAM Expiration Date 11/05/24			

## **ACTIVITY or PROJECT INFORMATION**

### **ACTIVITY OR PROJECT INFORMATION**

Amount of Dover CDBG funds requested for activity/project: \$ \$5,000

Provide a <u>very brief</u> summary of the <u>activity</u> or <u>project</u> for which the funds are requested. Keep responses to one or two sentences (i.e. After School Care for K-4<sup>th</sup> grade students. Repair of homeless shelter roof.)

Community Partners is requesting CDBG funds to provide rental assistance including security deposits, and first month's rent assistance for individuals and families in Dover with mental illness or a developmental disability who are in threat of becoming homeless. This population is low-to-moderate income and often deals with mental illness or developmental disability. The goal of this program is to aid the target population in obtaining and maintaining permanent housing in Dover.

#### **PROJECT LOCATION**

Location(s) where services will be provided or physical improvements will be made. Community Partners main office: 113 Crosby Road, Dover, NH 03820

BENEFICIARIES
Beneficiary type: (e.g. Homeless Individuals, Low-Income Households, etc.) Homeless, disabled or mental health issues, low-to-moderate income households
Beneficiaries:  For FY 2025 (7/1/2024 – 6/30/2025) please provide the <i>estimated</i> number of unduplicated Dover beneficiaries that will benefit from this CDBG funded activity or project, not necessarily your entire client population (Note: these numbers will be monitored during the funding year): 4-6
For FY 2023 (7/1/2022 – 6/30/2023) please provide the number of unduplicated Dover beneficiaries that benefited from this activity or program, not necessarily your entire client population: 5
Were Dover CDBG funds used to fund this activity or project in FY 2024 (7/1/2023 – 6/30/2024): N/A  If so, how much?

CLIENT POPULATION				
Does your organization have criteria/protocols in place that are used to determine when clients will or will not receive assistance for this program or activity?:X Yes No				
If yes, are the criteria/protocols in writing?:	X Yes	No		

### NARRATIVE - PUBLIC SERVICE ACTIVITY OR PROGRAM ONLY

Please provide a detailed description for the proposed <u>activity</u> (not the organization). This section should describe the use of funds, why the funds are needed and how the funds will ultimately benefit Dover low-moderate income individuals. CDBG funds are critical in financing Community Partners' rental assistance services which affect low-to-moderate income households. Funds will be used to assist households in danger of losing housing and those who may need to find new housing. This may take the form of rental assistance, first month's rent and/or security deposits. Funds are needed for these households who may have lost jobs or experienced a health crisis preventing them from paying these bills. The funds will help Dover residents in need to stay in their homes, preventing the homelessness of an individual or a family with children and taking financial pressure off the city's welfare department. Funds may be distributed unevenly throughout the year as they are disbursed as the need arises.

These funds will be administered through the Behavioral Health Adult Services and Developmental Services Case Management. The former works with individuals with severe and persistent mental illness who may need assistance in managing their daily lives. Services provided in this program include budgeting and financial management including Representative Payee services if needed; nutrition planning and grocery shopping; vocational services and supports; social skills; supportive counseling; medication monitoring; home care and other life skills; and benefits planning.

Many of the clients in Behavioral Health Adult Services receive assistance with housing-related issues including help with negotiation and communication with landlords, help with arranging seasonal payment plans to offset utility increases during the winter months, or education and guidance on appropriate tenant behavior (such as making timely rent payments and keeping the apartment clean).

The Developmental Services Case Management program works with adults and parents of children with developmental disabilities, helping them to manage and coordinate benefits; residential and day programs and activities; and connecting them to mainstream resources. For individuals living independently, Case Managers will advocate for Community Support Services which assist them with cleaning, shopping, budgeting, and other independent living skills.

All program participants will receive vocational assessments. If employment is a viable option, they will work with vocational staff and Vocational Rehabilitation to find and secure a job. Vocational staff will assist with job development, job placement, and job coaching; and individuals with mental illness will utilize Supported Employment, an evidence-based practice currently in use at community mental health centers throughout the state.

In addition to employment, program participants will be required to apply for benefits. Their case manager will assist them with determining what benefits they are eligible to receive and will facilitate the application process. These resources may include, but are not limited to, Section 8, Fuel Assistance, Social Security Disability, Medicaid, TANF, and food stamps. Community Partners regularly makes coordinated referrals to the Dover Adult Learning Center, Community Action Partnership of Strafford County, and Goodwin Community Health Center, and can make referrals for education, child-care/parenting, and health programs.

The Agency staff has a positive relationship with the area homeless shelters and city welfare offices, and there is open communication regarding clients who may benefit from CDBG funds. The program continues to be a valuable source of financial support for people who need assistance in obtaining permanent housing. When one lacks safe and affordable housing, the experience has a significant impact on their mental and emotional health. Community Partners' Dover CDBG program helps to ensure that a vulnerable population will be at less risk.

Community Partners is grateful for the long-standing CDBG support of its Dover program, dating back to 2003. With CDBG funding, Community Partners has been able to effect great positive change for our homeless consumers and those at risk of homelessness in Dover. Over the past 20 years, our Dover CDBG program has impacted over 500 individuals, aiding them in securing permanent and affordable housing. We hope that we will be able to continue this important work in FY2025 with CDBG support.

Description of Need: CDBG dollars are critical in financing Community Partners' rental assistance services. The majority of our consumers are in the low to very low-income bracket, and many struggle to find decent, affordable housing for themselves or their family. The need for more affordable housing in Strafford County and Dover, NH is well documented. The 2022 New Hampshire Housing Finance Authority Residential Rental Cost Survey found that the median rent for a two-bedroom apartment, necessary for a family, was \$1,764, an increase of 11.4% over last year for the state, and a 37% increase for Strafford County. According to the Cost Survey data, this is the seventh year there has been an increase in the median gross rent for a two-bedroom apartment in Strafford County. Increased rental rates, coupled with only a .6% vacancy rate, have converged to make affordable housing nearly impossible for vulnerable populations in our county. A vacancy rate of 4 to 5% is considered a balanced market for supply and demand. Income level in Strafford County required to afford a two-bedroom apartment is \$64,500. This is 124% of the renter household median income. Thus, only 12% of two-bedroom units in New Hampshire are affordable to median income households. Figures are not available for low to very low-income families.

When affordable housing is not available, many are forced into homelessness. According to the 2022 latest annual New Hampshire Coalition to End Homelessness report, the overall number of homeless people in New Hampshire had remained approximately the same as the previous year. This statistic coupled with a decrease in median household income, an increase in gross rent and a reduced vacancy rate paints a concerning picture for the homeless of Strafford County.

Even in a better economic climate, the affordability of permanent housing is a constant struggle for the clients served by Community Partners. Most of these individuals are reliant on Social Security Disability benefits as many are unable to work due to their disability. In 2023, the average monthly disability benefit was \$1,400; this is barely enough to keep an individual above the poverty level (Social Security Administration) and not enough to cover even the rent portion of their expenses. Individuals and families who are chronically homeless typically have complex and long-term health conditions, such as mental illness, substance use disorders, or physical disabilities. Once they become homeless, they may experience longer or repeated episodes of homelessness and have an increased difficulty returning to stable, long-term housing. Per an Easter Seals report, this population which usually experiences chronic homelessness has increased by 52%, with 40% of those estimated to have a disability. The ever-increasing and staggering costs of an apartment can, oftentimes, exacerbate symptoms of mental illness and lead to further distress for people with disabilities. Providing a specialized funding stream for the populations that Community Partners serves alleviates the burden on City Welfare, leaving those funds for the general public, more of whom are finding they need assistance in this current economy.

Community Partners' CDBG program will work to ensure that our Dover consumers are placed in sustainable, long-term housing. Consumers will work with Case Mangers to establish realistic housing goals, and secure placement in affordable housing utilizing CDBG funded rental assistance, security deposits and/or first month's rental payments to help establish themselves in their new residence. Consumers at risk of homelessness will be given the support needed to prevent eviction.

#### NARRATIVE - PUBLIC FACILITY ACTIVITY OR PROJECT ONLY

Please provide the following information for the proposed project (not the organization):

Describe the nature of the project:

Describe how the project will ultimately benefit Dover low/moderate income individuals or Dover presumed benefit populations :

Proposed project starting date:

Proposed project completion date:

Provide a total project cost broken down by major phases of the project (purchase property, clearing & grading, foundation, building construction, etc.):

Note: Written estimates, <u>based upon the information provided above</u>, are required and must be submitted with this application. Estimates must be prepared by qualified individuals/companies. Please include three estimates.

Performance C	OUTCOME MEASURES
Provide the <u>outcomes</u> proposed & the <u>method of measure</u>	ement. You may list multiple outcomes.
Outcome	Measurement
Example 1: Decrease in number of "latch-key kids" Example 2: Decreased dependence on emergency care facilities for non-emergency care of low/mod adults	Example 1: # of children who participate in afterschool program  Example 2: Increase in number of low/mod income residents that seek care from health program.
Decrease the number of people with mental illness or a disability at risk for homelessness	Number of people/families helped to retain their homes

### **DESCRIPTION OF ORGANIZATION**

Please provide a description for the organization or agency that is undertaking the activity or project.

Please provide a description for the organization or agency that is undertaking the activity or project.

Community Partners has been in operation since September of 1982 as the Area Agency for Developmental Services in Strafford County. In 2001, we were also designated by the State of New Hampshire as the Community Health Center; and the ServiceLink location for Strafford County. In 2018 we began providing case management for the Choices for Independence waiver program.

The organization is overseen by the Board of Directors and executive officers with directors and managers in each department. The agency is currently reviewing and updating the five-year strategic plan with the intention of increasing the efficient delivery and quality of its programming. This agency-wide examination has already proven to be valuable in developing innovative programming to our clients and their families.

Our mission is to connect our clients and their families to the opportunities and possibilities for full participation in their communities. This feeds our vision to serve those who experience emotional distress, mental Illnesses, substance use disorders, developmental disabilities, chronic health needs, acquired brain disorder, as well as those in need of information and referral to access long term supports and services. We strive to be an organization that consistently delivers

outstanding services and supports that are person-focused and dedicated to full participation in communities. We take leadership roles in educating our community network, families, and the public to reduce stigma and to increase self-determination and personal empowerment. We are committed to evidence-based and outcome-driven practices and invest in our staff to further professional development and foster an environment of innovation. Currently under a grant provide by SAMHSA, we have trained 717 community members (mostly in Dover and Dover schools) in Mental Health Awareness.

Behavioral Health Services include 24/7 crisis intervention services, group, individual and family therapy, youth and family services, community support programs for persons with severe and persistent illness, psychiatry, and medication monitoring. Developmental Services include case management; adult residential and day programs; community support services; and family support, including respite and transition planning, vocational supports, and nursing. Family Centered Early Supports and Services are also available for children from birth to age three with a developmental disability or delay and their families. The Partners in Health program is available for children with chronic health conditions.

Community Partners served over 4,663 individuals and families in Fiscal Year 2022; of this total, 1053 (23%) were Dover residents.

#### **AUDIT AND EVALUATION**

Does your organization have an annual CPA audit or other financial statement? Yes

If yes, please submit most recent audit or financial statements as an attachment to this application. Attached to email.

Is your organization evaluated by outside agencies or programs? Yes

If yes, please note the agency/program and how often the evaluation occurs. Community Partners is evaluated by the New Hampshire Bureau of Behavioral Health through quarterly billing reports, annual work plan submission, contractual outcomes and a formal re-approval process every five years; last completed and approved August 2021. The New Hampshire Bureau of Developmental Services requires monthly billing and attendance reports, strategic plan submission, and a formal re-designation process. In the past, this process occurred every five years, but it has recently shifted to an annual procedure. We are also required to achieve client outcomes for each funded program.

BOARD OF DIRECTORS					
Name	Residence (city/town)				
Wayne Goss	Dover, NH				
Anthony Demers	Newfields, NH				
Bryant Hardwick	Dover, NH				
Gary Gletow	Dover, NH				
Ken Muske	Portsmouth, NH				
Ann Landry	Dover, NH				
Kathleen Boisclair	E. Rochester NH				
Kristine Baber	Dover, NH				
Judge Daniel Cappiello	Barrington, NH				
Tracy Hayes	Middleton, NH				
Sharon Reynolds	Dover, NH				
Phillip Vancelette	Rochester, NH				
Mark Santoski	Dover, NH				
Margaret Wallace	Dover, NH				
Danielle Pomeroy	Dover, NH				

# **BUDGET: ACTIVITY or PROJECT**

Use box 1 or 2 below to provide a budget for the proposed activity or project. Include all proposed expenses. Note: Documentation must be kept that clearly tracks the use of the CDBG funds for the requested activities.

1. Public Services			42,127	
	Α	В	A + B Total Proposed Budget	
	Dover CDBG Funds Requested	Other Funding*		
Office Supplies				
Utilities				
Repairs/Maintenance				
Travel				
Salaries (List relevant positions)				
Other: Rental Assistance, First Month and Security Deposits	4,400	4,400	8,800	
Administrative Overhead - Staff time to work with Clients, Accounting staff to keep records and budget submissions (12%)	600	600	1,200	
TOTAL PROPOSED BUDGET:	5,000	5,000	10,000	

2. Public Facilities	Mary Land Control of the State of Control		Market Committee of the
	A	В	A + B
	Dover CDBG Funds Requested	Other Funding*	Total Proposed Budget
<i>Hard Costs</i> <u>Note</u> : Federal wage rates may reflect Davis Bacon wage rates estimates.	y apply for some projects. App	plicants are encouraged to o	btain estimates that
Construction			
Other (list)			
Total Hard Costs			
Soft Costs			
Acquisition			
Appraisals			
Design/Engineering			
Other(list):			
Total Soft Costs			
TOTAL PROPOSED BUDGET:			

\* Use the following table (*Activity or Project Funding Sources*) to identify other funding sources that will be used for this specific activity or project.

#### **ACTIVITY OR PROJECT FUNDING SOURCES**

**Other Funding Sources** - please indicate the source and amount of other funding committed, pending or proposed that will be used *for this activity or project*.. Do not include Dover CDBG amount requested.

Funding Source (Name(s) of funding source(s))		ed, Pending or I Amount (\$):	Total Amount (\$)	Explanation
	Committed:			
Federal:	Pending:			
	Proposed:	ÿ.		
	Committed:			
State:	Pending:			
	Proposed:			
	Committed:			
Local:	Pending:			
	Proposed:			
	Committed:			
Private:	Pending:			
	Proposed:			
	Committed:			
Portsmouth CDBG:	Pending:			
	Proposed:			
	Committed:			Application
Rochester CDBG:	Pending:		5,000	Submitted
	Proposed:	5,000		
	Committed:			
Other:	Pending:			
	Proposed:			
	Committed:			Waiting on
Total:	Pending:		5,000	Application Decision
	Proposed:	5,000		20001011

**Organizational Commitment**: For <u>public facility projects</u> (building addition, new roof, replacement windows, etc.) – indicate the amount of funds that the organization will be contributing <u>to the project</u>.

Funding Source	Committed, Pending or Proposed	Explanation
(Name of Parent Organization)	Amount (\$)	

	Committed		
	Pending		
	Proposed		
Total:		•	

# **BUDGET: ORGANIZATION**

Please provide a breakdown of your <u>organization's</u> overall annual budget. Please indicate the dates of your budget period, i.e. July 1 to June 30 or January 1 to December 31.

Budget Period: from 7/1/23 to 6/30/24	Current Year	Next Year (projected)
REVENUES		
Federal Funds	2,935,078	2,935,078
State Funds	34,733,008	34,733,008
Foundations/Private Contributions	1,173,348	1,174,348
United Way	1,000	1,000
Fundraising or other income	0	0
Other (describe) Program Fees, Comm. Ins.	4,870,916	4,870,916
Community Dev. Block Grant (include anticipated request)	0	10,000
TOTAL REVENUE	43,713,350	43,723,350
EXPENSES		
Salaries	19,359,063	19,359,063
Fringe Benefits	5,390,154	5,390,154
Supplies (include printing/copying)	290,503	290,503
Travel	653,540	653,540
Training	173,202	173,202
Communications	427,105	427,105
Audit	90,000	90,000
Property Maintenance	406,103	406,103
Service Contracts	1,745,000	1,745,000
Construction Supplies/Materials	90,800	90,800
Other (describe) Legal, Professional, Occupancy, Insurance, Client Treatment Svcs, Rental and Security Deposit Assistance	15,087,880	15,097,880
TOTAL EXPENSES	43,713,350	43,723,350
NET (Income - Expenses)	0	0

## ORGANIZATION: SCHEDULE OF EXPENDITURES OF FEDERAL AWARDS

	Federal Grantor/Pass- Through Grantor/Program or Cluster Title	Federal CDFA Number	Pass-Through Entity's Identifying Number	Passed Through to Subrecipient	Total Federal Expenditures
ProHealth NH	NH DHHS	93.243			
Cessation Breathe Well	NH Tobacco	93.305		\$	\$240,910
Dover CDBG	City of Dover	14.218		<u> </u>	\$1,955
Partners in Health (PIH)	Bureau of Developmental Services	93.667		\$	\$4,570
PIH - Camperships	Bureau of Developmental Services	93.667			\$37,878
Part C – ESS	Bureau of Developmental Services	84.181A		\$	\$2,467
art C – ESS – Autism Proposal	Bureau of Developmental Services	84.181			\$124,966
NH Rapid Response	NH DHHS	93.665		\$	\$21,714
MH Awareness Training	SAMHSA	93.243			\$34,207
Provider Relief Funding	US HHS Stimulus	93.498		\$	\$36,790
· · · · · · · · · · · · · · · · · · ·				<del> </del> .	
				\$	\$
	1				
				\$	\$
				\$	\$
Total Expenditure of Federal Awards				\$	\$560,407
NH Dept. of	[Agency Name]			\$	\$
	[Program Name]			7	
Total NH Dept. of	[Agency Name]			\$	\$
Total III Dept. of	[Agency Hume]				7
NH Dept. of	[Agency Name]	1		\$	\$
	[Program Name]				T
Total NH Dept. of	[Agency Name]			\$	\$
Total III Depti of	[/ igeney reame]			Υ	7
NH Dept. of	[Agency Name]			\$	\$
Titl Bept. of	[Program Name]			7	7
Total NH Dept. of	[Agency Name]			ċ	ė
тотагин Берт. ог	[Agency Name]			\$	\$
Local Assistance:	[Agency Name]			\$	\$
200017100101011001	[Program Name]			7	<del>-   '</del>
Total Local Assistance:	[Agency Name]			Ċ	ė
TOTAL LOCAL ASSISTANCE:	[Agency Name]			\$	\$
Total State and Local Awards				\$	\$
TOTAL FEDERAL, STATE, & LOCAL ASSISTANCE				\$	\$

SIGNATURE SIGNATURE	11/16/23
_ELIZABETH FOURAR-LAIDI	GRANT COORDINATOR

MISREPRESENTATIONS, INTENTIONAL OMISSIONS, OR CONCEALMENT OF MATERIAL FACTS.

I CERTIFY THAT THE INFORMATION CONTAINED IN THIS APPLICATION IS TRUE AND CORRECT AND THAT IT CONTAINS NO FALSIFICATIONS,

### FFATA Checklist (contracts \$30,000 and over)

The Federal Funding Accountability and Transparency Act (FFATA) require the Office of Management and Budget (OMB) to maintain a single, searchable website that contains information on all Federal spending awards. As part of this, the City of Dover's CDBG program requires all agencies that meet the following thresholds to report when the agencies:

- had a gross income, from all sources, over \$300,000 in the agency's previous tax year, and
- have been awarded \$30,000 and over.

To	Be Filled Out By Dover CDBG Staff
Award title descriptive of the funding action	
CFDA program number for grant	14.218
Program source	CDBG
Amount of award	
	To Be Filled Out By Agency
Name of agency receiving award	
Address of the entity including:	
Place of performance including:	
Congressional district	
	1.
	2.
Total compensation and names of top five executives*	3.
CACCACT VOS	4.
	5.
DUNS number	
Central Contractors Registration (CCR) number**	
Must give total compensation and names of to More than 80% of annual gross revenues are nually, and (2) Compensation information is registration expires annually, grantees are required to wow do you get a DUNS number?	from the federal government, and those revenues are greater than \$25M not already available through reporting to the SEC. **Note: Because CCR

a valid DUNS number. DUNS numbers may be requested via the web at: http://fedgov.dnb.com/webform

**W	hat	is	a	CCR	and	how	do	vou	register?	j

CCR stands for Central Contractor Registration, which is the primary registrant database for the U.S. Federal Government. CCR collects, validates, stores, and disseminates data in support of agency acquisition missions. The link to information needed to register and become familiar with CCR is provided below. Registration information: http://www.ccr.gov/startregistration.aspx

Signature of Authorized Person Elizabeth Fourar-Laidi	11/16/23 Date
Grant Coordinator Title	





## CONSOLIDATED FINANCIAL STATEMENTS

and

SUPPLEMENTARY INFORMATION

June 30, 2022 and 2021

With Independent Auditor's Report



#### INDEPENDENT AUDITOR'S REPORT

Board of Directors
Behavioral Health & Developmental Services of Strafford County, Inc.
d/b/a Community Partners and Subsidiaries

#### **Opinion**

We have audited the accompanying consolidated financial statements of Behavioral Health & Developmental Services of Strafford County, Inc. d/b/a Community Partners and Subsidiaries (the Organization), which comprise the consolidated statements of financial position as of June 30, 2022 and 2021, and the related consolidated statements of activities, functional revenue and expenses without donor restrictions, and cash flows for the years then ended, and the related notes to the consolidated financial statements.

In our opinion, the consolidated financial statements referred to above present fairly, in all material respects, the consolidated financial position of the Organization as of June 30, 2022 and 2021, and the changes in their net assets and their cash flows for the years then ended in accordance with U.S. generally accepted accounting principles.

#### **Basis for Opinion**

We conducted our audits in accordance with U.S. generally accepted auditing standards. Our responsibilities under those standards are further described in the Auditor's Responsibilities for the Audit of the Consolidated Financial Statements section of our report. We are required to be independent of the Organization and to meet our other ethical responsibilities in accordance with the relevant ethical requirements relating to our audits. We believe that the audit evidence we have obtained is sufficient and appropriate to provide a basis for our audit opinion.

### Responsibilities of Management for the Consolidated Financial Statements

Management is responsible for the preparation and fair presentation of the consolidated financial statements in accordance with U.S. generally accepted accounting principles, and for the design, implementation and maintenance of internal control relevant to the preparation and fair presentation of consolidated financial statements that are free from material misstatement, whether due to fraud or error.

In preparing the consolidated financial statements, management is required to evaluate whether there are conditions or events, considered in the aggregate, that raise substantial doubt about the Organization's ability to continue as a going concern within one year after the date that the consolidated financial statements are available to be issued.

Board of Directors
Behavioral Health & Developmental Services of Strafford County, Inc.
d/b/a Community Partners and Subsidiaries
Page 2

# Auditor's Responsibilities for the Audit of the Consolidated Financial Statements

Our objectives are to obtain reasonable assurance about whether the consolidated financial statements as a whole are free from material misstatement, whether due to fraud or error, and to issue an auditor's report that includes our opinion. Reasonable assurance is a high level of assurance but is not absolute assurance and therefore is not a guarantee that an audit conducted in accordance with U.S. generally accepted auditing standards will always detect a material misstatement when it exists. The risk of not detecting a material misstatement resulting from fraud is higher than for one resulting from error, as fraud may involve collusion, forgery, intentional omissions, misrepresentations, or the override of internal control. Misstatements are considered material if there is a substantial likelihood that, individually or in the aggregate, they would influence the judgment made by a reasonable user based on the consolidated financial statements.

In performing an audit in accordance with U.S. generally accepted auditing standards, we:

- Exercise professional judgment and maintain professional skepticism throughout the audit.
- Identify and assess the risks of material misstatement of the consolidated financial statements, whether due to fraud or error, and design and perform audit procedures responsive to those risks. Such procedures include examining, on a test basis, evidence regarding the amounts and disclosures in the consolidated financial statements.
- Obtain an understanding of internal control relevant to the audit in order to design audit
  procedures that are appropriate in the circumstances, but not for the purpose of expressing an
  opinion on the effectiveness of the Organization's internal control. Accordingly, no such opinion
  is expressed.
- Evaluate the appropriateness of accounting policies used and the reasonableness of significant accounting estimates made by management, as well as evaluate the overall presentation of the consolidated financial statements.
- Conclude whether, in our judgment, there are conditions or events, considered in the aggregate, that raise substantial doubt about the Organization's ability to continue as a going concern for a reasonable period of time.

We are required to communicate with those charged with governance regarding, among other matters, the planned scope and timing of the audit, significant audit findings, and certain internal control related matters that we identified during the audit.

Board of Directors
Behavioral Health & Developmental Services of Strafford County, Inc.
d/b/a Community Partners and Subsidiaries
Page 3

## Report on Supplementary Information

Our audits were conducted for the purpose of forming an opinion on the consolidated financial statements as a whole. The consolidating statements of financial position and consolidating statements of activities are presented for purposes of additional analysis, rather than to present the financial position and changes in net assets of the individual entities and are not a required part of the consolidated financial statements. Such information is the responsibility of management and was derived from and relates directly to the underlying accounting and other records used to prepare the consolidated financial statements. The consolidated financial statements and certain additional procedures applied in the audits of the consolidated financial statements and certain additional procedures, including comparing and reconciling such information directly to the underlying accounting and other records used to prepare the consolidated financial statements or to the consolidated financial statements themselves, and other additional procedures in accordance with U.S. generally accepted auditing standards. In our opinion, the consolidating information is fairly stated in all material respects in relation to the consolidated financial statements as a whole.

Berry Dunn McNeil & Parker, LLC
Manchester, New Hampshire

November 3, 2022

## **Consolidated Statements of Financial Position**

## June 30, 2022 and 2021

	2022	<u>2021</u>				
ASSETS						
Cash and cash equivalents Restricted cash Accounts receivable, net Grants receivable Prepaid expenses Property and equipment, net	\$ 9,709,578 112,619 2,135,448 591,137 286,650 2,512,205	112,592				
Total assets	\$ <u>15,347,637</u>	\$ <u>13,059,759</u>				
LIABILITIES AND NET ASSETS						
Liabilities Accounts payable and accrued expenses Paycheck Protection Program (PPP) funding Estimated third-party liabilities Operating lease payable Loan fund Notes payable  Total liabilities	\$ 2,105,943 - 1,757,667 120,634 89,656 459,039 4,532,939	\$ 2,055,823 3,375,000 1,206,028 98,894 89,629 553,729 7,379,103				
Net assets Without donor restrictions With donor restrictions	10,742,284 <u>72,414</u>	5,600,644 80,012				
Total net assets  Total liabilities and net assets	10,814,698 \$15,347,637	5,680,656 \$13,059,759				

## **Consolidated Statements of Activities**

# Years Ended June 30, 2022 and 2021

	<u>2022</u>	<u>2021</u>
Changes in net assets without donor restrictions		
Public support and revenue Medicaid revenue Medicare revenue Client resources Contract revenue Grant income Interest income Other program revenue Public support	\$38,225,994 318,134 2,165,275 3,684,935 3,516,082 17,435	3,014,955 2,369,938 21,309 44,650 125,308
Other revenue	113,459	921,198
Total public support and revenue	51,548,961	43,404,407
Net assets released from restrictions	30,932	59,689
Total public support, revenue, and releases	<u>51,579,893</u>	<u>43,464,096</u>
Expenses Program services Case management Day programs and community support Early support services and youth and family Family support Residential services Consolidated services Adult services Emergency services Other	1,197,952 4,790,969 4,786,014 639,592 17,572,714 5,270,513 3,065,530 856,877 4,206,251	1,107,522 4,770,513 4,555,661 646,820 14,833,402 4,621,721 2,601,108 679,164 4,279,398
Total program expenses	42,386,412	38,095,309
Supporting services General management Total expenses	<u>4,051,841</u> 46,438,253	<u>3,786,813</u> 41,882,122
Change in net assets without donor restrictions	5,141,640	1,581,974
Changes in net assets with donor restrictions Grants and contributions Net assets released from restrictions	23,334 (30,932)	37,953 (59,689)
Change in net assets with donor restrictions	<u>(7,598</u> )	(21,736)
Change in net assets	5,134,042	1,560,238
Net assets, beginning of year	<u>5,680,656</u>	4,120,418
Net assets, end of year	\$ <u>10,814,698</u>	\$ <u>5,680,656</u>

The accompanying notes are an integral part of these consolidated financial statements.

# **Consolidated Statement of Functional Revenue and Expenses Without Donor Restrictions**

# Year Ended June 30, 2022

	Case Management	Day Programs and Community Support	Early Support Services and Youth and Family	Family Support	Residential Services	Consolidated Services	Adult Services	Emergency Services	Other	Total Program	General Management	Total
Public support and revenue												
Medicaid revenue	\$ 862,564	\$ 3,706,450	\$ 4,867,194	\$ 326,431	\$ 18,494,871	\$ 5,755,660	\$ 3,526,680	\$ 97,652	\$ 588,492	\$ 38,225,994	\$ -	\$ 38,225,994
Medicare revenue	· · · · · · · · · · · · · · · · · · ·	42,089	- · · · · -	=	-	· · · · · · · · · · · · · · · · · · ·	204,109	- -	71,936	318,134	· -	318,134
Client resources	41,646	46,110	525,533	-	1,218,738	34,328	193,903	1,147	103,870	2,165,275	-	2,165,275
Contract revenue	61,711	406,321	405,242	77,610	63,849	46,470	31,360	611,035	1,841,094	3,544,692	140,243	3,684,935
Grant income	25,124	199,059	183,983	36,863	1,311,457	87,050	161,415	9,584	1,444,526	3,459,061	57,021	3,516,082
Interest income	· -	5	· =	-	· · ·	· -	· -	=	7	12	17,423	17,435
Public support	6,543	426	2,904	13,696	2,195	4,173	880	_	131,675	162,492	3,376,087	3,538,579
Other revenue	2,073	12,132	9,151	573	32,024	7,589	35,672	1,109	7,475	107,798	5,661	113,459
Total public support and revenue	999,661	4,412,592	5,994,007	455,173	21,123,134	5,935,270	4,154,019	720,527	4,189,075	47,983,458	3,596,435	51,579,893
Expenses												
Salary and wages	664,451	2,290,639	3,027,009	169,392	1,559,376	1,872,846	2,213,258	372,611	2,296,390	14,465,972	2,622,748	17,088,720
Employee benefits	149,252	601,201	529,744	35,485	336,238	116,874	1,411	53,242	627,876	2,451,323	429,617	2,880,940
Payroll taxes	51,865	195,807	237,544	13,150	121,551	155,454	124,095	29,277	203,053	1,131,796	188,223	1,320,019
Contracted substitute staff	-	50		-	,	-				50	-	50
Client treatment services	108,522	623,262	124,688	319,748	5,826,855	2,874,566	194,353	<u>-</u>	36,417	10,108,411	60	10,108,471
Professional fees and consultants	30,160	58,440	233,955	13,758	57,539	16,043	72,822	149,550	159,159	791,426	208,134	999,560
Subcontractors	-	-	-		9,298,327	-	,022	-	-	9,298,327		9,298,327
Staff development and training	4,732	8,122	28,695	166	3,569	901	16,500	8,683	14,243	85,611	65,004	150,615
Rent	-	101,074	104,000	-	38,242	-	74,131	7,267	93,593	418,307	18,541	436,848
Interest	1,327	865	701	211	2,906	340	82	10	13,407	19,849	1,891	21,740
Utilities	8,644	45,702	18,103	1,366	16,168	2,192	20,974	1,575	33,430	148,154	15,840	163,994
Building maintenance and repairs	21,680	93,989	43,876	3,205	32,067	5,230	62,684	2,093	82,496	347,320	34,179	381,499
Other occupancy costs	20,018	105,449	48,389	3,185	22,838	5,133	34,452	4,765	54,531	298,760	30,390	329,150
Office	15,154	75,074	66,374	3,959	32,803	5,591	40,419	52,082	91,762	383,218	166,634	549,852
Building and housing	1,874	12,276	5,944	385	6,984	504	4,507	426	9,547	42,447	4,377	46,824
Client consumables	=	12,703	2,788	1,549	25,515	33,774	2,159	1,840	35,336	115,664	528	116,192
Medical	2,223	4,452	3,367	358	2,139	583	2,207	738	3,532	19,599	3,732	23,331
Equipment maintenance	30,004	118,039	142,276	6,635	55,828	12,842	90,967	16,664	100,279	573,534	94,312	667,846
Depreciation	19,415	75,004	42,225	4,729	40,572	9,458	9,236	1,881	47,099	249,619	34,502	284,121
Advertising	<del>-</del>	50	50	-	-	479	50	-	100	729	155	884
Printing	-	4	14	-	-	-	33	2	106	159	48	207
Telephone and communications	22,111	71.412	54,807	4.077	16,234	6,228	41,145	6,920	50,245	273,179	57,584	330,763
Postage and shipping	786	3,135	4,457	189	1,625	378	2,867	608	7,268	21,313	2,850	24,163
Transportation	6,839	118,854	15,818	287	29,989	97,369	8,238	140,277	21.802	439,473	18,746	458,219
Assistance to individuals	29,577	82,077	3,738	53,409	16,879	47,876	6,088	478	31,567	271,689	2,197	273,886
Insurance	9,307	87,309	45,948	2,067	28,457	5,735	38,888	5,875	36,320	259,906	48,100	308,006
Membership dues	-	1,297	-	-	-,	103	2,813	-	120,023	124,236	3,380	127,616
Other	11	4,683	1,504	2,282	13	14	1,151	13	36,670	46,341	69	46,410
Total expenses	1,197,952	4,790,969	4,786,014	639,592	17,572,714	5,270,513	3,065,530	856,877	4,206,251	42,386,412	4,051,841	46,438,253
Change in net assets without restrictions	\$ (198,291)	\$ (378,377)	\$ 1,207,993	\$ (184,419)	\$ 3,550,420	\$ 664,757	\$ 1,088,489	\$ (136,350)	\$ (17,176)	\$ 5,597,046	\$ (455,406)	\$ 5,141,640

# **Consolidated Statement of Functional Revenue and Expenses Without Donor Restrictions**

# Year Ended June 30, 2021

	Case Management	Day Programs and Community Support	Early Support Services and Youth and Family	Family Support	Residential Services	Consolidated Services	Adult Services	Emergency Services	Other	Total Program	General Management	Total
Public support and revenue												
Medicaid revenue	\$ 958,139	\$ 3,382,580	\$ 4,875,562	\$ 311,161	\$ 15,683,299	\$ 4,805,506	\$ 3,951,142	\$ 68,790	\$ 485,346	\$ 34,521,525	\$ -	\$ 34,521,525
Medicare revenue	=	28,678	471	-	=	-	227,248	=	47,924	304,321	=	304,321
Client resources	37,866	42,000	488,541	2	1,158,381	31,684	171,019	60,333	91,377	2,081,203	-	2,081,203
Contract revenue	70,549	241,763	505,581	76,179	46,803	46,470	10,720	217,618	1,671,051	2,886,734	128,221	3,014,955
Grant income	23,933	260,067	121,507	42,551	80,686	14,955	84,571	5,136	1,683,864	2,317,270	52,668	2,369,938
Interest income	-	4	-	-	-	-	-	-	9	13	21,296	21,309
Other program revenue	-	34,850	800	-	-	-	-	-	-	35,650	9,000	44,650
Public support	7,456	2,839	3,444	12,658	723	167	2,204	-	151,673	181,164	3,833	184,997
Other revenue		73,580	35,700	150	585,398	77,400	52,950	4,650	27,049	856,877	64,321	921,198
Total public support and revenue	1,097,943	4,066,361	6,031,606	442,701	17,555,290	4,976,182	4,499,854	356,527	4,158,293	43,184,757	279,339	43,464,096
Expenses												
Salaries and wages	673,124	2,117,099	2,820,168	207,012	1,426,816	1,882,181	1,864,434	243,799	2,229,963	13,464,596	2,498,842	15,963,438
Employee benefits	156,906	550,078	570,994	50,448	332,913	140,243	50,478	46,389	689,640	2,588,089	449,459	3,037,548
Payroll taxes	52,290	180,303	223,454	16,332	111,773	157,380	98,348	18,377	203,168	1,061,425	176,956	1,238,381
Contracted substitute staff	-	1,828	5,138	=	-	=	=	-	=	6,966	-	6,966
Client treatment services	16,503	578,112	109,468	260,328	5,063,469	2,189,673	153,990	-	7,775	8,379,318	=	8,379,318
Professional fees and consultants	32,923	60,588	197,057	9,328	51,829	18,644	54,842	328,823	178,672	932,706	149,939	1,082,645
Subcontractors	-	317,958	-	-	7,511,181	6,919	-	-	-	7,836,058	-	7,836,058
Staff development and training	7,270	14,168	27,178	890	2,683	4,943	10,313	5,337	11,132	83,914	60,512	144,426
Interest	1,661	2,302	968	265	4,077	429	419	16	15,071	25,208	2,392	27,600
Rent	-	99,994	100,086	-	37,299	-	72,381	7,168	113,699	430,627	19,255	449,882
Utilities	8,344	45,497	17,555	1,319	15,323	2,117	20,949	4,564	29,968	145,636	19,929	165,565
Building maintenance and repairs	16,780	77,759	40,075	2,626	31,171	4,292	25,832	1,667	94,301	294,503	30,531	325,034
Other occupancy costs	6,354	87,465	34,901	1,005	10,774	1,612	23,667	-	45,759	211,537	3,285	214,822
Office	15,033	109,309	133,022	3,009	45,032	6,509	44,018	4,879	91,142	451,953	106,382	558,335
Building and housing	3,833	18,807	8,084	649	5,842	1,340	4,896	558	21,883	65,892	9,108	75,000
Client consumables	529	13,537	3,092	4,161	22,325	29,114	2,056	20	52,175	127,009	695	127,704
Medical	69	743	618	13	347	52	740	103	4,573	7,258	311	7,569
Equipment maintenance	28,093	101,380	104,761	5,432	37,252	10,290	63,673	7,202	55,218	413,301	101,352	514,653
Depreciation	19,443	85,642	46,299	4,166	37,267	8,564	13,402	1,558	47,822	264,163	35,224	299,387
Advertising	-	15	46	-	-	-	101	5	23	190	606	796
Printing	-	80	185	-	-	-	497	-	1,228	1,990	300	2,290
Telephone and communications	24,942	54,932	51,532	4,034	12,676	6,338	38,610	4,243	49,301	246,608	63,790	310,398
Postage and shipping	817	4,526	4,135	173	1,540	348	3,344	544	10,232	25,659	2,983	28,642
Transportation	1,039	97,858	4,638	286	42,567	69,068	8,408	50	20,553	244,467	4,125	248,592
Assistance to individuals	32,260	52,269	4,020	73,464	3,332	78,006	2,954	294	34,092	280,691	3,846	284,537
Insurance	9,188	90,097	45,620	1,869	25,492	3,637	38,529	3,535	43,572	261,539	43,416	304,955
Membership dues	51	928	2,567	11	98	22	4,227	33	120,736	128,673	3,575	132,248
Other	70	7,239	<u>-</u>		324				107,700	115,333		115,333
Total expenses	1,107,522	4,770,513	4,555,661	646,820	14,833,402	4,621,721	2,601,108	679,164	4,279,398	38,095,309	3,786,813	41,882,122
(Decrease) increase in net assets without restrictions	\$ (9,579)	\$ (704,152)	\$ 1,475,945	\$ (204,119)	\$ 2,721,888	\$ 354,461	\$ 1,898,746	\$ (322,637)	\$ (121,105)	\$ 5,089,448	\$ (3,507,474)	\$ 1,581,974

## **Consolidated Statements of Cash Flows**

# Years Ended June 30, 2022 and 2021

	<u>2022</u>	<u>2021</u>
Cash flows from operating activities Change in net assets Adjustments to reconcile change in net assets to net cash	\$ 5,134,042	\$ 1,560,238
provided by operating activities Depreciation PPP funding Forgiveness of note payable Change in operating assets and liabilities	284,121 (3,375,000) -	299,387 - (50,000)
Accounts receivable, net Grants receivable Prepaid expenses Accounts payable and accrued expenses Estimated third-party liabilities Operating lease payable Loan fund	661,926 (291,381) 173,781 50,120 551,639 21,740	(704,649) 292,184 24,836 (786,732) 174,459 26,664 67
Net cash provided by operating activities	<u>3,211,015</u>	836,454
Cash flows from investing activities Acquisition of property and equipment	(304,162)	(559,924)
Cash flows from financing activities Proceeds from notes payable Principal payments on notes payable	58,013 <u>(152,703</u> )	- <u>(180,307</u> )
Net cash used by financing activities	(94,690)	(180,307)
Net increase in cash and restricted cash	2,812,163	96,223
Cash and restricted cash, beginning of year	7,010,034	6,913,811
Cash and restricted cash, end of year	\$ <u>9,822,197</u>	\$ <u>7,010,034</u>
Composition of cash and restricted cash, end of year: Cash and cash equivalents Restricted cash	112,619	\$ 6,897,442 112,592
	\$ <u>9,822,197</u>	\$ <u>7,010,034</u>

#### **Notes to Consolidated Financial Statements**

June 30, 2022 and 2021

### **Nature of Activities**

Behavioral Health & Developmental Services of Strafford County, Inc. d/b/a Community Partners (Community Partners) is a New Hampshire nonprofit corporation providing a wide range of community-based services (see consolidated statements of functional revenue and expenses without donor restrictions for programs offered) for individuals with developmental disabilities and/or mental illness and their families. Community Partners also supports families with children who have chronic health needs. Community Partners is currently operating as two divisions: Developmental Services and Behavioral Health Services.

Community Partners is the sole shareholder of Lighthouse Management Services, Inc., which was organized to perform accounting and management functions for other not-for-profit entities.

Community Partners is the sole beneficiary of the Community Partners Foundation (the Foundation), which was established exclusively for the benefit and support of Community Partners. To that end, the Foundation receives and accepts gifts and funds.

The Foundation received and disbursed the following funds:

		<u>2022</u>		<u>2021</u>
Funds received Funds disbursed	\$	123,977 60,857	\$_	115,694 104,438
	\$_	63,120	\$_	11,256

The Foundation has received and disbursed the following funds since its inception in 2007:

Funds received	\$ 822,515
Funds disbursed	 520,995
	\$ 301 520

### 1. Summary of Significant Accounting Policies

### **Principles of Consolidation**

The consolidated financial statements include the accounts of Community Partners, Lighthouse Management Services, Inc., and the Foundation (collectively, the Organization). All material intercompany balances and transactions have been eliminated in consolidation.

The Organization prepares its consolidated financial statements in accordance with U.S. generally accepted accounting principles (U.S. GAAP) established by the Financial Accounting Standards Board (FASB). References to U.S. GAAP in these notes are to the FASB Accounting Standards Codification (ASC).

#### **Notes to Consolidated Financial Statements**

June 30, 2022 and 2021

### **Use of Estimates**

The preparation of consolidated financial statements in conformity with U.S. GAAP requires management to make estimates and assumptions that affect the reported amounts of assets and liabilities and disclosure of contingent assets and liabilities at the date of the consolidated financial statements. Estimates also affect the reported amounts of revenues and expenses during the reporting period. Actual results could differ from those estimates.

### **Basis of Presentation**

The consolidated financial statements of the Organization have been prepared in accordance with U.S. GAAP, which require the Organization to report information regarding its consolidated financial position and activities according to the following net asset classifications:

**Net assets without donor restrictions:** Net assets that are not subject to donor-imposed restrictions and may be expended for any purpose in performing the primary objectives of the Organization. These net assets may be used at the discretion of the Organization's management and the Board of Directors.

**Net assets with donor restrictions:** Net assets subject to stipulations imposed by donors and grantors. Some donor restrictions are temporary in nature; those restrictions will be met by actions of the Organization or by the passage of time. Other donor restrictions are perpetual in nature, whereby the donor has stipulated the funds be maintained in perpetuity. Donor restricted contributions are reported as increases in net assets with donor restrictions. When a restriction expires, net assets are reclassified from net assets with donor restrictions to net assets without donor restrictions in the consolidated statements of activities.

#### **Grants and Contributions**

Grants awarded and contributions received in advance of expenditures are reported as public support and revenue with donor restrictions if they are received with stipulations that limit the use of the grants or contributions. When a grant or contribution restriction expires, that is, when a stipulated time restriction ends or a purpose restriction is accomplished, net assets with donor restrictions are reclassified to net assets without donor restrictions and reported in the consolidated statement of activities as net assets released from restrictions. The Organization records restricted grants and contributions whose restrictions are met in the same reporting period as public support and revenue without donor restrictions in the year of the gift.

### **Income Taxes**

The Organization is exempt from income taxes under Section 501(c)(3) of the U.S. Internal Revenue Code to operate as a not-for-profit organization.

FASB ASC Topic 740, *Income Taxes*, establishes financial accounting and disclosure requirements for recognition and measurement of tax positions taken or expected to be taken. Management has reviewed the tax provisions for the Organization under FASB ASC Topic 740 and determined it did not have a material impact on the Organization's consolidated financial statements.

#### **Notes to Consolidated Financial Statements**

June 30, 2022 and 2021

### **Cash and Cash Equivalents**

The Organization considers all highly liquid investments with an original maturity date of less than three months to be cash equivalents. The cash equivalents represent money market accounts and repurchase agreements as of June 30, 2022 and 2021.

The Organization maintains its cash in bank deposit accounts which, at times, may exceed federally insured limits. It has not experienced any losses in such accounts. Management believes it is not exposed to any significant risk on cash and cash equivalents.

### **Accounts Receivable**

Accounts receivable are stated at the amount management expects to collect from outstanding balances. Management provides for probable uncollectible accounts after considering each category of receivable individually and estimates an allowance according to the nature of the receivable. Allowances are estimated from historical performance and projected trends. Balances that are still outstanding after management has used reasonable collection efforts are written off through a charge to the valuation allowance and a credit to trade accounts receivable. Accounts receivable, net amounted to \$2,135,448; \$2,797,374; and \$2,092,725 as of June 30, 2022, 2021 and 2020, respectively.

### **Property and Equipment**

Property and equipment are recorded at cost, while donations of property and equipment are recorded as support at their estimated fair value at the date of donation. Expenditures for repairs and maintenance are charged against operations. Renewals and betterments which materially extend the life of the assets are capitalized. Assets donated with explicit restrictions regarding their use and contributions of cash that must be used to acquire property and equipment are reported as restricted contributions. Absent donor stipulations regarding how long those donated assets must be maintained, the Organization reports expirations of donor restrictions when the asset is placed into service. The Organization reclassifies net assets with donor restrictions to net assets without donor restrictions at that time.

Depreciation is provided on the straight-line method in amounts designed to depreciate the costs of the assets over their estimated lives as follows:

Buildings and improvements 5-39 years Equipment and furniture 3-7 years Vehicles 5 years

#### **Notes to Consolidated Financial Statements**

June 30, 2022 and 2021

### **Revenue Recognition**

Medicaid, Medicare and client resources revenue is reported at the estimated net realizable amount that reflects the consideration to which the Organization expects to be entitled in exchange for providing client services. These amounts are due from third-party payors (including health insurers and government programs), and others, and include variable consideration for retroactive revenue adjustments due to settlement of audits, reviews, and investigations. Generally, the Organization bills third-party payors several days after services are provided. Revenue is recognized as performance obligations are satisfied. It is the Organization's expectation that the period between the time the service is provided to a client and the time a third-party payor pays for that service will be one year or less.

Under the Organization's contractual arrangements with the New Hampshire Department of Health and Human Services (DHHS), the Organization provides services to clients for an agreed upon fee. The Organization recognizes revenue for client services in accordance with the provisions of Accounting Standards Update (ASU) No. 2014-09 and related guidance.

Performance obligations are determined based on the nature of the services provided by the Organization. Revenue for performance obligations satisfied over time is recognized based on actual services rendered. Generally, performance obligations are satisfied over time when services are provided. The Organization measures the performance obligation from when the Organization begins to provide services to a client to the point when it is no longer required to provide services to that client, which is generally at the time of DHHS notification to the Organization.

Each performance obligation is separately identifiable from other promises in the contract with the client and DHHS. As the performance obligations are met, revenue is recognized based upon allocated transaction price. The transaction price is allocated to separate performance obligations based upon the relative stand-alone selling price.

Because all of its performance obligations relate to short-term contracts, the Organization has elected to apply the optional exemption provided in FASB ASC Subtopic 606-10-50-14(a), and therefore, is not required to disclose the aggregate amount of the transaction price allocated to performance obligations that are unsatisfied or partially unsatisfied at the end of the reporting period.

## **Estimated Third-Party Liabilities**

The Organization's estimated third-party liabilities consists of funds received in advance for services to be performed at a later date, amounts due to Medicaid and estimated amounts due to Medicaid from eligibility, certification and other audits, Provider Relief Fund (PRF) administered by the U.S. Department of Health and Human Services (HHS), and certain pass-through funds. Estimated third-party liabilities amounted to \$1,757,667; \$1,206,028; and \$1,031,569 as of June 30, 2022, 2021 and 2020, respectively.

#### **Notes to Consolidated Financial Statements**

June 30, 2022 and 2021

### **Functional Allocation of Expenses**

The Organization's expenses are presented on a functional basis (i.e., program activities and support services). The Organization classifies expenses based on the organizational cost centers in which expenses are incurred. The expenses allocated between support functions and program services based on personnel time includes salaries and related benefits and taxes. The expenses allocated between support functions and program services based on space utilized for the related services includes depreciation, insurance and other occupancy costs.

### 2. Availability and Liquidity of Financial Assets

The Organization regularly monitors liquidity required to meet its operating needs and other contractual commitments, while also striving to optimize its available funds. The Organization has various sources of liquidity at its disposal, including cash and cash equivalents and lines of credit as disclosed in Note 5.

For purposes of analyzing resources available to meet general expenditures over a 12-month period, the Organization considers all expenditures related to its ongoing operating activities as well as the conduct of services undertaken to support those operating activities.

In addition to financial assets available to meet general expenditures over the next 12 months, the Organization operates with a balanced budget and anticipates collecting sufficient revenue to cover expenditures not covered by donor-restricted resources or, where appropriate, borrowings. Refer to the consolidated statements of cash flows, which identifies the sources and uses of the Organization's cash and cash equivalents and the generation of positive cash from operations for fiscal year 2022 and 2021.

The following financial assets are expected to be available within one year of the statement of financial position date to meet general expenditures as of June 30:

	<u>2022</u>	<u>2021</u>
Cash and cash equivalents, excluding net assets with donor restrictions Accounts receivable, net Grants receivable	\$ 9,637,164 2,135,448 591,137	\$ 6,817,430 2,797,374 299,756
Financial assets available to meet general expenditures within one year	\$ <u>12,363,749</u>	\$ <u>9,914,560</u>

#### **Notes to Consolidated Financial Statements**

June 30, 2022 and 2021

### 3. Restricted Cash

The Organization serves as a pass-through entity for the Council for Children and Adolescents with Chronic Health Conditions Loan Guaranty Program. This program is operated and administered by a New Hampshire bank. As of June 30, 2022 and 2021, the Organization held cash totaling \$89,656 and \$89,629, respectively, which was restricted for this program. A corresponding amount has been recorded as a liability.

Additionally, the Organization administers the Council for Children and Adolescents with Chronic Health Conditions Program. As of June 30, 2022 and 2021, the Organization held cash totaling \$22,963, which was restricted for this program. A corresponding amount has been recorded as a liability.

### 4. Property and Equipment

Property and equipment consisted of the following:

	<u>2022</u>	<u>2021</u>
Land and buildings	\$ 2,218,893	\$ 2,218,893
Building improvements	2,597,708	2,492,167
Vehicles	985,997	912,500
Equipment and furniture	<u>2,947,629</u>	2,947,629
Less accumulated depreciation	8,750,227 6,238,022	8,571,189 6,079,025
	\$ <u>2,512,205</u>	\$ <u>2,492,164</u>

### 5. Lines of Credit

The Organization has a revolving line of credit agreement with a bank amounting to \$1,500,000, collateralized by a security interest in all business assets. Monthly interest payments on the unpaid principal balance are required at the rate of 1% over the bank's stated index, which was 5.00% at June 30, 2022. The Organization is required to annually observe 30 consecutive days without an outstanding balance. At June 30, 2022 and 2021, there was no outstanding balance on the revolving line of credit.

The Organization has an equipment line of credit agreement with a bank amounting to \$250,000, collateralized by a security interest in equipment obtained by advances on the line. Advances are limited to 80% of the invoice price. Monthly interest payments on the unpaid principal balance are required at the rate of .5% over the Federal Home Loan Bank of Boston (FHLB) five-year index through October 6, 2019, at which time it increased to 1.75% over the FHLB index, which was 5.75% at June 30, 2022. The line of credit has a maturity date of February 28, 2027. At June 30, 2022 and 2021, there was no outstanding balance on the equipment line of credit.

# BEHAVIORAL HEALTH & DEVELOPMENTAL SERVICES OF STRAFFORD COUNTY, INC. D/B/A COMMUNITY PARTNERS AND SUBSIDIARIES

#### **Notes to Consolidated Financial Statements**

#### June 30, 2022 and 2021

#### 6. Notes Payable

Notes payable consisted of the following:

		<u>2022</u>		<u>2021</u>
Note payable to a bank, payable in monthly installments of \$4,029, including interest at 3.92%, through July 2022; collateralized by certain real estate. The note is a participating loan with the New Hampshire Health and Education Facilities Authority (NHHEFA).	\$	2,248	\$	49,863
Note payable to NHHEFA, payable in monthly installments of \$3,419, including interest at 1.00%. The note payable was paid off in full in July 2021.		-		3,480
Mortgage note payable to a bank, payable in monthly installments of \$1,580, including interest at 4.12%, through April 2026 with one final payment which shall be the unpaid balance at maturity; collateralized by certain real estate.		65,265		81,167
Note payable to a bank, payable in monthly principal and interest payments totaling \$2,413 through February 2023; the note bears interest at 4.50%; collateralized by all assets.		6,668		35,292
Note payable to a bank, payable in monthly installments totaling \$1,882, including interest at 3.49%, through August 2026; collateralized by all the rights and benefits under the leases attached to the related real estate.		87,146		106,282
Note payable to a bank, payable in monthly installments totaling \$3,162, including interest at 4.85%, through April 2029; collateralized by certain real estate.		220,410		246,907
Note payable to a bank, payable in monthly installments totaling \$789, including interest at 7.69%, through March 2025; collateralized by a certain vehicle.		23,373		30,738
Note payable to a bank, payable in monthly installments totaling \$989, including interest at 6.89%, through November 2027; collateralized by a certain vehicle.	_	<u>53,929</u>	_	
	\$_	459,039	\$ <u>_</u>	553,729

# BEHAVIORAL HEALTH & DEVELOPMENTAL SERVICES OF STRAFFORD COUNTY, INC. D/B/A COMMUNITY PARTNERS AND SUBSIDIARIES

#### **Notes to Consolidated Financial Statements**

June 30, 2022 and 2021

The scheduled maturities of long-term debt are as follows:

2023	\$ 87,910
2024	83,039
2025	85,079
2026	76,793
2027	59,602
Thereafter	 66,616

\$<u>459,039</u>

Cash paid for interest approximates interest expense.

#### 7. Commitments and Contingencies

#### **Operating Leases**

The Organization leases various office facilities and equipment under operating lease agreements. Expiration dates range from July 2023 through March 2033. Total rent expense charged to operations was \$436,853 in 2022 and \$449,882 in 2021.

Future minimum operating lease payments are as follows:

2022	φ	400 004
2023	ф	480,901
2024		434,358
2025		308,117
2026		293,105
2027		296,217
Thereafter		1,625,731
		_

\$<u>3,438,429</u>

#### **Litigation**

The Organization is involved in litigation from time to time arising in the normal course of business. After consultation with legal counsel, management estimates these matters will be resolved without a material adverse effect on the Organization's future financial position or results of operations.

#### 8. Concentrations

Approximately 74% and 80% of public support and revenue of the Organization was derived from Medicaid for the years ended June 30, 2022 and 2021, respectively. The future existence of the Organization is dependent upon continued support from Medicaid.

# BEHAVIORAL HEALTH & DEVELOPMENTAL SERVICES OF STRAFFORD COUNTY, INC. D/B/A COMMUNITY PARTNERS AND SUBSIDIARIES

#### **Notes to Consolidated Financial Statements**

June 30, 2022 and 2021

Accounts receivable due from Medicaid were as follows:

	<u>2022</u>	<u>2021</u>
Developmental Services Behavioral Health Services	\$ 1,404,357 	\$ 2,486,349 69,254
	\$ <u>1,511,283</u>	\$ <u>2,555,603</u>

In order for the Developmental Services division of the Organization to receive this support, it must be formally approved by the State of New Hampshire, DHHS, Bureau of Developmental Services, as the provider of services for developmentally disabled individuals for Strafford County in New Hampshire. This designation is received by the Organization every five years. The current designation expires in September 2022. Management expects the contract to be renewed in 2023 under similar terms.

In order for the Behavioral Health Services division of the Organization to receive this support, it must be formally approved by the State of New Hampshire, DHHS, Bureau of Behavioral Health, as the community mental health provider for Strafford County in New Hampshire. This designation is received by the Organization every five years. The current designation expires in August 2026.

#### 9. Retirement Plan

The Organization maintains a tax-sheltered annuity plan that is offered to all eligible employees. The plan includes a discretionary employer contribution equal to 3% of each eligible employee's salary. During 2022 and 2021, the Organization made an additional discretionary contribution equal to 1% of each eligible employee's salary. Total costs incurred for the plan during the year ended June 30, 2022 were \$412,193 and during the year ended June 30, 2021 were \$429,191. The total expense for the year ended June 30, 2022 for the Developmental Services division was \$243,650, and for the Behavioral Health Services division was \$168,543. The total expense for the year ended June 30, 2021 for the Developmental Services division was \$255,221, and for the Behavioral Health Services division was \$173,970.

#### 10. <u>Subsequent Events</u>

For purposes of the preparation of these consolidated financial statements in conformity with U.S. GAAP, management has considered transactions or events occurring through November 3, 2022, which is the date that the consolidated financial statements were available to be issued.

# BEHAVIORAL HEALTH & DEVELOPMENTAL SERVICES OF STRAFFORD COUNTY, INC. D/B/A COMMUNITY PARTNERS AND SUBSIDIARIES

#### **Notes to Consolidated Financial Statements**

June 30, 2022 and 2021

#### 11. Uncertainty and Relief Funding

On March 11, 2020, the World Health Organization declared coronavirus disease (COVID-19) a global pandemic. Local, U.S., and world governments encouraged self-isolation to curtail the spread of COVID-19 by mandating the temporary shut-down of business in many sectors and imposing limitations on travel and the size and duration of group gatherings. Most sectors are experiencing disruption to business operations and may feel further impacts related to delayed government reimbursement. The Coronavirus Preparedness and Response Supplemental Appropriations Act of 2020 and Coronavirus Response and Relief Supplemental Appropriations Act of 2021 provides several relief measures to allow flexibility to providers to deliver critical care. There is unprecedented uncertainty surrounding the duration of the pandemic, its potential economic ramifications, and additional government actions to mitigate them. Accordingly, while management expects this matter to impact operating results, the related financial impact and duration cannot be reasonably estimated.

The U.S. government has responded with three phases of relief legislation, as a response to the COVID-19 outbreak. The U.S government has enacted three statutes into law to address the economic impact of the COVID-19 outbreak: the first on March 27, 2020, called the CARES Act; the second on December 27, 2020, called the Coronavirus Response and Relief Supplemental Appropriations Act (CRRSAA); and the third on March 11, 2021 called the American Rescue Plan Act (ARPA). The CARES Act, CRRSAA and ARPA, among other things, 1) authorize emergency loans to distressed businesses by establishing, and providing funding for, forgivable bridge loans; 2) provide additional funding for grants and technical assistance; 3) delay due dates for employer payroll taxes and estimated tax payments for organizations; and 4) revise provisions of the Code, including those related to losses, charitable deductions, and business interest. Management has evaluated the impact of these statutes on the Organization, including their potential benefits and limitations that may result from additional funding. Management has evaluated the impact of the CARES Act, CRRSAA and ARPA on the Organization, including its potential benefits and limitations that may result from additional funding.

During 2020, the Organization obtained \$3,375,000 under the CARES Act PPP funding. The PPP funding has specific criteria for eligibility and provides for forgiveness of the funds under the program if the Organization meets certain requirements. Any portion of the funds that are not forgiven are to be repaid within 5 years at a 1% interest rate. During 2022, the Organization received notification of full forgiveness from the Small Business Administration (SBA) and is included in public support in the consolidated statement of activities. The loan forgiveness is subject to audit from the SBA for six years from the date of forgiveness.

The CARES Act also established the Provider Relief Funds (PRF) to support healthcare providers in the battle against the COVID-19 outbreak. The PRF is being administered by HHS. These funds are to be used for qualifying expenses and to cover lost revenue due to COVID-19. The PRF are recognized as income when qualifying expenditures have been incurred, or lost revenues have been identified. During the years ended June 30, 2022 and 2021, the Organization received Phase 4 of PRF in the amount of \$54,950 and Phase 2 of PRF in the amount of \$635,707, respectively.

# BEHAVIORAL HEALTH & DEVELOPMENTAL SERVICES OF STRAFFORD COUNTY, INC. D/B/A COMMUNITY PARTNERS AND SUBSIDIARIES


#### **Notes to Consolidated Financial Statements**

June 30, 2022 and 2021

During the year ended June 30, 2021, management believed the Organization had met the conditions necessary to recognize a portion of Phase 2 PRF included in grant income in the consolidated statement of activities in the amount of \$271,086. The remaining PRF of \$364,621 were included in estimated third-party liability in the consolidated statement of financial position at June 30, 2021. During the year ended June 30, 2022, management believed the Organization had met the conditions necessary to recognize the remaining amount of Phase 2 PRF and the conditions of Phase 4 PRF. As a result, \$419,571 of PRF is included in grant income in the consolidated statement of activities. Management believes the position taken is a reasonable interpretation of the rules currently available. Due to the complexity of the reporting requirements and the continued issuance of clarifying guidance, there is at least a reasonable possibility the amount of income recognized may change by a material amount. Any difference between amounts previously estimated and amounts subsequently determined to be recoverable or payable will be included in income in the year that such amounts become known.

During 2021, the Organization also received and recognized emergency grant funding under the CARES Act passed through the State of New Hampshire in the amount of approximately \$825,200 to help offset incremental costs related to the pandemic. This funding is commonly referred to as long-term care stabilization funds which are included in other revenue in the consolidated statement of activities for the year ended June 30, 2021.

During 2022, the Organization was awarded emergency grant funding under the ARPA and the funds were passed through the State of New Hampshire in the amount of \$2,025,855 for the purpose of recruitment, retention, or training of direct support workers. As of June 30, 2022, management believed the Organization had met the conditions necessary to recognize a portion of the ARPA funds in the amount of \$1,526,018 which is included in grant income in the consolidated statement of activities. The remaining \$499,837 of ARPA funds are included in estimated third-party liability in the consolidated statement of financial position at June 30, 2022. The Organization has until fiscal year 2024 to spend the remaining ARPA funds.



# BEHAVIORAL HEALTH & DEVELOPMENTAL SERVICES OF STRAFFORD COUNTY, INC. D/B/A COMMUNITY PARTNERS AND SUBSIDIARIES

# **Consolidating Statements of Financial Position**

## June 30, 2022 and 2021

			20	22					20:	21		
	Developmental <u>Services</u>	Behavioral Health <u>Services</u>	Lighthouse Management <u>Services</u>	Community Partners Foundation	Eliminations	Consolidated <u>Totals</u>	Developmental <u>Services</u>	Behavioral Health <u>Services</u>	Lighthouse Management <u>Services</u>	Community Partners Foundation	Eliminations	Consolidated <u>Totals</u>
ASSETS												
Cash and cash equivalents Restricted cash Accounts receivable, net Grants receivable Prepaid expenses Interest in net assets of subsidiaries Property and equipment, net	\$ 6,885,073 112,619 1,628,241 45,834 161,433 299,692 2,149,363	\$ 2,521,565 - 2,849,312 545,303 125,217 - 362,842	\$ 1,420 - 61 - - -	\$ 301,520 - - - - - -	\$ - (2,342,166) - (299,692)	\$ 9,709,578 112,619 2,135,448 591,137 286,650 - 2,512,205	\$ 5,011,376 112,592 2,576,048 51,958 250,113 236,500 2,164,294	\$ 1,646,324 - 1,637,484 247,798 210,318 - 327,870	\$ 1,342 63 - - - -	\$ 238,400 - - - - - -	\$ - (1,416,221) - (236,500)	\$ 6,897,442 112,592 2,797,374 299,756 460,431 - 2,492,164
Total assets	\$ <u>11,282,255</u>	\$ <u>6,404,239</u>	\$ <u>1,481</u>	\$ 301,520	\$ <u>(2,641,858)</u>	\$ <u>15,347,637</u>	\$ <u>10,402,881</u>	\$ 4,069,794	\$ <u>1,405</u>	\$ 238,400	\$ <u>(1,652,721</u> )	\$ <u>13,059,759</u>
LIABILITIES AND NET ASSETS (DEFICIT)												
Liabilities												
Accounts payable and accrued expenses PPP funding	\$ 4,342,617 -	\$ 102,184	\$ 3,308	\$ - -	\$ (2,342,166) -	\$ 2,105,943	\$ 3,248,417 3,375,000	\$ 220,322	\$ 3,305	\$ - -	\$ (1,416,221) -	\$ 2,055,823 3,375,000
Estimated third-party liabilities	944,032	813,635	-	-	-	1,757,667	973,551	232,477	-	-	-	1,206,028
Operating lease payable	29,869	90,765	-	-	-	120,634	24,486	74,408	-	-	-	98,894
Loan fund Notes payable	89,656 <u>459,039</u>		<u> </u>			89,656 <u>459,039</u>	89,629 <u>550,249</u>	3,480	<u> </u>		<u> </u>	89,629 <u>553,729</u>
Total liabilities	5,865,213	1,006,584	3,308		(2,342,166)	4,532,939	8,261,332	530,687	<u>3,305</u>	<del>-</del>	(1,416,221)	7,379,103
Net assets (deficit)												
Without donor restrictions With donor restrictions	5,417,042 	5,397,655 	(1,827) 	229,106 72,414	(299,692)	10,742,284 72,414	2,141,549 	3,539,107	(1,900) 	158,388 <u>80,012</u>	(236,500)	5,600,644 <u>80,012</u>
Total net assets (deficit)	5,417,042	5,397,655	(1,827)	301,520	(299,692)	10,814,698	2,141,549	3,539,107	(1,900)	238,400	(236,500)	5,680,656
Total liabilities and net assets (deficit)	\$ <u>11,282,255</u>	\$ <u>6,404,239</u>	\$ <u>1,481</u>	\$ <u>301,520</u>	\$ <u>(2,641,858</u> )	\$ <u>15,347,637</u>	\$ <u>10,402,881</u>	\$ <u>4,069,794</u>	\$ <u>1,405</u>	\$ 238,400	\$ <u>(1,652,721</u> )	\$ <u>13,059,759</u>

# BEHAVIORAL HEALTH & DEVELOPMENTAL SERVICES OF STRAFFORD COUNTY, INC. D/B/A COMMUNITY PARTNERS AND SUBSIDIARIES

# **Consolidating Statements of Activities**

## **Years Ended June 30, 2022 and 2021**

	2022				2021							
	Developmental <u>Services</u>	Behavioral Health <u>Services</u>	Lighthouse Management <u>Services</u>	Community Partners Foundation	<u>Eliminations</u>	Consolidated <u>Totals</u>	Developmental Services	Behavioral Health <u>Services</u>	Lighthouse Management <u>Services</u>	Community Partners Foundation	Eliminations	Consolidated <u>Totals</u>
Changes in net assets (deficit) without donor restrictions												
Public support and revenue												
Medicaid revenue	\$ 30,094,814	\$ 8,131,180	\$ -	\$ - \$	-	\$ 38,225,994	\$ 26,121,805	\$ 8,399,720	\$ -	\$ -	\$ -	\$ 34,521,525
Medicare revenue	-	318,134	-	-	-	318,134	-	304,321	-	-	-	304,321
Client resources	1,461,359	703,916	-	-	-	2,165,275	1,504,575	576,628	-	-	-	2,081,203
Contract revenue	2,222,052	1,462,883	_	-	-	3,684,935	2,006,387	1,008,568	-	-	-	3,014,955
Grant income	1,830,416	1,685,666	_	-	-	3,516,082	711,348	1,658,590	-	-	-	2,369,938
Interest income	12,241	5,194	-	-	-	17,435	15,435	5,874	_	-	-	21,309
Other program income	, -	-	-	-	-	, <u>-</u>	44,650	-	_	-	-	44,650
Public support	1,716,248	1,690,756	_	100,643	_	3,507,647	39,799	7,768	_	77,741	_	125,308
Other revenue	93,638	82,940	9,077	-	(72,196)	113,459	831,891	100,563	9,067		(20,323)	921,198
0.1.0. 10.0.1.00					(12,100)			,			(20,020)	
Total public support and revenue	37,430,768	14,080,669	9,077	100,643	(72,196)	51,548,961	31,275,890	12,062,032	9,067	77,741	(20,323)	43,404,407
Net assets released from restrictions	<u>-</u>		<u>-</u>	30,932		30,932			<u>-</u>	59,689		59,689
Total public support, revenues and releases	37,430,768	14,080,669	9,077	<u>131,575</u>	<u>(72,196</u> )	<u>51,579,893</u>	31,275,890	12,062,032	9,067	137,430	(20,323)	43,464,096
Expenses												
Program services												
Case management	1,197,952				_	1,197,952	1,107,522					1,107,522
<u> </u>		1,292,284	-	-	-			1,012,889	-	-	-	4,770,513
Day programs and community support Early support services and youth and family	3,498,685		-	-	-	4,790,969	3,757,624	2,708,238	-	-	-	4,770,513
	1,749,931	3,036,083	-	-	-	4,786,014	1,847,423	2,700,230	-	-	-	
Family support	639,592	-	-	-	-	639,592	646,820	-	-	-	-	646,820
Residential services	17,572,714	-	-	-	-	17,572,714	14,833,402	-	-	-	-	14,833,402
Consolidated services	5,270,513		-	-	-	5,270,513	4,621,721	0.440.500	=	=	-	4,621,721
Adult services	205,788	2,859,742	-	-	-	3,065,530	187,582	2,413,526	=	=	-	2,601,108
Emergency services		856,877		-	-	856,877	-	679,164	-	-	- (0.004)	679,164
Other	<u>1,704,623</u>	2,440,771	9,004	60,857	(9,004)	4,206,251	1,831,867	2,343,093	9,004	104,438	(9,004)	4,279,398
Total program expenses	31,839,798	10,485,757	9,004	60,857	(9,004)	42,386,412	28,833,961	9,156,910	9,004	104,438	(9,004)	38,095,309
Supporting services												
General management	2,315,477	1,736,364	_	-	_	4,051,841	2,124,351	1,662,462	_	_	_	3,786,813
Contra management		11.00100.				.,,00.,,01.	2,121,001	1,002,102				0,100,010
Total expenses	<u>34,155,275</u>	12,222,121	9,004	60,857	(9,004)	46,438,253	30,958,312	10,819,372	9,004	104,438	(9,004)	41,882,122
Change in net assets (deficit) without donor												
restrictions	3,275,493	1,858,548	73	70,718	(63,192)	5,141,640	317,578	1,242,660	63	32,992	(11,319)	1,581,974
										<u> </u>		
Changes in net assets with donor restrictions										07.050		07.050
Grants and contributions	-	-	-	23,334	-	23,334	-	-	-	37,953	-	37,953
Net assets released from restrictions				(30,932)		(30,932)				(59,689)		(59,689)
Change in net assets with donor restrictions	<u> </u>	<del>_</del>	<u>-</u>	(7,598)		(7,598)	<u> </u>			(21,736)	<u> </u>	(21,736)
Change in net assets (deficit)	3,275,493	1,858,548	73	63,120	(63,192)	5,134,042	317,578	1,242,660	63	11,256	(11,319)	1,560,238
Net assets (deficit), beginning of year	2,141,549	3,539,107	(1,900)	238,400	(236,500)	5,680,656	1,823,971	2,296,447	(1,963)	227,144	(225,181)	4,120,418
Net assets (deficit), end of year	\$ <u>5,417,042</u>	\$ <u>5,397,655</u>	\$ <u>(1,827)</u>	\$ <u>301,520</u> \$	(299,692)	\$ <u>10,814,698</u>	\$ <u>2,141,549</u>	\$ <u>3,539,107</u>	\$ <u>(1,900</u> )	\$ <u>238,400</u>	\$ <u>(236,500)</u>	\$ <u>5,680,656</u>
• • •												

#### **APPLICATION: DOVER CDBG FY25**

	APPLICANT IN	IFORMATION			
Organization Cornerstone VNA					
Name of Program or Project Home Care, Hosp	ice and Commu	unity Education Services in	the City of Dover		
Name of Executive Director Julie Reynolds RN,	MS, President	/CEO			
Mailing Address 178 Farmington Rd, Rocheste	r, NH 03867				
Physical Address 178 Farmington Rd, Rocheste					
Contact Person Ann Vennard		Phone 603-994-6941			
E-Mail AVennard@cornerstonevna.org		Website cornerstonevna.org			
Please Identify the Type of Organization Apply	ring for Funds (	Note: More than one may	apply)		
∑ 501(c)(3) ☐ Government	For-profit authorized under 570.201(o) Unit of				
Faith-based Organization	☐ Institution of Higher Education				
Other (Explain):					
Tax ID # 02-0231026					
SAM UEI # MG7ZZEFHDU75/53NM9	!	SAM Expiration Date	6/15/24		
	,				
ACTIVITY or PROJECT INFORMATION					

#### **ACTIVITY OR PROJECT INFORMATION**

**Amount of Dover CDBG funds requested for activity/project:** \$ 25,000.00 (*Total cost is \$102,467 but we will find other sources of revenue and philanthropy to offset*).

Provide a <u>very brief</u> summary of the <u>activity</u> or <u>project</u> for which the funds are requested. Keep responses to one or two sentences (i.e. After School Care for K-4<sup>th</sup> grade students. Repair of homeless shelter roof.) Funding would offset underinsured or free care provided to Dover residents in need. It would also offset subsidized homemaking services, community education, and caregiver support in Dover.

PROJECT LOCATION	
Location(s) where services will be provided or physical improvements will be made. Dover	

BENEFICIARIES
Beneficiary type: (e.g. Homeless Individuals, Low-Income Households, etc.) Low-income individuals and senior services.
Beneficiaries:  For <u>FY 2025</u> (7/1/2024 – 6/30/2025) please provide the <i>estimated</i> number of unduplicated Dover beneficiaries that will benefit from this CDBG funded activity or project, not necessarily your entire client population (Note: these numbers will be monitored during the funding year): 435
For FY 2023 (7/1/2022 – 6/30/2023) please provide the number of unduplicated Dover beneficiaries that benefited from this activity or program, not necessarily your entire client population: 403
Were Dover CDBG funds used to fund this activity or project in FY 2024 (7/1/2023 – 6/30/2024): No  If so, how much?

CLIENT POPULATION					
Does your organization have criteria/protocols in place that are used to determine when clients will or will not receive assistance for this program or activity?:X Yes No					
If yes, are the criteria/protocols in writing?: Yes No					
Patients are determined to be eligible for Home Care by having a physician order and being homebound. Hospice and Palliative Care patients do not need to be homebound. We have a transition care nurse who meets with patients in the hospitals and rehabilitation facilities as requested by the hospital case managers and rehab case managers. Community education and caregiver support are open to all community members.  Uninsured patients are given a sliding fee scale.					

#### NARRATIVE - PUBLIC SERVICE ACTIVITY OR PROGRAM ONLY

Please provide a detailed description for the proposed activity (not the organization). This section should describe the use of funds, why the funds are needed and how the funds will ultimately benefit Dover low-moderate income individuals. Home Care: Providing care at home for patients of all ages, this program is well regarded in the community due to the high number of specialized services we offer. Our clinicians are certified in Lymphedema, Vestibular, Wound, Ostomy and Incontinence Care, Behavioral Health, Intravenous Therapy, Chronic Care Management, Balance Therapy and Fall Prevention and Telehealth, an in-home remote health monitoring system for high-risk patients. Hospice Care: Hospice is a philosophy of care which focuses on the greatest quality of life until the end of-life. Our goal is to provide physical, emotional, and spiritual comfort to patients and their families. Hospice is a concept of care that can be provided in a private residence, skilled nursing facility, assisted living or hospital. Palliative Care: Palliative Care provides specialized medical care for people with a serious illness, with a focus on providing symptom management and patient education. The primary goals of Palliative Care are to improve the quality of life for both the patient and their family and decrease the need for emergency room visits or re-hospitalizations. Our Palliative Care medical team includes specialized nurse practitioners who are experts in addressing unique patient needs. Life Care: Life Care is a private duty program providing a full array of services to help individuals "age in place". Our goal is to help people remain at home as long as possible and live safely, independently, and comfortably. Community Care: Community Care is comprised of a Certified Health Coach, Nurses and other clinical experts who provide free programs and services throughout our service area, including monthly wellness clinics in 20 different locations. We also offer a free Educational Series and a variety of programs to support family caregivers. Cornerstone VNA also features a thriving "Circle of Caring" Volunteer program which includes office volunteers, hospice volunteers,

companion volunteers and a partnership with the federally funded Senior Companion volunteer program to provide companionship and transportation to home bound community members within our service area, including Dover residents.

#### NARRATIVE - PUBLIC FACILITY ACTIVITY OR PROJECT ONLY

Please provide the following information for the proposed project (not the organization):

**Describe the nature of the project:** Home Care services, Hospice services and Life Care Services for the underinsured as well as community education including caregiver support for community.

**Describe how the project will ultimately benefit Dover low/moderate income individuals or Dover presumed benefit populations:** Those who have no insurance or that are underinsured are accepted to our organization because of the city funding we receive which eliminates the barrier to receiving Home Care and Hospice services.

Proposed project starting date: July 2024
Proposed project completion date: July 2025

Provide a total project cost broken down by major phases of the project (purchase property, clearing & grading, foundation, building construction, etc.): The cost covers staff time, materials and preparation time.

Note: Written estimates, <u>based upon the information provided above</u>, are required and must be submitted with this application. Estimates must be prepared by qualified individuals/companies. Please include three estimates.

PERFORMANCE OUTCOME MEASURES					
Provide the <u>outcomes</u> proposed & the <u>method of measurement</u> . You may list multiple outcomes.					
Outcome Measurement					
Example 1: Decrease in number of "latch-key kids"	Example 1: # of children who participate in afterschool				
Example 2: Decreased dependence on emergency care	program				
facilities for non-emergency care of low/mod adults	Example 2: Increase in number of low/mod income				
	residents that seek care from health program.				
	Number of educational opportunities, attendance at				
A healthier community.	events.				
A hearther community.	Goals of care are met for Home Care patients.				
	Number of patients served.				
Death with dignity for Hospice patients.	Number of patients served.				

#### **DESCRIPTION OF ORGANIZATION**

Please provide a description for the <u>organization or agency</u> that is undertaking the activity or project. Founded in 1913 by Rochester resident, local visionary and philanthropist, Norma Snow, Cornerstone VNA has been providing birth through end-of-life patient care for over 110 years. Today, the team at Cornerstone VNA provides award-winning care and support through five distinct programs: Home Care, Hospice Care, Palliative Care, Life Care – Private Duty and Community Care. Cornerstone VNA is committed to bringing services to people of all ages, so families can stay together at home, even when facing challenges of aging, surgical recovery, chronic or life-threatening illnesses or end of life

care. Specialty programs include wound, ostomy and incontinence care, lymphedema, vestibular, a specialized behavioral health program, certified intravenous therapy, a balance therapy and fall prevention program, chronic care management, and Telehealth, an in-home health monitoring system for high-risk patients. Our Community Palliative Care program provides in-home visits by Nurse Practitioners to community members with chronic illnesses who need a higher level of care for symptom management. This has been proven to improve a patient's quality of life, reducing rehospitalization and emergency room visits. Cornerstone VNA also provides a wide array of services through our Community Care Program. Through Community Care, our wellness nurse provides free monthly wellness and flu clinics in 20 different locations. Our clinics include blood pressure checks, blood sugar checks, pulse oxygen levels checks, weight, cholesterol screening, foot care, medication, and nutrition counseling. In addition to wellness clinics, we offer bereavement and grief groups and counseling, a free educational series for community members and health professionals on topics ranging from living with diabetes to fall prevention and balance therapy. We identified a need that caregivers in our communities need support and education as our population ages and are staying home being cared for by relatives and friends, so we provide an annual educational event in Dover called Caregivers Connect which is dedicated to family caregivers. We also provide monthly Caregiver Cafés, one is at the Dover Public Library, and this year we added a monthly Vet to Vet Café. Cornerstone VNA also provides ongoing volunteer recruitment and trainings.

#### **AUDIT AND EVALUATION**

Does your organization have an annual CPA audit or other financial statement? Yes

If yes, please submit most recent audit or financial statements as an attachment to this application.

Is your organization evaluated by outside agencies or programs? Yes

If yes, please note the agency/program and how often the evaluation occurs. Home Care and Hospice site visits and audits are conducted by the Centers for Medicare and Medicaid (CMS). Home Care and Hospice services are reviewed for organizational structure, policy and procedures, clinical documentation, home visits and compliance with all regulations. Home Care is evaluated every three years and Hospice surveys are conducted every three years; two separate surveys. We also receive regular audits from CMS of claims submitted where we are required to submit patient information pre and post payments to ensure compliance of regulations.

BOARD OF DIRECTORS		
Name	Residence (city/town)	
Please see attached.		

#### **BUDGET: ACTIVITY or PROJECT**

Use box 1 or 2 below to provide a budget for the proposed activity or project. Include all proposed expenses. Note: Documentation must be kept that clearly tracks the use of the CDBG funds for the requested activities.

	A	В	A + B
	Dover CDBG Funds Requested	Other Funding*	Total Proposed Budget
Office Supplies			
Utilities			
Repairs/Maintenance		<u> </u>	
Travel			
Salaries (List relevant positions)			
Nurses/Licensed Nursing Assistants	\$25,000.00		\$102,467
Rehab Clinicians			
Life Care Homemakers			
Community Care Staff			
Other:			
TOTAL PROPOSED BUDGET:			

2. <u>Public <b>Facilities</b></u>			
	A	В	A + B
	Dover CDBG Funds Requested	Other Funding*	Total Proposed Budget
Hard Costs Note: Federal wage rates may	apply for some projects. Ap	plicants are encouraged to obt	ain estimates that
reflect Davis Bacon wage rates estimates.			
Construction			
Other (list)	_		
Total Hard Costs			
Soft Costs			
Acquisition			
Appraisals			
Design/Engineering			
Other(list):			
Total Soft Costs			
TOTAL PROPOSED BUDGET:			

<sup>\*</sup> Use the following table (*Activity or Project Funding Sources*) to identify other funding sources that will be used for this specific activity or project.

#### **ACTIVITY OR PROJECT FUNDING SOURCES**

**Other Funding Sources** - please indicate the source and amount of other funding committed, pending, or proposed that will be used *for this activity or project*.. *Do not include Dover CDBG amount requested*.

Funding Source (Name(s) of funding source(s))		ed, Pending or d Amount (\$):	Total Amount (\$)	Explanation
	Committed:			
Federal:	Pending:			
	Proposed:			
	Committed:			
State:	Pending:			
	Proposed:			
	Committed:			
Local:	Pending:			
	Proposed:			
	Committed:			
Private:	Pending:			
	Proposed:			
	Committed:			
Portsmouth CDBG:	Pending:			
	Proposed:			
	Committed:			
Rochester CDBG:	Pending:			
	Proposed:			
	Committed:			
Other:	Pending:			
	Proposed:			
	Committed:			
Total:	Pending:			
	Proposed:			

**Organizational Commitment**: For *public facility projects* (building addition, new roof, replacement windows, etc.) – indicate the amount of funds that the organization will be contributing to the project.

Funding Source (Name of Parent Organization)	Committed, Pendi Amoun	 Explanation
	Committed:	
	Pending:	
	Proposed:	
Total:		

#### **BUDGET: ORGANIZATION**

Please provide a breakdown of your <u>organization's</u> overall annual budget. Please indicate the dates of your budget period, i.e. July 1 to June 30 or January 1 to December 31.

#### Please see attached.

Budget Period: from to	Current Year	Next Year (projected)
REVENUES		
Federal Funds		
State Funds		
Foundations/Private Contributions		
United Way		
Fundraising or other income		
Other (describe)		
Community Dev. Block Grant (include anticipated request)		
TOTAL REVENUE		
EXPENSES		
Salaries		
Fringe Benefits		
Supplies (include printing/copying)		
Travel		
Training		
Communications		
Audit		
Property Maintenance		
Service Contracts		
Construction Supplies/Materials		
Other (describe)		
TOTAL EXPENSES		
NET (Income - Expenses)		

#### ORGANIZATION: SCHEDULE OF EXPENDITURES OF FEDERAL AWARDS

	Federal Grantor/Pass- Through Grantor/Program or Cluster Title	Federal CDFA Number	Pass-Through Entity's Identifying Number	Passed Through to Subrecipient	Total Federal Expenditures
	[A]			<u> </u>	
U.S. Dept. of	[Agency Name]			\$	\$
Direct Program	[Program Name]				
Passed Through	[Entity Name]			\$	\$
	[Program Name]			1	
Total U.S. Dept. of	[Agency Name]			\$	\$
U.S. Dept. of	[Agency Name]			\$	\$
Direct Program	[Program Name]				
Passed Through	[Entity Name]			\$	\$
	[Program Name]				
Total U.S. Dept. of	[Agency Name]			\$	\$
IIC Doct of	[Agency Name]			\$	\$
U.S. Dept. of				\$	Ş
Direct Program	[Program Name]			\$	ć
Passed Through	[Entity Name] [Program Name]			\$	\$
T . III 6 D	· · ·			\$	\$
Total U.S. Dept. of	[Agency Name]			Ş	7
Total Expenditure of				\$	\$
Federal Awards					
NH Dept. of	[Agency Name]			\$	\$
NIT Dept. Of	[Program Name]			7	7
Total NH Dept. of	[Agency Name]			\$	\$
Total NH Dept. of	[Agency Name]			<u>ې</u>	, ,
NH Dept. of	[Agency Name]			\$	\$
	[Program Name]				
Total NH Dept. of	[Agency Name]			\$	\$
NH Dept. of	[Agency Name]			\$	\$
NIT Dept. 01	[Program Name]			7	7
Total NH Dept. of	[Agency Name]			\$	\$
Total NH Dept. of	[Agency Name]			Ş	, ş
Local Assistance:	[Agency Name]			\$	\$
	[Program Name]				
Total Local Assistance:	[Agency Name]			\$	\$
Total State and Local				\$	\$
Awards				-	
TOTAL FEDERAL 27-17- 2				<b>A</b>	
TOTAL FEDERAL, STATE, &				\$	\$
LOCAL ASSISTANCE					

Julie Keynolds	November 16, 2023	
SIGNATURE	DATE	
Julie Reynolds, rn, ms	President/CEO	
PRINTED NAME	TITLE	

 ${\bf MISREPRESENTATIONS, INTENTIONAL\ OMISSIONS, OR\ CONCEALMENT\ OF\ MATERIAL\ FACTS.}$ 

I CERTIFY THAT THE INFORMATION CONTAINED IN THIS APPLICATION IS TRUE AND CORRECT AND THAT IT CONTAINS NO FALSIFICATIONS,

#### FFATA Checklist (contracts \$30,000 and over)

The Federal Funding Accountability and Transparency Act (FFATA) require the Office of Management and Budget (OMB) to maintain a single, searchable website that contains information on all Federal spending awards. As part of this, the City of Dover's CDBG program requires all agencies that meet the following thresholds to report when the agencies:

- had a gross income, from all sources, over \$300,000 in the agency's previous tax year, and
- have been awarded \$30,000 and over.

Please check box, sign and date below and return form if your agend	cy $\underline{does}\ not$ meet the above thresholds. $lacksquare$
---------------------------------------------------------------------	--------------------------------------------------------------------

То	Be Filled Out By Dover CDBG Staff
Award title descriptive of the funding	
action	
CFDA program number for grant	14.218
Program source	CDBG
Amount of award	
	To Be Filled Out By Agency
Name of agency receiving award	
Address of the entity including:	
Place of performance including:	
Congressional district	
	1.
	2.
Total compensation and names of top five executives*	3.
executives	4.
	5.
DUNS number	
Central Contractors Registration (CCR) number**	
nnually, <u>and</u> (2) Compensation information is negistration expires annually, grantees are required tow do you get a DUNS number?  he unique identifier used in reporting to FFA ystem (DUNS) Number. For subgrantees, Olivalid DUNS number. <u>DUNS numbers may be</u> *What is a CCR and how do you register?  CR stands for Central Contractor Registration of the contractor of the covernment. CCR collects, validates, stores, a	ATA is the entity's Dun & Bradstreet (D&B) Data Universal Numbering MB has issued interim final guidance requiring such recipients to obtain be requested via the web at: <a href="http://fedgov.dnb.com/webform">http://fedgov.dnb.com/webform</a> ion, which is the primary registrant database for the U.S. Federal and disseminates data in support of agency acquisition missions.
The link to information needed to register and degistration information: http://www.ccr.gov/Signature of Authorized Person	become familiar with CCR is provided below.  startregistration.aspx  Date
Title	



# **2023 - 2024 BOARD OF DIRECTORS**

Board Member	Position
Dr. Archana Bhargava, MD	Chair
Anne Brown	Vice Chair
Jill Johnstone	Secretary
Melanie Dupuis	Treasurer
Jacqueline Fitzpatrick	Member at Large
Susan Gaudiello	Board Member
Brian Gasbarro	Board Member
Casey O'Kane	Board Member
Laura Davie	Board Member
David Richard	Board Member
Marilyn Staff	Board Member
Gina DeNuzzio	Board Member

#### CORNERSTONE VNA 2023 BUDGET

	Budget <u>2,023</u>
REVENUES AND SUPPORT	
Medicare	6,498,666
Medicare Advantage	3,519,462
Medicaid	325,514
Commercial Insurance	1,747,702
Subtotal Homecare	12,091,345
Self Pay	55,075
Community Health	30,000
Perinatal	0
Hospice	6,404,810
Palliative Care	185,304
Lifecare	497,946
Provision for Bad Debt	(120,000)
Municipal Appropriations	75,500
Total Operating Revenue	19,219,980
Homecare - Direct Expenses	
Salaries and Wages - Admin / Management	1,417,425
Salaries and Wages - Nurses	2,921,225
Salaries and Wages - PT	2,319,009
Salaries and Wages - OT	741,733
Salaries and Wages - ST	86,991
Salaries and Wages - MSW	179,265
Salaries and Wages - HHA/LNA/CNA	193,462
Transportation - HH	308,593
Contract Services - HH	314,509
Program Supplies	323,478
Telehealth	60,365
Total Homecare	8,866,055
Hospice - Direct Expenses	
Salaries and Wages - Admin/Management	927,114
Salaries and Wages - Nurses	1,228,347
Salaries and Wages - MSW	212,538
Salaries and Wages - HHA/LNA/CNA	159,522
Salaries and Wages - Medical Dir & NP	227,795

Transportation - HOS	138,178
Contract Services - HOS	0
Program Supplies - HOS	655,915
Program Supplies - Respite	0
Program Supplies - GIP	233,469
Total Hospice	3,782,878
Lifecare - Direct Expenses	
Salaries and Wages - Management	156,109
Salaries and Wages - HHA/LNA/CNA	97,061
Salaries and Wages - Homemaker	97,479
Salaries and Wages - PCSP	96,297
Transportation - LC	46,624
Program Supplies	3,787
Total Lifecare	497,357
Community Palliative Care - Direct Expenses	
Salaries and Wages - CPC	345,336
Transportation - CPC	10,141
Total Community Palliative	355,477
Community Health - Direct Expenses	
Salaries and Wages	35,007
Contractors	0
Program Supplies	18,044
Transportation	2,769
Total Community Health	55,819
Administration Expenses	
Salaries and Wages - Admin	1,674,044
Payroll Taxes - FICA	1,049,261
Benefits	1,364,655
Transportation	6,691
Professional Services	93,511
Payroll Service fees	46,317
Professional Services - Legal	12,000
Commercial Insurance	89,523
Depreciation	264,000
Occupancy	93,643
Telephone	127,322

Office Supplies	42,914
IT Expense	486,308
Postage/Shipping	8,063
Printing	3,048
Physicals and annual tests	8,000
Employee Recruiting	122,430
Education	52,000
Dues & Subscriptions	69,323
Public Relations	23,000
Advertising	21,342
Covid 19 Expenses	0
Covid 19 Grant Income	0
Miscellaneous	5,000
Total Administration	5,662,394
Total Operating Expenses	<u>19,219,980</u>
Net Income (Loss) from Operations	(0)
Non-Operating Gain (Loss)	(21.027)
Mortgage Interest Expense  Donations & Fund Drive Events	(31,827)
	65,500 0
Fundraising Expense Investment Income - Operations	20,000
Other non-operating	20,000
Unrealized Gains/losses -Vanguard	0
Net Non-Operating Gain (Loss)	-
Net Non-Operating Gain (Loss)	53,673
Net Operating Position	53,672
Board Designated Income	
Investment Income - Andrews	0
Unrealized Gain/Loss-Charter	0
Unrealized Investment - Jones	0
Realized Gains	0
Investment Fees	0
Total Board Designated Income (Loss)	0
Excess Revenue Over (Under) Expenditures	53,672

#### **APPLICATION: DOVER CDBG FY25**

APPLICANT INFORMATION			
Organization Cross Roads House			
Name of Program or Project Cross Roads House eme	ergency and transitional shelter programs		
Name of Executive Director Willdolfo Arvelo			
Mailing Address 600 Lafayette Road, Portsmouth, NH Physical Address 600 Lafayette Road, Portsmouth, NI			
Contact Person Alissa Gumprecht, Development & Phone 603-436-2218 Communications Director			
E-Mail a.gumprecht@crossroadshouse.org	Website crossroadshouse.org		
Please Identify the Type of Organization Applying for Funds (Note: More than one may apply)			
	☐ For-profit authorized under 570.201(o) ☐ Unit of		
☐ Faith-based Organization ☐ Inst	zation		
Other (Explain):			
Tax ID # 22-2549963			
SAM UEI # QJRJLRNRMAC4	SAM Expiration Date 06/19/2024		

#### **ACTIVITY or PROJECT INFORMATION**

ACTIVITY OR PROJECT INFORMATION
Amount of Dover CDBG funds requested for activity/project: \$ 15,000
Provide a <u>very brief</u> summary of the <u>activity</u> or <u>project</u> for which the funds are requested. Keep responses to one or two sentences (i.e. After School Care for K-4 <sup>th</sup> grade students. Repair of homeless shelter roof.) To provide emergency and transitional shelter and supportive services for families and individuals from Dover who are experiencing homelessness.

# PROJECT LOCATION Location(s) where services will be provided or physical improvements will be made. 600 Lafayette Road, Portsmouth, NH 03801

# Beneficiary type: (e.g. Homeless Individuals, Low-Income Households, etc.) Beneficiaries: For FY 2025 (7/1/2024 – 6/30/2025) please provide the estimated number of unduplicated Dover beneficiaries that will benefit from this CDBG funded activity or project, not necessarily your entire client population (Note: these numbers will be monitored during the funding year): 60 For FY 2023 (7/1/2022 – 6/30/2023) please provide the number of unduplicated Dover beneficiaries that benefited from this activity or program, not necessarily your entire client population: 56

Were Dover CDBG funds used to fund this activity or project in FY 2024 (7/1/2023 – 6/30/2024) Yes

Were Dover CDBG funds used to fund this activity or project in FY 2024 (7/1/2023 – 6/30/2024) Yes

If so, how much? \$9,750.00

CLIENT POPULATION		
Does your organization have criteria/protocols in place that are used to determine when clients will or will not receive assistance for this program or activity?:X_ Yes No		
If yes, are the criteria/protocols in writing?:X Yes No		
All services are provided on a space-available basis. Emergency shelter is available to anyone without a safe alternative place to stay, and without the means to rent suitable shelter. Individuals with felony convictions for arson and or sex offenses are Not eligible for services. All adult individuals must be able to independently manage their activities of daily living, including eating, dressing, getting out of bed or chair, showering, using the toilet and any other personal hygiene requirements. Staff may limit the stay of person(s) from outside New Hampshire and southern York County, Maine. For anyone that does not meet eligibility requirements, Staff will assist with referrals to both public and community resources to make arrangements to secure other shelter or appropriate services as deemed necessary.		

#### NARRATIVE - PUBLIC SERVICE ACTIVITY OR PROGRAM ONLY

Please provide a detailed description for the proposed <u>activity</u> (not the organization). This section should describe the use of funds, why the funds are needed and how the funds will ultimately benefit Dover low-moderate income individuals.

Cross Roads House is seeking funding to support the delivery of our emergency and transitional shelter programs. This is accomplished in part by the Direct Care Staff who work 24/7/365 at our shelter in conjunction with our Social Work Team. Cross Roads House is funded by a patchwork of public and private sources, and other funds come from a variety of fundraising activities. Roughly 15% of our revenue is from federal funding, that is received from HUD, EFSP, USDA and CDBG. The State of NH provides funding through the State-Grant-in-Aid, and municipalities in the region make annual grants through town warrant appropriations totaling 15% of our annual revenue. Fundraising events, private grants, and donations from individuals, businesses, foundations, and civic groups cover the remaining 70% of our costs. Given the substantial amount that we need to raise through private

fundraising efforts, CDBG funds from the City of Dover (and other cities) remain a critical source of revenue.

Magnitude of Need: Last year we provided 26,047 bed nights of shelter to 461 people (7% increase from the previous fiscal year), including 28 families with 50 children. Among those, 66 were residents of Dover who stayed for 3,649 bed nights.

Dover's low-moderate income individuals will benefit from CDBG funds granted to Cross Roads House through the availability of the programs described below. If shelter beds were not available to meet the needs of Dover's unhoused residents, the City Welfare office would need to place them in motel rooms. While this can serve as a temporary housing solution, it can be very expensive for the town. Additionally, motels typically do not receive the multitude of supportive services and assistance in finding permanent housing that is offered at Cross Roads House.

The overall goals of our programs are to provide emergency and transitional shelter for the unhoused with case management to move them toward permanent housing. We also strive to have our residents learn to make choices to lessen the likelihood of them becoming homeless in the future. Our Emergency Shelter program is accessible 24 hours per day, seven days a week. Residents are provided with a place to sleep and store their belongings; access a phone, laundry facilities, etc. Each resident has a comprehensive needs assessment performed by a case manager. This assessment focuses on basic survival needs first and then addresses long-range goals. Topics covered in the assessment include:

- Housing and Employment History
- Safety Net Benefits
- Legal History and Outstanding Problems
- Sources of Income
- Educational and Employment Goals
- Personal Support Network
- Children's Health, Education, and Emotional Needs
- Substance Use Disorders, Mental Illness, or Health Problems

Anyone residing in our Emergency Shelter who is actively working with their case manager on their housing goals and is living drug and alcohol free is eligible to apply to our Transitional Shelter Program, or Phase II. Participants in the Transitional Shelter Program stay in more private quarters, which allows for varied work schedules and personal meal preparation. The staff helps individuals and families to identify the patterns and choices which may have contributed to their becoming unhoused, assists in identifying their strengths, and provides guidance to make choices to enhance their well-being. After completing the Transitional Shelter Program, most who have fully participated feel ready to return to independent living in the community.

Case management is provided for all residents by our Social Work Team. Supervised by our Program Director, this team is made of a Master's Level Social Worker, two shelter Case Managers, three Post Shelter Case Managers, a Permanent Supportive Housing Case Manager, one Housing Liaison, and UNH graduate and undergraduate interns. They work closely with Direct Services and other providers to help our residents move to safe, decent, and permanent housing in the most timely and successful way possible. The approach for each resident is customized. The goals, supportive services, and housing targets are based upon the resident's skills, needs, assets, and preferences. Our team uses clinical expertise and experience to create effective, collaborative, and individualized action plans to meet each individual or family where they are.

Residents in both our Emergency and Transitional Shelter Programs can participate in "Rent Ready", a day-long workshop that prepares individuals and families to move from the shelter to stable housing by providing financial and legal guidance as well as the life skills training they need. Topics covered include budgeting, credit repair, conflict resolution, and tenant's rights and are presented by a team of professionals including our Case Managers, representatives from local banks, rental property management partners, former CRH residents, Portsmouth Housing Authority, and NH Legal Assistance. Families and individuals moving from the shelter to permanent housing can receive post-shelter case management from a Housing Stability Case Manager. The HSCM works with former shelter residents, providing intensive and ongoing home-based support, helping them to stabilize, make new connections within the community, advocate for themselves, and maintain the supports that were set up while staying at CRH. The HSCM also serves as a resource to landlords, so that any issues that arise can be dealt with promptly to avoid escalation that could lead to an eviction.

Our Permanent Supportive Housing Case Manager works with individuals in the community who are considered chronically homeless. This innovative HUD-funded program follows the Housing First model, which provides long-term rental assistance and ongoing intensive case management and support to some of the most vulnerable individuals experiencing homelessness. This specialized case manager works with clients and landlords to obtain and maintain permanent housing paid for by a rental subsidy. Once housing is established, the client is connected with a variety of community resources like physical and mental health care, dental care, and transportation.

Other highlights from our last fiscal year (ending 6/30/23), are illustrated in the following outcomes:

- Our average length of stay was 57 days
- Of residents who stayed 90 days or longer realizing the full impact of our programming, 79% overall moved to permanent housing, including 89% of families.
- More than 32,574 meals were served.

#### NARRATIVE - PUBLIC FACILITY ACTIVITY OR PROJECT ONLY

Please provide the following information for the proposed <u>project</u> (not the organization):

Describe the nature of the project:

Describe how the project will ultimately benefit Dover low/moderate income individuals or Dover presumed benefit populations :

Proposed project starting date:

Proposed project completion date:

Provide a total project cost broken down by major phases of the project (purchase property, clearing & grading, foundation, building construction, etc.):

Note: Written estimates, <u>based upon the information provided above</u>, are required and must be submitted with this application. Estimates must be prepared by qualified individuals/companies. Please include three estimates.

PERFORMANCE OUTCOME MEASURES			
Provide the <u>outcomes</u> proposed & the <u>method of measurement</u> . You may list multiple outcomes.			
Outcome	Measurement		
Example 1: Decrease in number of "latch-key kids" Example 2: Decreased dependence on emergency care facilities for non-emergency care of low/mod adults	Example 1: # of children who participate in afterschool program Example 2: Increase in number of low/mod income residents that seek care from health program.		
Cross Roads House will provide Dover families and individuals who are experiencing homelessness with emergency and transitional shelter, meals, case management, and supportive services.	Number of individuals and families from Dover that receive shelter, case management, and supportive services.		

#### **DESCRIPTION OF ORGANIZATION**

Please provide a description for the <u>organization or agency</u> that is undertaking the activity or project. Since 1982, Cross Roads House has been providing shelter and supportive services to individuals and families in the NH Seacoast area who are unhoused. We are guided by our mission, to meet the immediate needs of the region's unhoused and to provide them with the tools and guidance they need to successfully return to permanent housing. Cross Roads House is open and staffed 24 hours a day, 365 days a year. In our Fiscal Year ending June 30, 2023, we provided shelter to 463 people for 26,058 bed nights, including 28 families with 50 children.

CRH connects people experiencing homelessness and partner agencies before shelter entry. CRH has 24/7 live phone access to emergency overnight shelter, to our waitlist for longer-term shelter, and to information and referral for community resources. CRH staff coordinate entry into shelter with referring outreach partners from SOS and Safe Harbor Recovery Centers, Waypoint (youth), Seacoast Mental Health Center, and Community Action Partnership of Strafford County. CRH participates on three regional Community Care teams to identify those in need of shelter and the appropriate services for them. Several agencies deliver wrap around services either on-site, in their own offices, or via telehealth. CRH also provides life skills assessments and workshops to help residents prepare for and maintain housing and employment.

CRH provides material needs, safety, and stabilizing support directly and with partner agencies upon entry. Case management is available immediately. Within a week, access is available to on-site services such as Families First Health Center, Safe Harbor recovery support center, visiting nurses, and COAST transit services. School-age children are provided transportation to their most recent so that they experience little disruption to their pre-shelter schedule.

Beyond the shelter and supportive services provided at the main shelter building, former CRH residents can work with Housing Stability Case Managers for post-shelter case support to maintain their housing. This past fiscal year, this program provided case management for 86 households and 142 individuals; 94% of those households were able to maintain stable housing. CRH also administers a HUD funded Housing First/Permanent Supportive Housing Program for chronically homeless individuals.

In December of 2022, Cross Roads House became the designated Emergency Overnight Warming Center for Rockingham county, providing shelter during extreme weather to anyone in need of safe shelter. This "shelter within the shelter" service is offered based on a specific set of weather criteria and is posted to all human services agencies across the county when open.

Cross Roads House provides a vital service to the great NH Seacoast area with access to critical emergency shelter, assistance in finding stable housing, partnerships with local agencies, and post-

shelter case management support, all with the purpose of getting unhoused individuals and families stabilized and into permanent housing where they can thrive as contributing members of our community.

#### **AUDIT AND EVALUATION**

Does your organization have an annual CPA audit or other financial statement? Yes

If yes, please submit most recent audit or financial statements as an attachment to this application. SEE ATTACHED

Is your organization evaluated by outside agencies or programs? Yes

If yes, please note the agency/program and how often the evaluation occurs. The State of New Hampshire, through the Bureau of Housing Supports (BHS), audits our program for regulatory and financial compliance. The United Way of the Greater Seacoast conducts organizational and financial reviews during each grant cycle. During funding renewal years, the United Way may also conduct site visits. Also, the Planning Departments of the cities of Dover, Rochester, and Portsmouth perform annual reviews for CDBG funds.

BOARD OF DIRECTORS		
Name	Residence (city/town)	
Mike Adams	Greenland, NH	
Mike Ambrogi	North Hampton, NH	
Bob Bear	Rye Beach, NH	
Chris Bellmare	Rye, NH	
Suzanne Bresette	North Hampton, NH	
Bob Brown (Treasurer)	North Hampton, NH	
Ken Cohen	Kensington, NH	
Denis Dillon	Rye, NH	
Kathy Drew	Rye, NH	
Brian Gibb	Portsmouth, NH	
Steven Goddard	Kittery Point, ME	
Jason Gregoire (Secretary)	Exeter, NH	
Lisa LeBlanc	West Newbury, MA	
Shaun Mathews	New Castle, NH	
Vanda Moore (Vice President)	Greenland, NH	
Teresa Palmer	Portsmouth, NH	
Lex Scourby	Portsmouth, NH	
Chuck Silva (President)	Portsmouth, NH	
Robert Stevens	Portsmouth, NH	
Ben St. Jean	Portsmouth, NH	
Andrea Williamson	Greenland, NH	

#### **BUDGET: ACTIVITY or PROJECT**

Use box 1 or 2 below to provide a budget for the proposed activity or project. Include all proposed expenses. Note: Documentation must be kept that clearly tracks the use of the CDBG funds for the requested activities.

1. Public Services				
	A	В	A + B	
	Dover CDBG Funds Requested	Other Funding*	Total Proposed Budget	
Office Supplies		20,113	20,113	
Utilities		112,102	112,102	
Repairs/Maintenance		177,582	177,582	
Travel		7,801	7,801	
Salaries (List relevant positions)	15,000	1,644,116	1,659,116	
**Direct Care Staff				
Other: Resident Services		464,440	464,440	
Professional Fees & Event Costs		78,500	78,500	
Insurance & Bad Debt		50,590.00	50,590.00	
Marketing		11,500	11,500	
TOTAL PROPOSED BUDGET:	15,000	2,566,744	2,581,744	

2. Public Facilities				
	Α	В	A + B	
	Dover CDBG Funds Requested	Other Funding*	Total Proposed Budget	
Hard Costs Note: Federal wage rates		cts. Applicants are encourage	ged to obtain	
estimates that reflect Davis Bacon wag	e rates estimates.			
Construction				
Other (list)				
Total Hard Costs				
Soft Costs				
Acquisition				
Appraisals				
Design/Engineering				
Other(list):				
Total Soft Costs				
TOTAL PROPOSED BUDGET:				

<sup>\*</sup> Use the following table (*Activity or Project Funding Sources*) to identify other funding sources that will be used for this specific activity or project.

#### **ACTIVITY OR PROJECT FUNDING SOURCES**

**Other Funding Sources** - please indicate the source and amount of other funding committed, pending or proposed that will be used *for this activity or project*.. Do not include Dover CDBG amount requested.

Funding Source (Name(s) of funding source(s))	Committed, Pending or Proposed Amount (\$):		Total Amount (\$)	Explanation
	Committed:			
Federal:	Pending:			
	Proposed:	517,142	517,142	
	Committed:			
State:	Pending:			
	Proposed:	433,900	433,900	
	Committed:			
Local:	Pending:			
	Proposed:	95,000	95,000	
	Committed:			
Private:	Pending:			
	Proposed:	1,446,836	1,446,836	
	Committed:			
Portsmouth CDBG:	Pending:			
	Proposed:	18,500	18,500	
	Committed:			
Rochester CDBG:	Pending:			
	Proposed:		15,000	
	Committed:			
Other:	Pending:			United Way
	Proposed:	34,650	34,650	Office Way
	Committed:			
Total:	Pending:	2,561,028	0.504.000	
	Proposed:	2,001,020	2,561,028	

**Organizational Commitment**: For *public facility projects* (building addition, new roof, replacement windows, etc.) – indicate the amount of funds that the organization will be contributing to the project.

Funding Source (Name of Parent Organization)	Committed, Pending or Proposed Amount (\$)		Explanation
	Committed:		
	Pending:		
	Proposed:		
Total:			

#### **BUDGET: ORGANIZATION**

Please provide a breakdown of your <u>organization's</u> overall annual budget. Please indicate the dates of your budget period, i.e. July 1 to June 30 or January 1 to December 31.

Budget Period: from to	Current Year	Next Year (projected)
REVENUES		
Federal Funds	517,142	542,999
State Funds	433,900	455,595
Foundations/Private Contributions	1,695,303	1,780,068
United Way	33,000	34,650
Fundraising or other income	120,000	126,000
Other - Municipalities	95,000	99,750
Community Dev. Block Grant (include anticipated request)	48,500	48,500
TOTAL REVENUE	<mark>2,942,845</mark>	3,087,562
EXPENSES		
Salaries	1,941,459	2,038,532
Fringe Benefits	167,292	175,656
Supplies (include printing/copying)	22,500	23,625
Travel	10,800	11,340
Training	8000	8400
Communications		
Audit	28,000	29,400
Property Maintenance	87,378	91,747
Service Contracts		
Construction Supplies/Materials		
Other (describe)		
TOTAL EXPENSES	1,189,549	1,249,026
NET (Income - Expenses)		

#### ORGANIZATION: SCHEDULE OF EXPENDITURES OF FEDERAL AWARDS

Federal Grantor/Pass-	Federal CDFA	Pass-Through	Passed Through to	Total Federal
Through	Number	Entity's	Subrecipient	Expenditures
Grantor/Program or Cluster Title		Identifying Number		

U.S. Dept. of	Permanent Supportive Housing	\$349,909	\$349,909
Direct Program	[Program Name]		
Passed Through	[Entity Name]	\$	\$
	[Program Name]		
Total U.S. Dept. of	[Agency Name]	\$	\$
U.S. Dept. of	USDA	\$	\$
Direct Program	USDA Kids Meals		\$3,620
Passed Through	[Entity Name]	\$	\$
	[Program Name]		
Total U.S. Dept. of	[Agency Name]	\$	\$
U.S. Dept. of	EFPS	\$52,534	\$52,534
Direct Program	[Program Name]		
Passed Through	[Entity Name]	\$	\$
	[Program Name]		
Total U.S. Dept. of	[Agency Name]	\$	\$
Total Expenditure of Federal Awards		\$406,063	\$406,063
NH Dept. of	State Grant in Aid	\$311,987	\$311,987
	[Program Name]		
Total NH Dept. of	[Agency Name]	\$	\$
NH Dept. of	[Agency Name]	\$	\$
	[Program Name]		
Total NH Dept. of	[Agency Name]	\$	\$
NH Dept. of	Town Municipalities	\$94,950	\$94,950
	[Program Name}		
Total NH Dept. of	[Agency Name]	\$	\$
Local Assistance:	[Agency Name]	\$	\$
	[Program Name]		
Total Local Assistance:	[Agency Name]	\$	\$
Total State and Local Awards		\$406,937	\$406,937
TOTAL FEDERAL, STATE, & LOCAL ASSISTANCE		\$813,000	\$813,000

I CERTIFY THAT THE INFORMATION CONTAINED IN THIS APPLICATION IS TRUE AND CORRECT AND THAT IT CONTAINS NO FALSIFICATIONS, MISREPRESENTATIONS, INTENTIONAL OMISSIONS, OR CONCEALMENT OF MATERIAL FACTS.

\_\_\_\_\_\_

Willoop ando **SIGNATURE DATE 11/17/23** \_WILDOLFO ARVELO\_\_ TITEE EXECUTIVE DIRECTOR

PRINTED NAME

#### FFATA Checklist (contracts \$30,000 and over)

The Federal Funding Accountability and Transparency Act (FFATA) require the Office of Management and Budget (OMB) to maintain a single, searchable website that contains information on all Federal spending awards. As part of this, the City of Dover's CDBG program requires all agencies that meet the following thresholds to report when the agencies:

- had a gross income, from all sources, over \$300,000 in the agency's previous tax year, and
- have been awarded \$30,000 and over.

Please check box, sign and date below and return form if your agency  $\underline{\text{does not}}$  meet the above thresholds.

To Be Filled Out By Dover CDBG Staff			
Award title descriptive of the funding action			
CFDA program number for grant	14.218		
Program source	CDBG		
Amount of award			
To Be Filled Out By Agency			
Name of agency receiving award			
Address of the entity including:			
Place of performance including:			
Congressional district			
Total compensation and names of top five executives*	1.		
	2.		
	3.		
	4.		
	5.		
DUNS number			
Central Contractors Registration (CCR) number**			

#### \*Must give total compensation and names of top five executives if:

(1) More than 80% of annual gross revenues are from the federal government, and those revenues are greater than \$25M annually, <u>and</u> (2) Compensation information is not already available through reporting to the SEC. \*\*Note: Because CCR registration expires annually, grantees are required to update their CCR information annually.

#### How do you get a DUNS number?

The unique identifier used in reporting to FFATA is the entity's Dun & Bradstreet (D&B) Data Universal Numbering System (DUNS) Number. For subgrantees, OMB has issued interim final guidance requiring such recipients to obtain a valid DUNS number. <a href="https://fedgov.dnb.com/webform">DUNS numbers may be requested via the web at:</a>
<a href="https://fedgov.dnb.com/webform">https://fedgov.dnb.com/webform</a>

**What is a CCR	and how do	vou reaister?
-----------------	------------	---------------

CCR stands for Central Contractor Registration, which is the primary registrant database for the U.S. Federal Government. CCR collects, validates, stores, and disseminates data in support of agency acquisition missions.

The link to information needed to register and become familiar with CCR is provided below. Registration information: http://www.ccr.gov/startregistration.aspx

Signature of Authorized Person	Date
<del></del>	

# Cross Roads House Profit & Loss

July 2022 through June 2023

Ordinary Income/Expense Income CDBG Capital Funds for Projects	16,636.79
	16,636.79
Contributions and Donations	2,173,085.52
Fundraising Events	84,995.07
Greenleaf Income	74,584.25
Municipalities	132,728.48
NH Charitable Distribution State & Federal Grants	-5,443.10 718,050.28
United Way & Other Grants	21,202.31
Total Income	3,215,839.60
Gross Profit	3,215,839.60
Expense	
Administrative	119,014.15
Bad Debts	8,054.14 -420.00
Bank Service Charges Insurance	50,590.02
Marketing	141,357.87
Occupancy Costs	355,784.05
Professional Fees	27,901.51
Resident Services	347,006.05
Staffing/Payroll Expense	1,749,264.59
Utilities	123,149.41
Total Expense	2,921,701.79
Net Ordinary Income	294,137.81
Other Income/Expense Other Income Capital Campaign Income	205,000.00
Court Mandated Payment to CRH	85.47
Covid Income	378,384.15
Dividends & Interest	83,074.86
Emergency Shelter Income	268,413.24
NH Statewide Community Housing Poker Income	6,280.00 110,457.99
Realized Gain/Loss	-32,288.02
Unrealized Gain/Loss	377,208.54
Venture Grant	1,300.00
Total Other Income	1,397,916.23
Other Expense Covid Expense	57,456.85
Depreciation Expense	201,724.23
Total Other Expense	259,181.08
Net Other Income	1,138,735,15
Net Income	1,432,872.96

# **APPLICATION: DOVER CDBG FY25**

APPLICANT INFORMATION					
Organization Dover Publi	c Welfare	Tax ID	02-6000230		
Name of Program or Project S	ecurity Deposit Program				
Name of Executive Director Da	avid Balian				
Mailing Address 61 Locust Stre	et, Suite 334, Dover NH 03820	)			
Physical Address					
Contact Person David Balian		603-516-650	0		
<b>E-Mail</b> d.balian@dover.nh.gov	E-Mail d.balian@dover.nh.gov Website www.dover.nh.gov				
Please Identify the Type of Org	anization Applying for Funds	(Note: More th	an one may apply)		
501(c)(3) Government	<del>-</del> ' ' ' ' ' <del>-</del> ' ' ' ' ' ' ' ' ' ' ' ' ' ' ' ' ' ' '			<b>x</b> ☐ Unit of	
Faith-based Organization	Faith-based Organization Institution of Higher Education				
Other (Explain):					
Tax ID # 02-6000230					
SAM UEI # CJFYYJTK9TE5 SAM Expiration Date 2/22/2023					

## **ACTIVITY or PROJECT INFORMATION**

ACTIVITY OR PROJECT INFO	RMATION
Amount of Dover CDBG funds requested for activity/project: \$ 5000	).00
Provide a <u>very brief</u> summary of the <u>activity</u> or <u>project</u> for which th two sentences (i.e. After School Care for K-4 <sup>th</sup> grade students. Report of move into an apartment when they cannot afford Security Deposi	rir of homeless shelter roof.) To assist people of Dover

# PROJECT LOCATION

Location(s) where services will be provided or physical improvements will be made. City of Dover Welfare Department

BENEFICIARIES				
Beneficiaries:				
For <u>FY 2025</u> (7/1/2024 – 6/30/2025) please provide the <i>estimated</i> number of unduplicated Dover beneficiaries that will benefit from this CDBG funded activity or project, not necessarily your entire client population (Note: these numbers will be monitored during the funding year): 4 Households				
For FY 2023 (7/1/2022 – 6/30/2023) please provide the number of unduplicated Dover beneficiaries that benefited from this activity or program, not necessarily your entire client population: 3				
Were Dover CDBG funds used to fund this activity or project in FY 2024 (7/1/2023 – 6/30/2024): Yes				
If so, how much? \$				
Beneficiary type: (e.g. Homeless Individuals, Low-Income Households, etc.) Homeless individuals and families, low income households and families.				
CLIENT POPULATION				
Does your organization have criteria/protocols in place that are used to determine when clients will or will not receive assistance for this program or activity?:x Yes No				
If yes, are the criteria/protocols in writing?:x Yes No				
NARRATIVE – <u>Public SERVICE</u> ACTIVITY OR PROGRAM <u>Only</u>				
Please provide a detailed description for the proposed <u>activity</u> (not the organization). This section should describe the use of funds, why the funds are needed and how the funds will ultimately benefit Dover low-moderate income individuals. To shelter those who are currently homeless and assist those individuals and families who are unstably housed to procure stable and permanent housing. Being able to provide Security Deposits will allow families and individuals without the financial resources to move into secure permanent housing rather than stay in a shelter or be in unsafe or doubled up housing situations. This service was provided by a local CAP agency in the past year via NHRAP funds but is no longer available.				
Please indicate who prepared the overall cost estimate for the activity. David Balian				
NARRATIVE - <u>Public FACILITY</u> ACTIVITY OR PROJECT <u>ONLY</u>				
Please provide the following information for the proposed <u>project</u> (not the organization):				
Describe the nature of the project:				
Describe how the project will ultimately benefit Dover low/moderate income individuals or Dover presumed benefit populations:				
Proposed project starting date:				
Proposed project completion date:				

Provide a total project cost broken down by major phases of the project (purchase property, clearing & grading,

foundation, building construction, etc.):

Note: Written estimates, <u>based upon the information provided above</u>, are required and must be submitted with this application. Estimates must be prepared by qualified individuals/companies. Please include three estimates.

PERFORMANCE OUTCOME MEASURES				
Provide the <u>outcomes</u> proposed & the <u>method of measurement</u> . You may list multiple outcomes.				
Outcome Measurement				
Example 1: Decrease in number of "latch-key kids"  Example 2: Decreased dependence on emergency care facilities for non-emergency care of low/mod adults	Example 1: # of children who participate in afterschool program  Example 2: Increase in number of low/mod income residents that seek care from health program.			
Decrease number of people in temporary shelter and doubled up situations because they cannot afford both first months rent and security deposit.	Number of shelter spaces that open up and shorter shelter wait list times.			
Decrease the number of people living in cars and other unsafe locations.	People move into permanent housing.			

### **DESCRIPTION OF ORGANIZATION**

Please provide a description for the <u>organization or agency</u> that is undertaking the activity or project. Dover Public Welfare

### **AUDIT AND EVALUATION**

Does your organization have an annual CPA audit or other financial statement? Yes

If yes, please submit most recent audit or financial statements as an attachment to this application.

Is your organization evaluated by outside agencies or programs? Yes

If yes, please note the agency/program and how often the evaluation occurs. Yearly

BOARD OF DIRECTORS			
Name Residence (city/town)			

# **BUDGET: ACTIVITY or PROJECT**

Use box 1 or 2 below to provide a budget for the proposed activity or project. Include all proposed expenses. Note: Documentation must be kept that clearly tracks the use of the CDBG funds for the requested activities.

1. Public Services					
	Α	В	A + B		
	Dover CDBG Funds Requested	Other Funding*	Total Proposed Budget		
Office Supplies	0	City of Dover			
Utilities	0	City of Dover			
Repairs/Maintenance	0	City of Dover			
Travel	0	City of Dover			
Salaries (List relevant positions)	0	City of Dover			
Other:					
Security Deposit Program	\$5000		\$5000		
TOTAL PROPOSED BUDGET:	\$5000		\$5000		

2. <u>Public <b>Facilities</b></u>					
	Α	В	A + B		
	Dover CDBG Funds	Other Funding*	Total Proposed		
4. 42	Requested		Budget		
Hard Costs Note: Federal wage rates may	, apply for some projects. Ap	oplicants are encouraged to obt	ain estimates that		
reflect Davis Bacon wage rates estimates.					
Construction					
Other (list)					
Total Hard Costs					
Soft Costs					
Acquisition					

Appraisals		
Design/Engineering		
Other(list):		
Total Soft Costs		
TOTAL PROPOSED BUDGET:		

<sup>\*</sup> Use the following table (*Activity or Project Funding Sources*) to identify other funding sources that will be used for this specific activity or project.

### **ACTIVITY OR PROJECT FUNDING SOURCES**

**Other Funding Sources** - please indicate the source and amount of other funding committed, pending or proposed that will be used <u>for this activity or project</u>, if any. *Do not include Dover CDBG amount requested*.

Funding Source (Name(s) of funding source(s))		ed, Pending or d Amount (\$):	Total Amount (\$)	Explanation
	Committed:			
Federal:	Pending:			
	Proposed:			
	Committed:			
State:	Pending:			
	Proposed:			
	Committed:			
Local:	Pending:			
	Proposed:			
	Committed:			
Private:	Pending:			
	Proposed:			
	Committed:			
Portsmouth CDBG:	Pending:			
	Proposed:			
	Committed:			
Rochester CDBG:	Pending:			
	Proposed:			
	Committed:			
Other:	Pending:			
	Proposed:			
	Committed:			
Total:	Pending:			
	Proposed:			

**Organizational Commitment**: For public facility projects (building addition, new roof, replacement windows, etc.) – indicate the amount of funds that the organization will be contributing to the project.

Funding Source (Name of Parent Organization)	Committed, Pending or Proposed Amount (\$)		Explanation
	Committed:		
	Pending:		
	Proposed:		
Total:			

## **BUDGET: ORGANIZATION**

Please provide a breakdown of your <u>organization's</u> overall annual budget. Please indicate the dates of your budget period, i.e. July 1 to June 30 or January 1 to December 31.

Budget Period: from 7/1/2022 to 6/30/2023	Current Year	Next Year (projected)
REVENUES		
Federal Funds		
State Funds		
Foundations/Private Contributions		
United Way		
Fundraising or other income		
Other (describe)		
Community Dev. Block Grant (include anticipated request)	\$5000	\$10,000
TOTAL REVENUE	\$5000	
EXPENSES		
Salaries		
Fringe Benefits		
Supplies (include printing/copying)		
Travel		
Training		
Communications		
Audit		
Property Maintenance		
Service Contracts		
Construction Supplies/Materials		
Other (describe)		
TOTAL EXPENSES	\$5000	\$10,000

NET (Income - Expenses)	\$4500	\$10000
NET (IIICOTTE - Experises)	7 <del>4</del> 300	210000

### ORGANIZATION: SCHEDULE OF EXPENDITURES OF FEDERAL AWARDS

	Federal Grantor/Pass- Through Grantor/Program or Cluster Title	Federal CDFA Number	Pass-Through Entity's Identifying Number	Passed Through to Subrecipient	Total Federal Expenditures
U.S. Dept. of	[Agency Name]			\$	\$
Direct Program	[Program Name]				
Passed Through	[Entity Name]			\$	\$
	[Program Name]				
Total U.S. Dept. of	[Agency Name]			\$	\$
U.S. Dept. of	[Agency Name]			\$	\$
Direct Program	[Program Name]				
Passed Through	[Entity Name]			\$	\$
	[Program Name]				
Total U.S. Dept. of	[Agency Name]			\$	\$
U.S. Dept. of	[Agency Name]			\$	\$
Direct Program	[Program Name]				
Passed Through	[Entity Name]			\$	\$
	[Program Name]				
Total U.S. Dept. of	[Agency Name]			\$	\$
Total Expenditure of Federal Awards				\$	\$
NH Dept. of	[Agency Name]			\$	\$
	[Program Name]				
Total NH Dept. of	[Agency Name]			\$	\$
NH Dept. of	[Agency Name]			\$	\$
•	[Program Name]				
Total NH Dept. of	[Agency Name]			\$	\$
NH Dept. of	[Agency Name]			\$	\$
•	[Program Name]				

Total NH Dept. of	[Agency Name]		\$ \$
Local Assistance:	[Agency Name]		\$ \$
	[Program Name]		
Total Local Assistance:	[Agency Name]		\$ \$
Total State and Local			\$ \$
Awards			
TOTAL FEDERAL, STATE, &			\$ \$
LOCAL ASSISTANCE			

I CERTIFY THAT THE INFORMATION CONTAINED IN THIS APPLICATION IS TRUE AND CORRECT AND THAT IT CONTAINS NO FALSIFICATIONS, MISREPRESENTATIONS, INTENTIONAL OMISSIONS, OR CONCEALMENT OF MATERIAL FACTS.

	12/12/2023
SIGNATURE	DATE
DAVID BALIAN	DIRECTOR OF PUBLIC WELFARE
PRINTED NAME	TITLE

### FFATA Checklist (contracts \$30,000 and over)

The Federal Funding Accountability and Transparency Act (FFATA) require the Office of Management and Budget (OMB) to maintain a single, searchable website that contains information on all Federal spending awards. As part of this, the City of Dover's CDBG program requires all agencies that meet the following thresholds to report when the agencies:

- had a gross income, from all sources, over \$300,000 in the agency's previous tax year, and
- have been awarded \$30,000 and over.

То	Be Filled Out By Dover CDBG Staff
Award title descriptive of the funding	
CFDA program number for grant	
Program source	CDBG
Amount of award	CDBG
120000000000000000000000000000000000000	To Be Filled Out By Agency
Name of agency receiving award	\ \ \ \ \ \ \ \ \ \ \ \ \ \ \ \ \ \ \
Address of the entity including:	
Place of performance including:	
Congressional district	
Congressional district	1.
	2.
Total compensation and names of top five	3.
executives*	4.
	5.
DUNS number	
Central Contractors Registration (CCR) number**	
innually, <u>and</u> (2) Compensation information is n egistration expires annually, grantees are require How do you get a DUNS number? The unique identifier used in reporting to FFA System (DUNS) Number. For subgrantees, Ol	from the federal government, and those revenues are greater than \$25M not already available through reporting to the SEC. **Note: Because CCR and to update their CCR information annually.  ATA is the entity's Dun & Bradstreet (D&B) Data Universal Numbering MB has issued interim final guidance requiring such recipients to obtain the requested via the web at: http://fedgov.dnb.com/webform
Government. CCR collects, validates, stores,	ion, which is the primary registrant database for the U.S. Federal and disseminates data in support of agency acquisition missions. I become familiar with CCR is provided below.
Signature of Authorized Person	Date
Title	

# **APPLICATION: DOVER CDBG FY25**

APPLICANT INFORMATION			
Organization HAVEN Violence Prevention & Support Se	rvices		
Name of Program or Project Domestic Violence & Housing	Program		
Name of Executive Director Kathy Beebe			
Mailing Address 20 International Drive, Ste 300, Portsmout Physical Address same and Confidential Shelter Location	n NH 03801		
Contact Person Kathy Beebe Phone 603-766-4362			
E-Mail kbeebe@havennh.org	Website www.havennh.org		
Please Identify the Type of Organization Applying for Fund	(Note: More than one may apply)		
501(c)(3) For-profit at Government	For-profit authorized under 570.201(o) Unit of		
Faith-based Organization Institution of Higher Education			
Other (Explain):			
Tax ID # 02-0337620			
SAM UEI # QBL1NLSB4U51	SAM Expiration Date 9/24		

# **ACTIVITY or PROJECT INFORMATION**

ACTIVITY OR PROJECT INFORMATION
Amount of Dover CDBG funds requested for activity/project: \$ 7500
Provide a <u>very brief</u> summary of the <u>activity</u> or <u>project</u> for which the funds are requested. Keep responses to one or two sentences (i.e. After School Care for K-4 <sup>th</sup> grade students. Repair of homeless shelter roof.)  HAVEN is the only agency that provides emergency shelter to domestic violence victims in Strafford County who are in imminent danger and fleeing abuse. Funds requested will pay a portion (approximately 5%) of the rental costs of our Strafford County 6-unit Domestic Violence shelter.

PROJECT LOCATION
Location(s) where services will be provided or physical improvements will be made.
HAVEN will provide services to victims in our new leased 6 unit confidential shelter in Strafford County.

#### **BENEFICIARIES**

Beneficiary type:

Those receiving shelter are low income, homeless victims of domestic violence fleeing imminent danger. Housing clients are low-income who are seeking safe, permanent housing. shelter, some are in unsafe homes

but all are low income

#### **Beneficiaries:**

For FY 2025 (7/1/2024 – 6/30/2025) please provide the estimated number of unduplicated Dover beneficiaries that will benefit from this CDBG funded activity or project, not necessarily your entire client population (Note: these numbers will be monitored during the funding year):

10 Dover beneficiaries will access shelter and housing assistance or have an estimated 150 shelter bed nights.

For FY 2023 (7/1/2022 – 6/30/2023) please provide the number of unduplicated Dover beneficiaries that benefited from this activity or program, not necessarily your entire client population:

Last year we served 66 Dover domestic violence victims. These figures are based on total Dover clients and not just those assisted in our shelter and housing programs, so we havereduced the estimated number in the previous question for this application.

Were Dover CDBG funds used to fund this activity or project in FY 2024 (7/1/2023 – 6/30/2024): yes

If so, how much? \$ 7500.00

CLIENT POPULATION			
Does your organization have criteria/protocols is assistance for this program or activity?: X If yes, are the criteria/protocols in writing?:			

#### NARRATIVE - PUBLIC SERVICE ACTIVITY OR PROGRAM ONLY

Please provide a detailed description for the proposed activity (not the organization). This section should describe the use of funds, why the funds are needed and how the funds will ultimately benefit Dover low-moderate income individuals.

During the pandemic, HAVEN saw an increased need in victims of domestic violence seeking shelter and had to you area hotels to increase our shelter capacity. This model was not effective, so in 2022 HAVEN has leased a six-unit apartment building to increase our capacity from four-bedrooms to 11 bedrooms.

The goal at HAVEN is to help transition every domestic violence victim/survivor into safe, affordable, permanent housing. For individuals staying in the shelter and those fleeing abuse that do not end up staying in shelter, HAVEN utilizes community resources and creates a comprehensive support system with peer counseling, support groups, financial empowerment and advocacy tailored to each survivor's individual and long-term needs. HAVEN also maintains relationships with area housing organizations, community action programs and other homeless shelter agencies to assist survivors in locating permanent housing.

HAVEN does not place any restrictions on how long a survivor can stay in shelter but work with each survivor on understanding the need to be actively searching for permanent housing and focus on their individual needs to insure progress toward their goals of safety and self-sufficiency. HAVEN utilizes the empowerment model and works with each survivor to determine their individual or family long-term needs. By utilizing this framework, where survivors are considered experts in their own lives, HAVEN strives to reduce the length of stay in our shelter as well as move more survivors into permanent housing.

The funds requested will allow HAVEN to partially fund (5%) our rental costs of the new 6-unit emergency shelter where staff will provide support and services to Dover domestic violence victims through the following methods:

- Assisting with establishment of financial goals and financial planning toward the goal of obtaining self-sufficiency through financial literacy and other supports;
- Assisting families with collateral needs related to locating safe and permanent housing, including job readiness, life skills development and securing child care;
- Prioritizing requests and providing flexible funding assistance for families enrolled in HAVEN's Housing First program

Please indicate who prepared the overall cost estimate for the activity. Kathy Beebe, Executive Director

### NARRATIVE - PUBLIC FACILITY ACTIVITY OR PROJECT ONLY

Please provide the following information for the proposed project (not the organization):

Describe the nature of the project:

Describe how the project will ultimately benefit Dover low/moderate income individuals or Dover presumed benefit populations :

Proposed project starting date:

Proposed project completion date:

Provide a total project cost broken down by major phases of the project (purchase property, clearing & grading, foundation, building construction, etc.):

Note: Written estimates, <u>based upon the information provided above</u>, are required and must be submitted with this application. Estimates must be prepared by qualified individuals/companies. Please include three estimates.

PERFORMANCE OUTCOME MEASURES			
Provide the <u>outcomes</u> proposed & the <u>method of measurement</u> . You may list multiple outcomes.			
Outcome	Measurement		
Example 1: Decrease in number of "latch-key kids" Example 2: Decreased dependence on emergency care facilities for non-emergency care of low/mod adults	Example 1: # of children who participate in afterschool program Example 2: Increase in number of low/mod income residents that seek care from health program.		
<ul> <li>Increase access to safety planning and services for domestic violence victims in imminent danger and trying to overcome barriers to fleeing abuse.</li> </ul>	<ul> <li>Number of Dover domestic violence victims that seek assistance from HAVEN 24-hour services or stay in our emergency shelter.</li> </ul>		
Increase number of Dover domestic violence victims who are safe and free from abuse.	<ul> <li>Number of individuals who are safe and on the road to self-sufficiency in the aftermath of do- mestic violence.</li> </ul>		
Increase number of Dover domestic violence victims to obtain housing.	<ul> <li>Number of Individuals either leaving the shelter or go directly from their homes into safe and permanent housing.</li> </ul>		

#### **DESCRIPTION OF ORGANIZATION**

### Please provide a description for the organization or agency that is undertaking the activity or project.

HAVEN, the largest violence prevention and support services agency in NH, is dedicated to addressing public health through violence prevention and improving the well-being of children and families. Preventing abuse and providing support for those impacted by domestic and sexual violence can lead to healthier and more secure children and adults. Our mission is to prevent sexual assault, domestic violence and stalking and to support and empower women, men, youth and families to heal from abuse and rebuild their lives.

HAVEN accomplishes this mission through Prevention Education, Client Services, and Shelter and Housing. Education has a longstanding reputation working with local schools and thousands of kids each year to provide evidence-based programming to increase resiliency. HAVEN's 24/7 client services program that includes information and referral services; a 24-hour confidential crisis and support hotline; accompaniment and support at police stations, hospital emergency rooms, courts and local Child Advocacy Centers; and support groups. The goal of the client services program is to ensure that individuals and their non-offending family members have access to the support they need and deserve in the aftermath of domestic or sexual violence.

HAVEN also provides emergency shelter for victims of domestic violence who are in imminent danger and fleeing abuse. The shelter program provides temporary shelter until a domestic violence victim is ready to transition into safe permanent housing. In 2017, HAVEN implemented our Housing First initiative that engages landlords and finds housing for victims who are not in imminent danger but still need safe housing. Survivors work with HAVEN staff in identifying additional support systems, basic needs, and potential barriers related to the survivor's health and well-being, including transportation and permanent housing. The goal at HAVEN is to prevent family homelessness and keep domestic violence victims in their homes or help transition them into safe and permanent housing. HAVEN utilizes the empowerment model and works with each survivor to determine their individual or family long-term needs. HAVEN has a 45-year proven track record of helping individuals and families impacted by domestic violence to rebuild their lives.

Does your organization have an annual CPA audit or other financial statement? yes

If yes, please submit most recent audit or financial statements as an attachment to this application.

Is your organization evaluated by outside agencies or programs? Yes

If yes, please note the agency/program and how often the evaluation occurs. NH Coalition Against Domestic and Sexual Violence (NHCADSV) monitors HAVEN, as well as other federal agencies, such as the Department of Justice, as their audit schedules require, typically biannually

BOARD OF DIRECTORS			
Name	Residence (city/town)		
Valerie Berezin, Chair	Stratham NH		
Deb Iwanicki, Vice Chair	Wolfeboro, NH		
Mary Clark, Secretary	Kittery, Maine		
Marc Ouellette, Treasurer	Kennebunk, Maine		
Kim Gibson, Immediate Past Chair	Barrington, NH		
Jesse Antosiewicz	Barrington, NH		
Jayne Begala	Portsmouth, NH		
Catherine Bonneau	Milton, NH		
Bobby Eckstein	South Berwick, Maine		
Kristina Goumas	Portsmouth, NH		
Maxx Graves	Greenland, NH		
Stephanie Johnson	Lee NH		
Cait Massey	Dover, NH		
Steve Pappajohn	Madbury, NH		
Devan Quinn	Portsmouth, NH		

### **BUDGET: ACTIVITY or PROJECT**

Use box 1 or 2 below to provide a budget for the proposed activity or project. Include all proposed expenses. Note: Documentation must be kept that clearly tracks the use of the CDBG funds for the requested activities.

1. Public Services			
	Α	В	A + B
	Dover CDBG Funds	Other Funding*	Total Proposed
	Requested	Other Funding	Budget
Office Supplies		23,000	23,000
Utilities		48,648	48,648
Repairs/Maintenance		57,107	57,107
Travel		33,000	33,000

Salaries (List relevant positions)		791,536	791,536
Shelter and Housing Manager		57,500	57,500
Client Services, Housing and Shelter Staff		778,949	778,949
Staff Fringe		368,283	368,283
Other: Office Rent		93,686	93,686
Shelter Lease/Maintenance	7500	198,735	206,235
HR Insurance Org Expenses		221,960	221,960
Program Expenses		356,617	356,617
TOTAL PROPOSED BUDGET:		\$3,306,521	\$3,306,521

2. <u>Public <b>Facilities</b></u>			
	Α	В	A + B
	Dover CDBG Funds Requested	Other Funding*	Total Proposed Budget
Hard Costs Note: Federal wage rates may	apply for some projects. Ap	plicants are encouraged to obt	ain estimates that
reflect Davis Bacon wage rates estimates.			
Construction			
Other (list)			
Total Hard Costs			
Soft Costs			
Acquisition			
Appraisals			
Design/Engineering			
Other(list):			
Total Soft Costs			
TOTAL PROPOSED BUDGET:			

<sup>\*</sup> Use the following table (*Activity or Project Funding Sources*) to identify other funding sources that will be used for this specific activity or project.

### **ACTIVITY OR PROJECT FUNDING SOURCES**

**Other Funding Sources** - please indicate the source and amount of other funding committed, pending or proposed that will be used *for this activity or project*.. *Do not include Dover CDBG amount requested*.

**Organizational Commitment**: For <u>public facility projects</u> (building addition, new roof, replacement windows, etc.) – indicate the amount of funds that the organization will be contributing <u>to the project</u>.

Funding Source	Committed, Pending or Pro-	Total	Explanation
(Name(s) of funding	posed Amount (\$): FY23	Amount	
source(s))		(\$)	

Federal:	Committed: Pending: Proposed:	1,392,042	1,457,528	Additional funding was granted to HAVEN at year end for 3 federal grants
State:	Committed: Pending: Proposed:	495,586	522,392.78	Additional funding was granted to HAVEN at year end for DVPP and BDAS
Local:	Committed: Pending: Proposed:	115,000	139,366	Some Municipalities did not commit, but we did receive funding from them within the FY23 year.
Private:	Committed: Pending: Proposed:	535,000 and \$15,500	716,298.54 and \$26,672.36	\$716,298.54 raised in private dollars and \$26,672.30 was received in Honorarium dollars for the efforts at time spent in schools for the Education teams.
Portsmouth CDBG:	Committed: Pending: Proposed:	14,500	6810.87	
Dover CDBG:	Committed: Pending: Proposed:	5570.00	5570.00	
Other:	Committed: Pending: Proposed:	8900.00	18,484.	
Total:	Committed: Pending: Proposed:		2,893,122	

## **BUDGET: ORGANIZATION**

Please provide a breakdown of your <u>organization's</u> overall annual budget. Please indicate the dates of your budget period, i.e. July 1 to June 30 or January 1 to December 31.

Budget Period: from July 1 to June 30	Current Year	Next Year (projected)
REVENUES	FY24	FY25
Federal Funds	1,563,786.50	1,400,000
State Funds	488,490.00	485,000
Foundations/Private Contributions	501,744.50	750,000
United Way	15,000.00	15,000
Fundraising or other income	310,000.00	250,000
Other (describe) Municipalities, honorarium, in-kind	147,500.00	150,000
Community Dev. Block Grant (include anticipated request)  Rochester and Dover	10,000.00	10,000

TOTAL REVENUE	3,036,521.00	\$3,060,000
EXPENSES		
Salaries	1,627,985.00	1,750,000
Fringe Benefits	368,283.00	485,000
Supplies (include printing/copying)	74,978.00	65,000
Travel	33,000.00	35,000
Training	15,000.00	10,000
Communications	39,648.00	20,000
Audit	21,000.00	23,000
Property Maintenance/Office & Shelter rents	299,921.00	315,000
Service Contracts	75,500.00	65,000
Construction Supplies/Materials		
Other (describe) Direct Client Support and rental assistance, organizational, and fundraising expenses	481,206.00	292,000
TOTAL EXPENSES	3,036,521.00	\$3,060,000
NET (Income - Expenses)	0	

### See attachment B

### ORGANIZATION: SCHEDULE OF EXPENDITURES OF FEDERAL AWARDS

	Federal Grantor/Pass- Through Grantor/Program or Cluster Title	Federal CDFA Number	Pass-Through Entity's Identifying Number	Passed Through to Subrecipient	Total Federal Expenditures
U.S. Dept. of	[Agency Name]			\$	\$
Direct Program	[Program Name]				
Passed Through	[Entity Name]			\$	\$
	[Program Name]				
Total U.S. Dept. of	[Agency Name]			\$	\$
U.S. Dept. of	[Agency Name]			\$	\$
Direct Program	[Program Name]				
Passed Through	[Entity Name]			\$	\$
	[Program Name]				
Total U.S. Dept. of	[Agency Name]			\$	\$

U.S. Dept. of	[Agency Name]	\$	\$
Direct Program	[Program Name]		
Passed Through	[Entity Name]	\$	\$
	[Program Name]		
Total U.S. Dept. of	[Agency Name]	\$	\$
Total Expenditure of Federal Awards		\$	\$
reacial Awaras			
NH Dept. of	[Agency Name]	\$	\$
	[Program Name}		
Total NH Dept. of	[Agency Name]	\$	\$
NH Dept. of	[Agency Name]	\$	\$
·	[Program Name}		
Total NH Dept. of	[Agency Name]	\$	\$
NH Dept. of	[Agency Name]	\$	\$
·	[Program Name}		
Total NH Dept. of	[Agency Name]	\$	\$
Local Assistance:	[Agency Name]	\$	\$
	[Program Name]		
Total Local Assistance:	[Agency Name]	\$	\$
Total State and Local		\$	\$
Awards		,	,
TOTAL FEDERAL, STATE, &		\$	\$
LOCAL ASSISTANCE		Ť	Ť

I CERTIFY THAT THE INFORMATION CONTAINED IN THIS APPLICATION IS TRUE AND CORRECT AND THAT IT CONTAINS NO FALSIFICATIONS, MISREPRESENTATIONS, INTENTIONAL OMISSIONS, OR CONCEALMENT OF MATERIAL FACTS.

Kathy Beebe	11/21/23
SIGNATURE	DATE
Kathy Beebe	Executive Director
PRINTED NAME	TITLE

### FFATA Checklist (contracts \$30,000 and over)

The Federal Funding Accountability and Transparency Act (FFATA) require the Office of Management and Budget (OMB) to maintain a single, searchable website that contains information on all Federal spending awards. As part of this, the City of Dover's CDBG program requires all agencies that meet the following thresholds to report when the agencies:

- had a gross income, from all sources, over \$300,000 in the agency's previous tax year, and
- have been awarded \$30,000 and over.

Please check box, sign and date below and return form if your agency does not meet the above thresholds.

10	Be Filled Out By Dover CDBG Staff
Award title descriptive of the funding action	
CFDA program number for grant	14.218
Program source	CDBG
Amount of award	
	To Be Filled Out By Agency
Name of agency receiving award	
Address of the entity including:	
Place of performance including:	
Congressional district	
	1.
	2.
Total compensation and names of top five executives*	3.
CACCULIVES	4.
	5.
DUNS number	
Central Contractors Registration (CCR) number**	
And (2) Compensation information is not already expires annually, grantees are required to update How do you get a DUNS number?  The unique identifier used in reporting to FFA System (DUNS) Number. For subgrantees, Ovalid DUNS number. DUNS numbers may be **What is a CCR and how do you register?  CCR stands for Central Contractor Registration Government. CCR collects, validates, stores, and the link to information needed to register and	from the federal government, and those revenues are greater than \$25M annually, available through reporting to the SEC. **Note: Because CCR registration their CCR information annually.  ATA is the entity's Dun & Bradstreet (D&B) Data Universal Numbering MB has issued interim final guidance requiring such recipients to obtain a requested via the web at: http://fedgov.dnb.com/webform  ion, which is the primary registrant database for the U.S. Federal and disseminates data in support of agency acquisition missions. I become familiar with CCR is provided below.
Registration information: http://www.ccr.gov/	·
Kathy Beebe Signature of Authorized Person	11/21/23
Signature of Authorized Person	Date
Executive Director	
Title	<del></del>

# **HAVEN Attachment B**

# **HAVEN Shelter Housing and Client Services Funding**

## FY23-24

F125-24		
Federal Grants	CDFA#	
4052 CDBG Dover	HUD CDBG 14.218	\$7,500.00
4053 CDBG Portsmouth	HUD CDBG 14.218	2,500.00
4054 CDBG Rochester	HUD CDBG 14.218	2,500.00
4055 EFSP	Emergency Food and Shelter Program 97.024	16,000.00
4056 SASP	Department of Justice 16.575	114,004.00
4058 OVW - Transitional Housing	Office of Violence Against Woment 16.588	325,000.00
4059 SPIRDV	DHHS 93.592	69,893.00
4060 SPIRDV DVS	DHHS 93.592	157,808.00
4061 VOCA	Department of Justice 16.575	455,174.00
4062 NH DOJ	Department of Justice 21.027	0.00
4064 VOCA HF Flexible Funds	Department of Justice 16.575	26,300.00
4069 HUD RRH	HUD 14,231	80,000.00
4071 FVPSA	DHHS 93.671	286,908.00
Total Federal Grants All federal funds except OVW,EFSP and 0 by the NH Coalition Against Domestic and	•	\$ 1,543,587.00
State Grants		
4077 SGIA	\$72,595.00	
4078 Joshua's Law	\$3,605.00	
Total State Grants	\$76,200.00	
Total State & Federal Grants		<u>\$ 1,619,787.00</u>

### **APPLICATION: DOVER CDBG FY25**

APPLICANT INFORMATION			
Organization My Friend's Place		Tax ID 02-0407497	
Name of Program or Project Emergen	cy Shelter and transitional H	lousing	
Name of Executive Director Susan For	d		
Mailing Address 368 Washington Stree	et, Dover, NH 03820		
Physical Address Emergency Shelter is	SSA, Transitional Housing: 2	1/23 Hough Street and 25 Eas	t Concord Street, Dover, NH
Contact Person Susan Ford		Phone 603-749-3017	
E-Mail sford@myfriendsplacenh.org		Website www.myfriendsplacenh.org	
Please Identify the Type of Organization	on Applying for Funds (Note	: More than one may apply)	
⊠ 501(c)(3)	For-profit authorize	ed under 570.201(o)	Unit of Government
Faith-based Organization	aith-based Organization Institution of Higher Education		
Other (Explain):			
Tax ID # 02-0407497			
UEI # (DUNS REPLACEMENT) NHTB	K7J56F76	*SAM Expiration Date 2/28	/24

### **ACTIVITY or PROJECT INFORMATION**

#### **ACTIVITY OR PROJECT INFORMATION**

Amount of Dover CDBG funds requested for activity/project: \$ 30,000

Provide a <u>very brief</u> summary of the <u>activity</u> or <u>project</u> for which the funds are requested. Keep responses to one or two sentences (i.e. After School Care for K-4<sup>th</sup> grade students. Repair of homeless shelter roof.) Emergency Shelter/Transitional housing and Case Management for single men, women and families.

### **PROJECT LOCATION**

**Location(s) where services will be provided or physical improvements will be made.** Emergency Shelter is located at 368 Washington Street, Dover, NH 03820. Two Transitional housing units located at 21/23 Hough Street and 25 East Concord Street, Dover NH

#### BENEFICIARIES

Beneficiary type: (e.g. Homeless Individuals, Low-Income Households, etc.) Homeless Men, Women and Families

### **Beneficiaries:**

For <u>FY 2025</u> (7/1/2024 – 6/30/2025) please provide the *estimated* number of unduplicated Dover beneficiaries that will benefit from this CDBG funded activity or project, not necessarily your entire client population (Note: these numbers will be monitored during the funding year): 25

For <u>FY 2023</u> (7/1/2022 – 6/30/2023) please provide the number of unduplicated Dover beneficiaries that benefited from this activity or program, not necessarily your entire client population: 17 \*Due to a sprinkler issue the shelter had to close in May of 23 and we were not able to achieve our projected number served.

Were Dover CDBG funds used to fund this activity or project in FY 2024 (7/1/2023 – 6/30/2024): Yes

If so, how much? \$19,100

CLIENT POPULATION					
Does your organization have criteria/protocols in place that are used to determine when clients will or will not receive					
assistance for this program or activity?: XX Yes	No				
If yes, are the criteria/protocols in writing?: XX Yes	No				

### NARRATIVE - PUBLIC SERVICE ACTIVITY OR PROGRAM ONLY

Please provide a detailed description for the proposed <u>activity</u> (not the organization). This section should describe the use of funds, why the funds are needed and how the funds will ultimately benefit Dover low-moderate income individuals. Funds will be applied to general operating cost to run both the Emergency Shelter and the Transitional Housing programs. Historically My Friend's Place sees a good number of Dover residents, the funding off sets monies that would typically be charged to the City Welfare office. Last year alone we served 7 single females, 10 single males who were Dover residents. We did not see any Dover Families as the NHERAP program was funded to keep these families in their homes and out of shelter. This program is now ended and we anticipate seeing more families again. It is important to note that although we did not meet the projected number of Dover residents, we have served this past year we can attribute this to our closure due to the sprinkler system needing replacement.

My Friend's Place offers a safe, warm place for a family or individual to stay, as well as basic necessities such as access to our pantry, bath/showers, etc. We also provide case management for every admitted client. Clients through case management will set out goals and steps to obtain those goals. Depending on the individual this plan may be to job search or housing search but it may also include being connected to DHHS for food stamps or Medicaid, or setting up medical appointments for either physical or mental health issues that have not been addressed or treatment has lapsed or just obtaining a medical home. Access to a telephone and online computer to assist them with connecting to a multitude of services, job searching, housing searching, making necessary appointments, etc.

Client's that City Welfare has to put up in a motel, not only costs the city more money than that of the shelter, the city is now burdened with attempting to case manage the client from off site. This is very difficult to do even under the best of circumstances.

Every individual who enters My Friend's Place emergency shelter is below the low-income threshold, some have no income at all and most have significant barriers to obtaining permanent affordable housing. My Friend's Place not only takes a monetary burden off the City Welfare Department for these individuals it also provides the necessary on-site case management services that your City Welfare Department would then have to provide to ensure that clients are doing the things they need to do to progress towards permanent housing. Our transitional housing program offers this same service as well, giving the client more time to work on larger barriers. In some cases, it may just be the wait time for pubic assisted housing; currently this is 18 months to 2 years.

Please indicate who prepared the overall cost estimate for the activity. Susan M. Ford

Performance C	OUTCOME MEASURES
Provide the <u>outcomes</u> proposed & the <u>method of measure</u>	ement. You may list multiple outcomes.
Outcome	Measurement
Example 1: Decrease in number of "latch-key kids" Example 2: Decreased dependence on emergency care facilities for non-emergency care of low/mod adults	Example 1: # of children who participate in afterschool program  Example 2: Increase in number of low/mod income residents that seek care from health program.
Decrease the amount of families/individuals Dover City Welfare would have to put up in a motel.	# of Dover Families/Individuals admitted to shelter

### **DESCRIPTION OF ORGANIZATION**

Please provide a description for the <u>organization or agency</u> that is undertaking the activity or project. My Friend's Place provides short term emergency shelter for homeless individuals and families. The average stay for a single

person is 90 days while family's stays are 120 to 180 days. The transitional housing program provides longer term stays for families who have serious obstacles to obtaining permanent housing. Families may stay in this program for up to 2 years

### **AUDIT AND EVALUATION**

Does your organization have an annual CPA audit or other financial statement? Yes

If yes, please submit most recent audit or financial statements as an attachment to this application.

Is your organization evaluated by outside agencies or programs? No

If yes, please note the agency/program and how often the evaluation occurs.

BOARD OF DIRECTORS				
Name Residence (city/town)				
FX Bruton, Esq., President	Dover, NH			
Stan Robbins, Vice President	Dover, NH			
Robert Fuller, CPA, Treasurer	Dover, NH			
Janet Insolia, Secretary	Dover, NH			
Phyllis LaPointe, Member	Barrington, NH			
John Lewis, Esq., Member	Durham, NH			
Vicki Roundy, Esq., Member	Barrington, NH			
Jacqueline Williams, Member	Dover, NH			
Brad Gould, Member	Dover, NH			
Debra Hackett, Member	Dover, NH			
Erica Johnson, Member	Dover, NH			
John Doane, Member	Barrington, NH			
Mark Bowen	Greenland, NH			

### **BUDGET: ACTIVITY or PROJECT**

Use box 1 or 2 below to provide a budget for the proposed activity or project. Include all proposed expenses. Note: Documentation must be kept that clearly tracks the use of the CDBG funds for the requested activities.

Other Funding*	Total Proposed
	Budget
\$2,600	\$2,600
\$8,000	\$38,000
\$29,500	\$29,500
\$500	\$500
	\$8,000 \$29,500

### **ACTIVITY OR PROJECT FUNDING SOURCES**

Other Funding Sources - please indicate the source and amount of other funding committed, pending or proposed that will be used *for this activity or project*.. Do not include Dover CDBG amount requested.

Funding Source (Name(s) of funding source(s))		d, Pending or Amount (\$):	Total Amount (\$)	Explanation	
	Committed:			FEMA/EFSP funding	
Federal:	Pending:	\$10,000	\$10,000		
	Proposed:	=			
	Committed:	\$72,000		State Grant in Aid	
State:	Pending:	\$38,000	\$110,00		
	Proposed:				
	Committed:	\$50,000		We saw \$77k last year	
Donations (Corporate, Individual and Private):	Pending:	\$30,000	\$80,000	and budged for this year, we anticipate an increase	
mulvidual and rinvatej.	Proposed:			we anticipate an increase	
	Committed:	\$220,000		220K in Fundraising, 35K	
Fundraising/Grants:	Pending:	\$35,000	\$255,000	in Grants	
	Proposed:				
	Committed:				
Portsmouth CDBG:	Pending:		\$0		
	Proposed:				
	Committed:	\$10,000		We have requested 30K but	
Rochester CDBG:	Pending:		\$10,000	cannot guarantee anything over 10K	
	Proposed:	\$30,000		Over 10K	
	Committed:				
Other:	Pending:				
	Proposed:				
	Committed:	<b>\$</b> 352,000			
Total:	Pending:	<b>\$</b> 113,000	<b>\$</b> 465,000		
	Proposed:				

**Organizational Commitment**: For <u>public facility projects</u> (building addition, new roof, replacement windows, etc.) – indicate the amount of funds that the organization will be contributing <u>to the project</u>.

Funding Source (Name of Parent Organization)	Committed, Pending or Proposed Amount (\$)		Explanation
	Committed:		
	Pending:		
	Proposed:		
Total:			

## **BUDGET: ORGANIZATION**

Please provide a breakdown of your <u>organization's</u> overall annual budget. Please indicate the dates of your budget period, i.e. July 1 to June 30 or January 1 to December 31.

Budget Period: from to	Current Year	Next Year (projected)
REVENUES		
Federal Funds	\$14,000	\$10,000
State Funds	\$112,100	\$110,000
Foundations/Private Contributions	\$77,205	\$80,000
United Way	\$19,000	\$10,000
Fundraising or other income	\$195,200	\$220,000
Other (describe) Direct Public Grants	\$20,500	\$25,000
Community Dev. Block Grant (include anticipated request)	\$37,000	\$40,000
TOTAL REVENUE	475,005	\$495,000
EXPENSES		
Salaries	\$286,612	\$293,000
Fringe Benefits	\$21,287	\$23,000
Supplies (include printing/copying)	\$15,300	\$16,500
Travel	\$1,050	\$1,300
Training & Audit	\$0	\$0
Communications	\$6,000	\$6,500
Utilities (Heat, Elec, Water, Alarm Monitoring, Dumpster etc.)	\$42,660	\$45,000
Property Repairs & Maintenance	\$29,500	\$33,000
Contract Services	\$9,420	\$10,000
Resident Support Services and Volunteer Expenses	\$1,300	\$1,400
Insurance (Liability, Workers Comp, D & O	\$29,619	\$35,000
Misc Expenses (Bank Service Fees, Association dues, permits, Resident Support Services, Volunteer Expenses, Fundraising expenses, Advertisement)	\$5,050	\$6,500
TOTAL EXPENSES	\$447,798	\$471,200
NET (Income - Expenses)	27,207	23,800

### **ORGANIZATION: SCHEDULE OF EXPENDITURES OF FEDERAL AWARDS**

	Federal Grantor/Pass- Through Grantor/Program or Cluster Title	Federal CDFA Number	Pass-Through Entity's Identifying Number	Passed Through to Subrecipient	Total Federal Expenditures
U.S. Dept. of	FEMA			\$14,000	\$14,000
Direct Program	EFSP				
Passed Through	United Way	-		\$	\$
Total Expenditure of Federal Awards				\$14,000	\$14,000
NH Dept. of	DHHS			\$112,100	\$112,100
Total State and Local Awards	SGIA			\$112,100	\$112,100
TOTAL FEDERAL, STATE, & LOCAL ASSISTANCE				\$126,100	\$126,000

I CERTIFY THAT THE INFORMATION CONTAINED IN THI	S APPLICATION IS TRUE AND CORRECT AND THAT IT CONTAINS NO FALSIFICATIONS,
MISREPRESENTATIONS, INTENTIONAL OMISSIONS, OR CO	DINCEALMENT OF MATERIAL FACTS.
SIGNATURE	DATE
SUSAN M. FORD	EXECUTIVE DIRECTOR
PRINTED NAME	Тпш

#### FFATA Checklist (contracts \$30,000 and over)

The Federal Funding Accountability and Transparency Act (FFATA) require the Office of Management and Budget (OMB) to maintain a single, searchable website that contains information on all Federal spending awards. As part of this, the City of Dover's CDBG program requires all agencies that meet the following thresholds to report when the agencies:

- had a gross income, from all sources, over \$300,000 in the agency's previous tax year, and
- have been awarded \$30,000 and over.

Please check box, sign and date below and return form if your agency does not meet the above thresholds.

To	Be Filled Out By Dover CDBG Staff			
Award title descriptive of the funding action				
CFDA program number for grant	14.218			
Program source	CDBG			
Amount of award				
To Be Filled Out By Agency				
Name of agency receiving award	My Friend's Place			
Address of the entity including:	368 Washington Street, Dover, NH 03820			
Place of performance including:	SAA			
Congressional district	First			
	1. Susan Ford, 60,800 Salary (\$71,624 with Fringe)			
	2.			
Total compensation and names of top five executives*	3.			
	4.			
	5.			
DUNS number	Sams Number NHTBK7J56F76 expires 2/28/24			
Central Contractors Registration (CCR) number**	Cage Code 37NQ5			

### How do you get a DUNS number?

The unique identifier used in reporting to FFATA is the entity's Dun & Bradstreet (D&B) Data Universal Numbering System (DUNS) Number. For subgrantees, OMB has issued interim final guidance requiring such recipients to obtain a valid DUNS number. DUNS numbers may be requested via the web at: http://fedgov.dnb.com/webform

CCR stands for Central Contractor Registration, which is the primary registrant database for the U.S. Federal Government. CCR collects, validates, stores, and disseminates data in support of agency acquisition missions. The link to information needed to register and become familiar with CCR is provided below.

Registration information: http://www.ccr.gov/startregistration.aspx

Signature of Authorized Person

Executive Director

Title

<sup>\*</sup>Must give total compensation and names of top five executives if:

<sup>(1)</sup> More than 80% of annual gross revenues are from the federal government, and those revenues are greater than \$25M annually, <u>and</u> (2) Compensation information is not already available through reporting to the SEC. \*\*Note: Because CCR registration expires annually, grantees are required to update their CCR information annually.

### HODGDON, WILSON & GRIFFIN, CPAS 600 State St Ste B Portsmouth, NH 03801-4385

May 31, 2023

### CONFIDENTIAL

MY FRIEND'S PLACE 368 WASHINGTON STREET DOVER, NH 03820

Dear Susan:

We have prepared the following returns from information provided by you without verification or audit.

Return of Organization Exempt From Income Tax (Form 990)

We suggest that you examine these returns carefully to fully acquaint yourself with all items contained therein to ensure that there are no omissions or misstatements. Attached are instructions for signing and filing each return. Please follow those instructions carefully.

Enclosed is any material you furnished for use in preparing the returns. If the returns are examined, requests may be made for supporting documentation. Therefore, we recommend that you retain all pertinent records for at least seven years.

In order that we may properly advise you of tax considerations, please keep us informed of any significant changes in your financial affairs or of any correspondence received from taxing authorities.

If you have any questions, or if we can be of assistance in any way, please call.

Sincerely,

HODGDON, WILSON & GRIFFIN, CPAS

For Paperwork Reduction Act Notice, see the separate instructions.

Retu. of Organization Exempt From In ne Tax

Under section 501(c), 527, or 4947(a)(1) of the Internal Revenue Code (except private foundations)

Do not enter social security numbers on this form as it may be made public.

2021 Open to Public

OMB No. 1545-0047

Department of the Treasury Internal Revenue Service ► Go to www.irs.gov/Form990 for instructions and the latest information. Inspection For the 2021 calendar year, or tax year beginning 07/01/21, and ending 06/30/22C Name of organization D Employer identification number Check if applicable: MY FRIEND'S PLACE Address change Doing business as 02-0407497 Name change Number and street (or P.O. box if mail is not delivered to street address) Room/suite 368 WASHINGTON STREET 603-749-3017 Initial return Final return/ terminated City or town, state or province, country, and ZIP or foreign postal code DOVER NH 03820 2,264,842 G Gross receipts \$ Amended return Name and address of principal officer: H(a) Is this a group return for subordinates? Application pending FX BRUTON 601 CENTRAL AVENUE H(b) Are all subordinates included? If "No," attach a list. See instructions DOVER NH 03820 X 501(c)(3) 501(c) ( ) (insert no.) 527 Tax-exempt status WWW.MYFRIENDSPLACENH.ORG Website: H(c) Group exemption number X Corporation Trust Association Year of formation: 1987 Form of organization: M State of legal domicile: Part I Summary 1 Briefly describe the organization's mission or most significant activities: PRIMARY PURPOSE IS TO PROVIDE SAFE AND SUPPORTIVE EMERGENCY Activities & Governance AND TRANSITIONAL SHELTER TO INDIVIDUALS AND FAMILIES EXPERIENCING HOMELESSNESS IN STRAFFORD COUNTY, NH. 2 Check this box ▶ ☐ if the organization discontinued its operations or disposed of more than 25% of its net assets. 3 Number of voting members of the governing body (Part VI, line 1a) 15 4 Number of independent voting members of the governing body (Part VI, line 1b) 4 5 Total number of individuals employed in calendar year 2021 (Part V, line 2a) 15 5 6 Total number of volunteers (estimate if necessary) 0 6 7a Total unrelated business revenue from Part VIII, column (C), line 12 7a b Net unrelated business taxable income from Form 990-T, Part I, line 11 7b Prior Year **Current Year** 8 Contributions and grants (Part VIII, line 1h) 425,517 370,824 9 Program service revenue (Part VIII, line 2g) 37,929 57,135 10 Investment income (Part VIII, column (A), lines 3, 4, and 7d) 142 58 11 Other revenue (Part VIII, column (A), lines 5, 6d, 8c, 9c, 10c, and 11e) 105,907 105,674 569,495 533,691 12 Total revenue - add lines 8 through 11 (must equal Part VIII, column (A), line 12) 13 Grants and similar amounts paid (Part IX, column (A), lines 1–3) 14 Benefits paid to or for members (Part IX, column (A), line 4) 0 314,304 325,032 15 Salaries, other compensation, employee benefits (Part IX, column (A), lines 5–10) 16a Professional fundraising fees (Part IX, column (A), line 11e) b Total fundraising expenses (Part IX, column (D), line 25) ▶ 17 Other expenses (Part IX, column (A), lines 11a-11d, 11f-24e) 141,249 140,126 18 Total expenses. Add lines 13–17 (must equal Part IX, column (A), line 25) 455,553 465,158 113,942 19 Revenue less expenses. Subtract line 18 from line 12 68,533 End of Year Beginning of Current Year 909,709 20 Total assets (Part X, line 16) 1,018,215 38,743 62,743 21 Total liabilities (Part X, line 26) Net assets or fund balances. Subtract line 21 from line 20 870,966 955,472 Signature Block Under penalties of perjury, I declare that I have examined this return, including accompanying schedules and statements, and to the best of my knowledge and belief, it is true, correct, and complete. Declaration of preparer (other than officer) is based on all information of which preparer has any knowledge. Signature of officer Sign Here ROBERT FULLER TREASURER Type or print name and title Print/Type preparer's name Preparer's signature if PTIN Check Paid DAVID D. HAMILTON 05/31/23 self-employed P00237436 Preparer HODGDON, WILSON & GRIFFIN **CPAS** 02-0400922 Firm's name Firm's EIN ▶ **Use Only** 600 STATE ST STE B PORTSMOUTH, NH 03801-4385 603-436-9101 Firm's address May the IRS discuss this return with the preparer shown above? See instructions X Yes

मगम

320 Form 990 (2021)

orm	990 (2021) MY FRIEND'S PLAC.	o	2-040', -97	Page 2
Pa	rt III Statement of Program Servic Check if Schedule O contains a		this Part III	
P: A		VIDE SAFE AND SUPPORTO INDIVIDUALS AND	RTIVE EMERGENCY FAMILIES	
	Did the organization undertake any significant proprior Form 990 or 990-EZ?  If "Yes," describe these new services on Schedu			Yes X No
3	Did the organization cease conducting, or make services?  If "Yes," describe these changes on Schedule O.	significant changes in how it conducts, a		Yes X No
4	Describe the organization's program service according expenses. Section 501(c)(3) and 501(c)(4) organ the total expenses, and revenue, if any, for each	omplishments for each of its three larges izations are required to report the amou		
T	(Code: )(Expenses \$ 390 O PROVIDE SAFE AND SUPPOHELTER.	0,802 including grants of \$ RTIVE EMERGENCY AND	) (Revenue \$ TRANSITIONAL	)
	TATAL WINDOW TO MANY FOR A MARKET HAR BEST FALLING MY DESIRED MARKET HAR BEST FOR THE STATE OF T			5753182 (5557) 55575455 (65 6503183 0005 498 0000 409 6303183 0005 498 0000 409
	• 100:00:00:00:00:00:00:00:00:00:00:00:00:			
		e description de la company de		
	(Code: ) (Expenses \$	including grants of \$	) (Revenue \$	0. 0. 000000
	** ***********************************			
	(Code: ) (Expenses \$	including grants of \$	) (Revenue \$	(2. 10. 1011) 107 (212. 121.)
	* C * C * C * C * C * C * C * C * C * C			. 800 FEED - 400 - 400 AND - 14 1. 800 FEED - 400 - 400 AND - 14 1. 800 - 500 - 140 - 140 - 140 - 140 - 140 - 140 - 140 - 140 - 140 - 140 - 140 - 140 - 140 - 140 - 140 - 140 - 140 - 140 - 140 - 140 - 140 - 140 - 140 - 140 - 140 - 140 - 140 - 140 - 140 - 140 - 140 - 140 - 140 - 140 - 140 - 140 - 140 - 140 - 140 - 140 - 140 - 140 - 140 - 140 - 140 - 140 - 140 - 140 - 140 - 140 - 140 - 140 - 140 - 140 - 140 - 140 - 140 - 140 - 140 - 140 - 140 - 140 - 140 - 140 - 140 - 140 - 140 - 140 - 140 - 140 - 140 - 140 - 140 - 140 - 140 - 140 - 140 - 140 - 140 - 140 - 140 - 140 - 140 - 140 - 140 - 140 - 140 - 140 - 140 - 140 - 140 - 140 - 140 - 140 - 140 - 140 - 140 - 140 - 140 - 140 - 140 - 140 - 140 - 140 - 140 - 140 - 140 - 140 - 140 - 140 - 140 - 140 - 140 - 140 - 140 - 140 - 140 - 140 - 140 - 140 - 140 - 140 - 140 - 140 - 140 - 140 - 140 - 140 - 140 - 140 - 140 - 140 - 140 - 140 - 140 - 140 - 140 - 140 - 140 - 140 - 140 - 140 - 140 - 140 - 140 - 140 - 140 - 140 - 140 - 140 - 140 - 140 - 140 - 140 - 140 - 140 - 140 - 140 - 140 - 140 - 140 - 140 - 140 - 140 - 140 - 140 - 140 - 140 - 140 - 140 - 140 - 140 - 140 - 140 - 140 - 140 - 140 - 140 - 140 - 140 - 140 - 140 - 140 - 140 - 140 - 140 - 140 - 140 - 140 - 140 - 140 - 140 - 140 - 140 - 140 - 140 - 140 - 140 - 140 - 140 - 140 - 140 - 140 - 140 - 140 - 140 - 140 - 140 - 140 - 140 - 140 - 140 - 140 - 140 - 140 - 140 - 140 - 140 - 140 - 140 - 140 - 140 - 140 - 140 - 140 - 140 - 140 - 140 - 140 - 140 - 140 - 140 - 140 - 140 - 140 - 140 - 140 - 140 - 140 - 140 - 140 - 140 - 140 - 140 - 140 - 140 - 140 - 140 - 140 - 140 - 140 - 140 - 140 - 140 - 140 - 140 - 140 - 140 - 140 - 140 - 140 - 140 - 140 - 140 - 140 - 140 - 140 - 140 - 140 - 140 - 140 - 140 - 140 - 140 - 140 - 140 - 140 - 140 - 140 - 140 - 140 - 140 - 140 - 140 - 140 - 140 - 140 - 140 - 140 - 140 - 140 - 140 - 140 - 140 - 140 - 140 - 140 - 140 - 140 - 140 - 140 - 140 - 140 - 140 - 140 - 140 - 140 - 140 - 140 - 140 - 140 - 140 - 140 - 140 - 140 - 140 - 140 - 140 - 140 - 140 - 140 - 140 - 140 - 140 - 140 - 140 - 140 - 14
4d	Other program services (Describe on Schedule C	2016-2020; 201-201-2016-2016-2016-2016-2016-2016-20	. 121 -512 - 123 -123 - 122 -123 -124 -124 -124 -124 -124 -124 -124 -124	
	Alexander Control	ng grants of \$	) (Revenue \$	)

# Form 990 (2021) MY FRIEND'S PLAC... Part IV Checklist of Required Schedules

			Yes	No
1	Is the organization described in section 501(c)(3) or 4947(a)(1) (other than a private foundation)? If "Yes," complete Schedule A	1	х	
2	Is the organization required to complete Schedule B, Schedule of Contributors (see instructions)?	2	Х	
3	Did the organization engage in direct or indirect political campaign activities on behalf of or in opposition to			
	candidates for public office? If "Yes," complete Schedule C, Part I	3		X
4	Section 501(c)(3) organizations. Did the organization engage in lobbying activities, or have a section 501(h) election in effect during the tax year? If "Yes," complete Schedule C, Part II	4		x
5	Is the organization a section 501(c)(4), 501(c)(5), or 501(c)(6) organization that receives membership dues,			
•	assessments, or similar amounts as defined in Rev. Proc. 98-19? If "Yes," complete Schedule C, Part III	5		x
6	Did the organization maintain any donor advised funds or any similar funds or accounts for which donors			
	have the right to provide advice on the distribution or investment of amounts in such funds or accounts? If			
	"Yes," complete Schedule D, Part I	6		х
7	Did the organization receive or hold a conservation easement, including easements to preserve open space,			
	the environment, historic land areas, or historic structures? If "Yes," complete Schedule D, Part II	7		X
8	Did the organization maintain collections of works of art, historical treasures, or other similar assets? If "Yes,"			v
0	complete Schedule D, Part III  Did the organization report an amount in Part X, line 21, for escrow or custodial account liability, serve as a	8		X
9	custodian for amounts not listed in Part X; or provide credit counseling, debt management, credit repair, or			
	debt negotiation services? If "Yes," complete Schedule D, Part IV	9		x
10	Did the organization, directly or through a related organization, hold assets in donor-restricted endowments	9		
. 0	or in quasi endowments? If "Yes," complete Schedule D, Part V	10		х
11	If the organization's answer to any of the following questions is "Yes," then complete Schedule D, Parts VI,			
	VII, VIII, IX, or X, as applicable.			
а	Did the organization report an amount for land, buildings, and equipment in Part X, line 10? If "Yes,"			
	complete Schedule D, Part VI	11a	х	
b	Did the organization report an amount for investments—other securities in Part X, line 12, that is 5% or more			
	of its total assets reported in Part X, line 16? If "Yes," complete Schedule D, Part VII	11b		X
С	Did the organization report an amount for investments—program related in Part X, line 13, that is 5% or more			
	of its total assets reported in Part X, line 16? If "Yes," complete Schedule D, Part VIII	11c		X
d	Did the organization report an amount for other assets in Part X, line 15, that is 5% or more of its total assets			
	reported in Part X, line 16? If "Yes," complete Schedule D, Part IX	11d		X
e	Did the organization report an amount for other liabilities in Part X, line 25? If "Yes," complete Schedule D, Part X	11e	X	
f	Did the organization's separate or consolidated financial statements for the tax year include a footnote that addresses			7.7
120	the organization's liability for uncertain tax positions under FIN 48 (ASC 740)? If "Yes," complete Schedule D, Part X	11f		X
12a	Did the organization obtain separate, independent audited financial statements for the tax year? If "Yes," complete Schedule D, Parts XI and XII	12a	х	
b	Was the organization included in consolidated, independent audited financial statements for the tax year? If			
	"Yes," and if the organization answered "No" to line 12a, then completing Schedule D, Parts XI and XII is optional	12b		X
13	Is the organization a school described in section 170(b)(1)(A)(ii)? If "Yes," complete Schedule E	13		X
14a	Did the organization maintain an office, employees, or agents outside of the United States?	14a		X
b	Did the organization have aggregate revenues or expenses of more than \$10,000 from grantmaking,			
	fundraising, business, investment, and program service activities outside the United States, or aggregate			
4.5	foreign investments valued at \$100,000 or more? If "Yes," complete Schedule F, Parts I and IV	14b	-	X
15	Did the organization report on Part IX, column (A), line 3, more than \$5,000 of grants or other assistance to or			77
16	for any foreign organization? If "Yes," complete Schedule F, Parts II and IV  Did the organization report on Part IX, column (A), line 3, more than \$5,000 of aggregate grants or other	15		X
10	assistance to or for foreign individuals? If "Yes," complete Schedule F, Parts III and IV	16		x
17	Did the organization report a total of more than \$15,000 of expenses for professional fundraising services on	10		
••	Part IX, column (A), lines 6 and 11e? If "Yes," complete Schedule G, Part I. See instructions	17		x
18	Did the organization report more than \$15,000 total of fundraising event gross income and contributions on			
•	Part VIII, lines 1c and 8a? If "Yes," complete Schedule G, Part II	18		x
19	Did the organization report more than \$15,000 of gross income from gaming activities on Part VIII, line 9a?			
	If "Yes," complete Schedule G, Part III	19	X	
20a	Did the organization operate one or more hospital facilities? If "Yes," complete Schedule H	20a		х
þ	If "Yes" to line 20a, did the organization attach a copy of its audited financial statements to this return?	20b		
21	Did the organization report more than \$5,000 of grants or other assistance to any domestic organization or			
-	domestic government on Part IX, column (A), line 1? If "Yes," complete Schedule I, Parts I and II	21		X
$D \wedge A$			00/	•

	art IV Checklist of Required Schedules (continued)			aye
	Site 14 Site of Required Softedules (Softemada)		Yes	No
22	Did the organization report more than \$5,000 of grants or other assistance to or for domestic individuals on			
	Part IX, column (A), line 2? If "Yes," complete Schedule I, Parts I and III	22		X
23	Did the organization answer "Yes" to Part VII, Section A, line 3, 4, or 5 about compensation of the			
	organization's current and former officers, directors, trustees, key employees, and highest compensated			
	employees? If "Yes," complete Schedule J	23		X
24a	Did the organization have a tax-exempt bond issue with an outstanding principal amount of more than			
	\$100,000 as of the last day of the year, that was issued after December 31, 2002? If "Yes," answer lines 24b			
	through 24d and complete Schedule K. If "No," go to line 25a	24a		X
b	Did the organization invest any proceeds of tax-exempt bonds beyond a temporary period exception?	24b		
С	Did the organization maintain an escrow account other than a refunding escrow at any time during the year			
	to defease any tax-exempt bonds?	24c		_
d	Did the organization act as an "on behalf of" issuer for bonds outstanding at any time during the year?	24d	_	_
25a	Section 501(c)(3), 501(c)(4), and 501(c)(29) organizations. Did the organization engage in an excess benefit			
	transaction with a disqualified person during the year? If "Yes," complete Schedule L, Part I	25a		X
b	Is the organization aware that it engaged in an excess benefit transaction with a disqualified person in a prior			
	year, and that the transaction has not been reported on any of the organization's prior Forms 990 or 990-EZ?			
	If "Yes," complete Schedule L, Part I	25b	_	X
26	Did the organization report any amount on Part X, line 5 or 22, for receivables from or payables to any current			
	or former officer, director, trustee, key employee, creator or founder, substantial contributor, or 35%			
	controlled entity or family member of any of these persons? If "Yes," complete Schedule L, Part II	26		X
27	Did the organization provide a grant or other assistance to any current or former officer, director, trustee, key			
	employee, creator or founder, substantial contributor or employee thereof, a grant selection committee			
	member, or to a 35% controlled entity (including an employee thereof) or family member of any of these			
	persons? If "Yes," complete Schedule L, Part III	27		X
28	Was the organization a party to a business transaction with one of the following parties (see the Schedule L,	50		
	Part IV, instructions for applicable filing thresholds, conditions, and exceptions):			
а	A current or former officer, director, trustee, key employee, creator or founder, or substantial contributor? If			
	"Yes," complete Schedule L, Part IV	28a		X
b	A family member of any individual described in line 28a? If "Yes," complete Schedule L, Part IV	28b		Х
С	A 35% controlled entity of one or more individuals and/or organizations described in line 28a or 28b? If			37
20	"Yes," complete Schedule L, Part IV	28c	-	X
29 20	Did the organization receive more than \$25,000 in non-cash contributions? If "Yes," complete Schedule M	29		X
30	Did the organization receive contributions of art, historical treasures, or other similar assets, or qualified	00		v
24	conservation contributions? If "Yes," complete Schedule M	30		X
31 22	Did the organization liquidate, terminate, or dissolve and cease operations? If "Yes," complete Schedule N, Part I	31		A
32	Did the organization sell, exchange, dispose of, or transfer more than 25% of its net assets? If "Yes," complete Schedule N, Part II	20		v
33	Did the organization own 100% of an entity disregarded as separate from the organization under Regulations	32		X
55	sections 301.7701-2 and 301.7701-3? If "Yes," complete Schedule R, Part I	22		x
34	Was the organization related to any tax-exempt or taxable entity? If "Yes," complete Schedule R, Part II, III,	33	-	^
J-4	or IV and Bort V line 1	34		x
35a	Did the expanization have a controlled active within the magnine of postion E42/bV42V2	05-		X
b	If "Yes" to line 35a, did the organization receive any payment from or engage in any transaction with a	39a		-
•	controlled entity within the meaning of section 512(b)(13)? If "Yes," complete Schedule R, Part V, line 2	35b		
36	Section 501(c)(3) organizations. Did the organization make any transfers to an exempt non-charitable	330		
	related organization? If "Yes," complete Schedule R, Part V, line 2	36	h	x
37	Did the organization conduct more than 5% of its activities through an entity that is not a related organization	50		-
•	and that is treated as a partnership for federal income tax purposes? If "Yes," complete Schedule R, Part VI	37		x
38	Did the organization complete Schedule O and provide explanations on Schedule O for Part VI, lines 11b and			- 4 2
	19? <b>Note:</b> All Form 990 filers are required to complete Schedule O.	38	x	
Pa	art V Statements Regarding Other IRS Filings and Tax Compliance			
	Check if Schedule O contains a response or note to any line in this Part V			
	2 2 2 2 2 2 2 2		Yes	No
1a	Enter the number reported in box 3 of Form 1096. Enter -0- if not applicable			130
b	Enter the number of Forms W-2G included on line 1a. Enter -0- if not applicable  1b 10			
С	Did the organization comply with backup withholding rules for reportable payments to vendors and			
	reportable gaming (gambling) winnings to prize winners?	1c	х	

	of V Catemante Departing Other IDC Filings and Tay Compliance (continue)	llool)				aye c
7	art V Statements Regarding Other IRS Filings and Tax Compliance (continue)	luea)			Yes	No
za	Enter the number of employees reported on Form W-3, Transmittal of Wage and Tax	1	15		114	
L.	Statements, filed for the calendar year ending with or within the year covered by this return	2a	10		х	
b	If at least one is reported on line 2a, did the organization file all required federal employment tax returned by the sum of lines 1a and 2a is greater than 250 year may be required to a file. See instruction		ra mr. ra me. mr.	2b		
2-	Note: If the sum of lines 1a and 2a is greater than 250, you may be required to <i>e-file</i> . See instruction	ıs.				x
3a	Did the organization have unrelated business gross income of \$1,000 or more during the year?			3a	-	-
b	If "Yes," has it filed a Form 990-T for this year? If "No" to line 3b, provide an explanation on Schedule			3b		+
4a	At any time during the calendar year, did the organization have an interest in, or a signature or other		=	4-		x
<b>L</b>	a financial account in a foreign country (such as a bank account, securities account, or other financial	ii accoi	int)?	4a		
b	If "Yes," enter the name of the foreign country	Λ		1.1 \$1		
<b>5</b> 0	See instructions for filing requirements for FinCEN Form 114, Report of Foreign Bank and Financial	Accour	ts (FBAR).			x
5a	Was the organization a party to a prohibited tax shelter transaction at any time during the tax year?		: M. 1931, 111, 194, 123454.	5a	-	X
b	Did any taxable party notify the organization that it was or is a party to a prohibited tax shelter transa	CLION?		5b	-	
C	If "Yes" to line 5a or 5b, did the organization file Form 8886-T?			5c	-	-
6a	Does the organization have annual gross receipts that are normally greater than \$100,000, and did the	ne				
	organization solicit any contributions that were not tax deductible as charitable contributions?		CC - CCC - CCC( ) 1 - CCC( ) 10	6a		X
b	If "Yes," did the organization include with every solicitation an express statement that such contribution	ons or				
_	gifts were not tax deductible?			6b		
7	Organizations that may receive deductible contributions under section 170(c).					
а	Did the organization receive a payment in excess of \$75 made partly as a contribution and partly for	goods				
	and services provided to the payor?			7a		+-
b	If "Yes," did the organization notify the donor of the value of the goods or services provided?			7b		-
С	Did the organization sell, exchange, or otherwise dispose of tangible personal property for which it was	as				
	required to file Form 8282?	g + 10.00	par 1522-0523 Nov 31 1625*	7с		
d	If "Yes," indicate the number of Forms 8282 filed during the year	_7d				
е	Did the organization receive any funds, directly or indirectly, to pay premiums on a personal benefit of		?	7e		_
f	Did the organization, during the year, pay premiums, directly or indirectly, on a personal benefit contri			7f		_
g	If the organization received a contribution of qualified intellectual property, did the organization file Fo			7g		_
h	If the organization received a contribution of cars, boats, airplanes, or other vehicles, did the organization		0.00	7h		
8	Sponsoring organizations maintaining donor advised funds. Did a donor advised fund maintaine	ed by th	e			
	sponsoring organization have excess business holdings at any time during the year?	553 1555		8	ļ	
9	Sponsoring organizations maintaining donor advised funds.					
а	Did the sponsoring organization make any taxable distributions under section 4966?	000	es coos escocis a coso	9a		-
b	Did the sponsoring organization make a distribution to a donor, donor advisor, or related person?		60 000 to 400 inchio	9b		
10	Section 501(c)(7) organizations. Enter:	Ŷ.				
а	Initiation fees and capital contributions included on Part VIII, line 12	10a				
b	Gross receipts, included on Form 990, Part VIII, line 12, for public use of club facilities	10b				
11	Section 501(c)(12) organizations. Enter:					
а	Gross income from members or shareholders	11a				
b	Gross income from other sources. (Do not net amounts due or paid to other sources					
	against amounts due or received from them.)	11b			11119	iciologi,
12a	Section 4947(a)(1) non-exempt charitable trusts. Is the organization filing Form 990 in lieu of Form	ո 1041	S PA TORON HOSPICARIOS	12a		
b	If "Yes," enter the amount of tax-exempt interest received or accrued during the year	12b		od li		
13	Section 501(c)(29) qualified nonprofit health insurance issuers.					
а	Is the organization licensed to issue qualified health plans in more than one state?	570 ,5775	en erregerringerere	13a		
	Note: See the instructions for additional information the organization must report on Schedule O.			DESIGNATION OF THE PERSON OF T	112 11	
b	Enter the amount of reserves the organization is required to maintain by the states in which	1			i tem	
	the organization is licensed to issue qualified health plans	13b			l dines	
С	Enter the amount of reserves on hand	13c			1111/5	
14a	Did the organization receive any payments for indoor tanning services during the tax year?	93	FO. 100. FO. 101-101-1	14a		X
b	If "Yes," has it filed a Form 720 to report these payments? If "No," provide an explanation on Schedu	le O		14b		
15	Is the organization subject to the section 4960 tax on payment(s) of more than \$1,000,000 in remune	eration	or			
	excess parachute payment(s) during the year?		. St. Mark. Mar. Strangerson	15		X
	If "Yes," see instructions and file Form 4720, Schedule N.					
16	Is the organization an educational institution subject to the section 4968 excise tax on net investmen	t incom	e?			X
	If "Yes," complete Form 4720, Schedule O.				Har in	
17	Section 501(c)(21) organizations. Did the trust, any disqualified person, or mine operator engage in	า				OVERN SEE
	activities that would result in the imposition of an excise tax under section 4951, 4952 or 4953?	1955 <b>-</b> 00000	SHILY SHORE HE HE HOUSE AND HOUSE AND HOUSE	17		
	If "Yes," complete Form 6069.	ALC REPORT	A MACHINETT THAT COOR COSTS	(B196)		

02-0407-97 Form 990 (2021) MY FRIEND'S PLAC. Page 6 Part VI Governance, Management, and Disclosure For each "Yes" response to lines 2 through 7b below, and for a "No response to line 8a, 8b, or 10b below, describe the circumstances, processes, or changes on Schedule O. See instructions. Check if Schedule O contains a response or note to any line in this Part VI Section A. Governing Body and Management Yes No 15 1a Enter the number of voting members of the governing body at the end of the tax year If there are material differences in voting rights among members of the governing body, or if the governing body delegated broad authority to an executive committee or similar

committee, explain on Schedule O. 15 Enter the number of voting members included on line 1a, above, who are independent Did any officer, director, trustee, or key employee have a family relationship or a business relationship with any other officer, director, trustee, or key employee? 2 Did the organization delegate control over management duties customarily performed by or under the direct supervision of officers, directors, trustees, or key employees to a management company or other person? 3 Did the organization make any significant changes to its governing documents since the prior Form 990 was filed? Did the organization become aware during the year of a significant diversion of the organization's assets? Did the organization have members or stockholders? 6 Did the organization have members, stockholders, or other persons who had the power to elect or appoint one or more members of the governing body? 7a Are any governance decisions of the organization reserved to (or subject to approval by) members, stockholders, or persons other than the governing body? 7b Did the organization contemporaneously document the meetings held or written actions undertaken during the year by the following: The governing body? X 8a X Each committee with authority to act on behalf of the governing body? 8b Is there any officer, director, trustee, or key employee listed in Part VII, Section A, who cannot be reached at the organization's mailing address? If "Yes," provide the names and addresses on Schedule O ... q Section B. Policies (This Section B requests information about policies not required by the Internal Revenue Code.) Yes No

10a	Did the organization have local chapters, branches, or affiliates?	10a		X
b	If "Yes," did the organization have written policies and procedures governing the activities of such chapters,			
	affiliates, and branches to ensure their operations are consistent with the organization's exempt purposes?	10b		
11a	Has the organization provided a complete copy of this Form 990 to all members of its governing body before filing the form?	11a		X
b	Describe on Schedule O the process, if any, used by the organization to review this Form 990.			
12a	Did the organization have a written conflict of interest policy? If "No," go to line 13	12a	X	
b	Were officers, directors, or trustees, and key employees required to disclose annually interests that could give rise to conflicts?	12b		X
С	Did the organization regularly and consistently monitor and enforce compliance with the policy? If "Yes,"			
	describe on Schedule O how this was done	12c	X	
13	Did the organization have a written whistleblower policy?	13		X
14	Did the organization have a written document retention and destruction policy?	14		X
15	Did the process for determining compensation of the following persons include a review and approval by			
	independent persons, comparability data, and contemporaneous substantiation of the deliberation and decision?			
а	The organization's CEO, Executive Director, or top management official	15a	X	
b	Other officers or key employees of the organization	15b		X
	If "Yes" to line 15a or 15b, describe the process on Schedule O. See instructions.			
16a	Did the organization invest in, contribute assets to, or participate in a joint venture or similar arrangement			
	with a taxable entity during the year?	16a		X
b	If "Yes," did the organization follow a written policy or procedure requiring the organization to evaluate its			
	participation in joint venture arrangements under applicable federal tax law, and take steps to safeguard the			
	organization's exempt status with respect to such arrangements?	16b		

# Section C. Disclosure

17	List the states with	which a copy of	this Form 990 is	required to be filed	NH
----	----------------------	-----------------	------------------	----------------------	----

Section 6104 requires an organization to make its Forms 1023 (1024 or 1024-A, if applicable), 990, and 990-T (section 501(c) (3)s only) available for public inspection. Indicate how you made these available. Check all that apply.

Own website Another's website X Upon request Other (explain on Schedule O)

Describe on Schedule O whether (and if so, how) the organization made its governing documents, conflict of interest policy, and financial statements available to the public during the tax year.

State the name, address, and telephone number of the person who possesses the organization's books and records > EXECUTIVE DIRECTOR

DOVER

368 WASHINGTON STREET

603-749-3017

NH 03820

# Part VII Compensation of Officers, Directors, Trustees, Key Employees, Highest Compensated Employees, and Independent Contractors

Check if Schedule O contains a response or note to any line in this Part VII

Section A. Officers, Directors, Trustees, Key Employees, and Highest Compensated Employees

- 1a Complete this table for all persons required to be listed. Report compensation for the calendar year ending with or within the organization's tax year.
- List all of the organization's current officers, directors, trustees (whether individuals or organizations), regardless of amount of compensation. Enter -0- in columns (D), (E), and (F) if no compensation was paid.
  - List all of the organization's current key employees, if any. See instructions for definition of "key employee."
- List the organization's five current highest compensated employees (other than an officer, director, trustee, or key employee) who received reportable compensation (box 5 of Form W-2, Form 1099-MISC, and/or box 1 of Form 1099-NEC) of more than \$100,000 from the organization and any related organizations.
- List all of the organization's **former** officers, key employees, and highest compensated employees who received more than \$100,000 of reportable compensation from the organization and any related organizations.
- List all of the organization's **former directors or trustees** that received, in the capacity as a former director or trustee of the organization, more than \$10,000 of reportable compensation from the organization and any related organizations. See the instructions for the order in which to list the persons above.

K Check this box if neither the organization nor any related organization compensated any current officer, director, or trustee.

(A) Name and title	(B) Average hours per week	offi	(C) Position (do not check more than one box, unless person is both an officer and a director/trustee)		s both an r/trustee)	(D) Reportable compensation from the	(E) Reportable compensation from related	(F) Estimated amount of other compensation	
	(list any hours for related organizations below dotted line)	Individual trustee or director	Institutional trustee	Officer	Key employee	Former Highest compensated employee	organization (W-2/ 1099-MISC/ 1099-NEC)	organizations (W-2/ 1099-MISC/ 1099-NEC)	from the organization and related organizations
(1) MARK BOWEN									
DIRECTOR	2.00	x					o	o	o
(2) FX BRUTON									
2000-000-000	4.00			7.5					
PRESIDENT (3) ROBERT FULLER	0.00	X		X	-		0	0	0
(5) NOBERT FULLER	4.00								
TREASURER	0.00	x		x			0	0	0
(4) BRAD GOULD	0.00								
	2.00								
DIRECTOR	0.00	X					0	0	0
(5) DEBRA HACKETT									
DIDECTOR	2.00	,,							
DIRECTOR (6) JANET INSOLIA	0.00	X	_		-		0	0	0
(6) DANET INSOLIA	3.00								
SECRETARY	0.00	x		x			0	0	0
(7) BRITNIE LAI	0.00			-					
, ,	2.00								
DIRECTOR	0.00	X					0	0	0
(8) PHYLLIS LAPOINTE									
	2.00								
DIRECTOR	0.00	X	_				0	0	0
(9) ESTELLE LEWIS	2 00								
DIRECTOR	2.00	x					0	o	0
(10) JOHN LEWIS	0.00	^					0	0	0
(10)001111 11111110	2.00								
DIRECTOR	0.00	x					0	0	0
(11) ALICA MCLAUGHLIN	d .								
	2.00								
DIRECTOR	0.00	X					0	0	0

Pa	rt VII Section A. Officers	, Directors, T.	ee	s, K	ey E	mpl	oyee	s, a	and Highest Compensated	ployees (continued)				
	(A) Name and title	(B) Average hours per week	Average box, unless person is both an Reportable Reportable hours officer and a director/trustee) compensation compensation per week from the from related						(E) Reportable compensation from related		(F) mated of oth	amount er		
		(list any hours for related organizations below dotted line)	Individual trustee or director	Institutional trustee	Officer	Key employee	Highest compensated employee	Former	organization (W-2/ 1099-MISC/ 1099-NEC)	organizations (W-2/ 1099-MISC/ 1099-NEC)		from t anizati ed orga		IS
(12	stan Robbins	2.00												
VIC	E PRESIDENT	0.00	x		x				0	o				O
(13	) VICKI ROUNDY													
DIR	ECTOR	2.00	x						0	0				C
(14										U				
DIR	ECTOR	2.00	x						0	0				С
(15	) JACKIE WILLI	AMS 2.00							,					
DIR	ECTOR	0.00	х						0	0				0
		anna.w.a												
-		VERTACRIST CACHE												
	HOLEN KOLESSES FOR KONDO KON GENERAL													
1b	Subtotal	0.0000.00.0000000				. 644		<b>&gt;</b>						
C	Total from continuation she	ets to Part VII, S	Secti	on A	1 222		.00							
d_ 2	Total (add lines 1b and 1c) . Total number of individuals (in				thos	e lis	ted a	bov	e) who received more than	\$100,000 of				
	reportable compensation from	the organization	<b>&gt;</b>	0								$\overline{}$	Yes	No
3	Did the organization list any fo	rmer officer, dir	ecto	r, tru	stee	, key	emp	oloye	ee, or highest compensated	I	100			X
4	employee on line 1a? If "Yes," For any individual listed on line organization and related organ	e 1a, is the sum	of re	port	able	com	pens	atio	n and other compensation	from the		3		
5	individual	a receive or acc	rue d	comp	 ens	ation	fron	n an	y unrelated organization or	individual		4	É	X
Secti	on B. Independent Contracto		<i>es</i> ,	COM	piete	301	reau	ie J	tor such person	· · · · · · · · · · · · · · · · · · ·	4334 4 1	5		Λ
1	Complete this table for your fix compensation from the organi	ve highest compo	ensa	ted i	nder	end	ent c	ontr	ractors that received more t	han \$100,000 of	201			
-		(A) business address	JITIPE	2115a	LIOIT	ior ti	ie ca	lend		(B) ion of services	iar.		(C)	tion
									20001111	1011 01 001 V1000			пропос	uon
-														
-														
2	Total number of independent or received more than \$100,000								se listed above) who	0				
DAA	.555,755 more man \$100,000	o. compensation	1101		, org	uill	anon			U		345311111	. 990	

		0 (2021) <b>MY</b> I	RIE	ND'S PL	AC		02-	-040; 297		Page \$
Pa	art V	III Statem	ent of	Revenue	aine a	response or note t	to any line in this	: Part VIII		
		Official	COLIC	sudie O com	ams a	response of note	(A) Total revenue	(B) Related or exempt function revenue	(C) Unrelated business revenue	(D) Revenue excluded from tax under sections 512-514
ts st	1a	Federated camp	paigns		1a			81		
irar oun	b	Membership du	^^	60-1000-0000-000	1b					
Contributions, Gifts, Grants and Other Similar Amounts	С				1c					
ia E	d	Related organiz	ations		1d					
S. E	e	Government grants (co			1e	162,502				
bution ther S	t t	All other contributions, and similar amounts no Noncash contributions	ot include	d above	1f	208,322				
dott	5	lines 1a-1f			1g \$					
<u> </u>	h	Total. Add lines	1a-1f		570.65.5	m. == <b>&gt;</b>	370,824			
						Business Code				
<u>e</u>	2a	_ 12 ************				ileres -	53,657	53,657		
Program Service Revenue	b	MISCELLANE	OUS R	EVENUE	-vacatova		3,478	3,478		
m Sel	C			,						
50	a									
۳.	e f	All other program								
	I .	Total. Add lines					57,135			
_		Investment inco					37,133			
	•	other similar am		-			58	i i		58
	4	Income from inv			t bond p	roceeds				
	5	Royalties								
				(i) Real		(ii) Personal				
	6a	Gross rents	6a							
	b	Less: rental expenses	6b							
	С	100		The state of the s						
	d Net rental income or (loss)		Demography -							
	/a	sales of assets		8	(ii) Other					
		other than inventory	7a							
Revenue	b	Less: cost or other				li de la companya de				
ķ		basis and sales exps.	7b							
-		Gain or (loss)	7c							
Othe		Net gain or (loss Gross income from			T	in the state of the				
0	0a	(not including \$								
		of contributions rep 1c). See Part IV, li			8a					
	h	Less: direct exp			8b					
		Net income or (I		om fundraising	$\overline{}$					
		Gross income fr	•							
		activities. See P	-	_	9a	1,836,825				
	b	Less: direct exp			9b	1,731,151				
		Net income or (I		om gaming acti	vities	r. es. orv. es. v	105,674			105,674
		Gross sales of in								
		returns and allow	vances	<b>;</b>	10a					
	b	Less: cost of go	ods so	ld	10b					
	С	Net income or (I	oss) fro	om sales of inv	entory					
SII						Business Code				
neo ue	11a	1 32 1303051 003 1305		01101101301308110						
Miscellaneous Revenue	b		55····		*******					
Re	C			r (20 - 1000 - 101 <b>-</b> 100						
Σ		All other revenue								
		Total revenue.					533.691	57.135	0	105 732

# Form 990 (2021) MY FRIEND'S PLACE

Part IX Statement of Functional Expenses

360	Check if Schedule O contains a respon			inplete coluitiii (A)	
	not include amounts reported on lines 6b, 7b, 9b, and 10b of Part VIII.	(A) Total expenses	(B) Program service expenses	(C) Management and general expenses	(D) Fundraising expenses
1	Grants and other assistance to domestic organizations				CONTRACTOR AND ASSESSMENT OF THE PARTY OF TH
	and domestic governments. See Part IV, line 21				
2	Grants and other assistance to domestic				
	individuals. See Part IV, line 22				
3	Grants and other assistance to foreign				
	organizations, foreign governments, and				Busilianina Elikusa
	foreign individuals. See Part IV, lines 15 and 16				
4	Benefits paid to or for members				Line and College St.
5	Compensation of current officers, directors,				
	trustees, and key employees				
6	Compensation not included above to disqualified				
	persons (as defined under section 4958(f)(1)) and				
	persons described in section 4958(c)(3)(B)				
7	Other salaries and wages	269,466	235,335	27,305	6,826
8	Pension plan accruals and contributions (include			*	
	section 401(k) and 403(b) employer contributions)	3,104	1,552	1,242	310
9	Other employee benefits	30,292	23,704	5,262	1,326
10	Payroll taxes	22,170	19,355	2,239	576
11	Fees for services (nonemployees):			_/	
а	Managament				
b					
c	Accounting	6,000		6,000	
d	Labbying	,,,,,,			
e	SEED NO WELL DESCRIPTION OF THE PERSON OF TH				
f	Investment management fees				
g					
9	(A) amount, list line 11g expenses on Schedule O.)				
12	Advantaine and assessing				
13	Otto	6,909	814	3,376	2,719
14	Information technology	0,303	011	3/3/0	2/125
15	Davidia				
16	Occupancy	54,902	52,649	2,253	
17	Tanada	810	810	2/200	
18	Payments of travel or entertainment expenses	010	010		
	for any federal, state, or local public officials				
19	Conferences, conventions, and meetings	130	130		
20		1	1		
21	Interest Payments to affiliates				
22	Depreciation, depletion, and amortization	29,692	28,606	1,086	<del></del>
23	M. (C.	10,036	4,014	6,022	
24	Other expenses. Itemize expenses not covered	10,030	7,017	0,022	
24	above (List miscellaneous expenses on line 24e. If				
	line 24e amount exceeds 10% of line 25, column				
	(A) amount, list line 24e expenses on Schedule O.)				
а	SUPPLIES	9,087	9,087		
b	TELEPHONE	6,040	5,738	302	· · · · · · · · · · · · · · · · · · ·
C	FOOD & CLOTHING	4,259	4,259	302	
d	JOB POSITION ADVERTISE	2,745	7,203	2,745	
-	All other expenses	9,515	4,748	4,379	200
e 25		465,158	390,802	62,211	388 12,145
25 26	Total functional expenses. Add lines 1 through 24e  Joint costs. Complete this line only if the	400,100	390,002	02,211	12,145
20	organization reported in column (B) joint costs from a combined educational campaign and fundraising solicitation. Check here				
D	following SOP 98-2 (ASC 958-720)				
DAA					Farm QQN (2024)

Form 990 (2021) MY FRIEND'S PLACE
Part X Balance Sheet

				(A) Beginning of year		(B) End of year		
14	Oach manipharathaning			50,823		28,973		
1				324,601	1	480,513		
2	Savings and temporary cash investments		XX+3	28,836	2	28,439		
3	Pledges and grants receivable, net		1	20,030	3	20,433		
4	Accounts receivable, net		110		4			
5	Loans and other receivables from any current or for							
	trustee, key employee, creator or founder, substan		Or 35%	Tu Uliani, Sh				
6	controlled entity or family member of any of these Loans and other receivables from other disqualifie		of and		5			
'	under section 4958(f)(1)), and persons described i			- Editor	6			
7	Makes and Lorence 2 (5)		W 1000 100 W 1000 W		7			
8			-	10,242	8	6,550		
9	Describe and defended to be a second		A1.209.201.002.101.002	3,335	9	4,664		
	Land, buildings, and equipment: cost or other			3,333				
108	basis. Complete Part VI of Schedule D	10a	1,047,489					
	to the control of the	401	590,129	478,629	10c	457,360		
11	Investments—publicly traded securities			13,243	11	11,716		
12	Investments—other securities. See Part IV, line 11	- (1885 - Statistes)	2 - 45525045145129 539 -2005	13,243	12	11,710		
13	Investments—program-related. See Part IV, line 1	1			13			
14	1.1. 9.1.				14			
15	Other assets. See Part IV, line 11	resolver Holdelikou	a		15			
16	Total assets. Add lines 1 through 15 (must equal	line 33)		909,709	16	1,018,215		
17	Accounts payable and accrued expenses			25,917	17	45,920		
18				18	10/020			
19	Grants payable  Deferred revenue			19				
20	Tay avagest hand lightlities		4 -0307=11102100, pot ,0001   10		20			
21	Escrow or custodial account liability. Complete Par	rt IV of Schedul	e D		21			
	Loans and other payables to any current or former							
22	trustee, key employee, creator or founder, substan							
	controlled entity or family member of any of these		1000-1000/M,1 SC 10M/V		22			
23	Secured mortgages and notes payable to unrelate				23			
24	Unsecured notes and loans payable to unrelated the	hird parties	The second section is		24			
25	Other liabilities (including federal income tax, paya							
	parties, and other liabilities not included on lines 1							
	of Schedule D		1	12,826	25	16,823		
26	Total liabilities. Add lines 17 through 25			38,743		62,743		
	Organizations that follow FASB ASC 958, check	k here ▶ X						
	and complete lines 27, 28, 32, and 33.					I le le de marie de la legación de l		
27	Net assets without donor restrictions		e parastananan anggora	859,049	27	927,426		
28	Net assets with donor restrictions			11,917	28	28,046		
	Organizations that do not follow FASB ASC 958	3, check here 🕨						
	and complete lines 29 through 33.			- I i i i i i i i i i i i i i i i i i i				
29	Capital stock or trust principal, or current funds	Capital stock or trust principal, or current funds						
30	Paid-in or capital surplus, or land, building, or equi	d-in or capital surplus, or land, building, or equipment fund						
31	Retained earnings, endowment, accumulated inco				31			
27 28 29 30 31 32				870,966	32	955,472		
33	Total liabilities and net assets/fund balances			909,709	33	1,018,215		

Forn	990 (2021) MY FRIEND'S PLAC. 02-040', 97			Pa	ge <b>12</b>
Pa	art XI Reconciliation of Net Assets				
	Check if Schedule O contains a response or note to any line in this Part XI	OK OKYAL	construction and		X
1	Total revenue (must equal Part VIII, column (A), line 12)	1	5.	33,	691
2	Total expenses (must equal Part IX, column (A), line 25)	2	4	65,	158
3	Revenue less expenses. Subtract line 2 from line 1	3		68,	533
4	Net assets or fund balances at beginning of year (must equal Part X, line 32, column (A))	4	8	70,	966
5	Net unrealized gains (losses) on investments	5		-	156
6	Donated services and use of facilities	6			
7	Investment expenses	7			
8	Prior period adjustments	8			
9	Other changes in net assets or fund balances (explain on Schedule O)	9		16,	129
10	Net assets or fund balances at end of year. Combine lines 3 through 9 (must equal Part X, line				
	32, column (B))	10	9.	55,	472
Pa	irt XII Financial Statements and Reporting				
	Check if Schedule O contains a response or note to any line in this Part XII				
				Yes	No
1	Accounting method used to prepare the Form 990: Cash X Accrual Other				
	If the organization changed its method of accounting from a prior year or checked "Other," explain on				
	Schedule O.				
2a	Were the organization's financial statements compiled or reviewed by an independent accountant?		2a		X
	If "Yes," check a box below to indicate whether the financial statements for the year were compiled or	tha seres in			
	reviewed on a separate basis, consolidated basis, or both:		THE P		
	Separate basis Consolidated basis Both consolidated and separate basis				
b	Were the organization's financial statements audited by an independent accountant?		2b	X	
	If "Yes," check a box below to indicate whether the financial statements for the year were audited on a		# 1 # 1 # 1 # 1 # 1 # 1 # 1 # 1 # 1 # 1		
	separate basis, consolidated basis, or both:				
	Separate basis Consolidated basis Both consolidated and separate basis		-1.3		
С	If "Yes" to line 2a or 2b, does the organization have a committee that assumes responsibility for oversight of				
	the audit, review, or compilation of its financial statements and selection of an independent accountant?		2c	X	
	If the organization changed either its oversight process or selection process during the tax year, explain on				
	Schedule O.			8111	
3a	As a result of a federal award, was the organization required to undergo an audit or audits as set forth in the				
	Single Audit Act and OMB Circular A-133?		3a		X
b	If "Yes," did the organization undergo the required audit or audits? If the organization did not undergo the				
	required audit or audits, explain why on Schedule O and describe any steps taken to undergo such audits		3b		

Form **990** (2021)

4785 MY FRIEND'S PLACE

02-0407497 FYE: 6/30/2022

# **Federal Statements**

5/31/2023 9:40 AM

Form 990 - Federal General Footnote

# Description

PART 1, LINE 9B, DIRECT EXPENSES
DIRECT EXPENSES OF BINGO GAMES CONSIST OF PRIZES AND AWARDS, HALL RENTAL,
TAXES AND LICENSES, SUPPLIES AND OTHER RELATED COSTS.

## SCHEDULE A (Form 990)

Department of the Treasury Internal Revenue Service

# Pub..c Charity Status and Public Support

Complete if the organization is a section 501(c)(3) organization or a section 4947(a)(1) nonexempt charitable trust.

▶ Attach to Form 990 or Form 990-EZ.

▶ Go to www.irs.gov/Form990 for instructions and the latest information.

OMB No. 1545-0047

2021

Open to Public Inspection

Employer identification number Name of the organization MY FRIEND'S PLACE 02-0407497 Part I Reason for Public Charity Status. (All organizations must complete this part.) See instructions. The organization is not a private foundation because it is: (For lines 1 through 12, check only one box.) 1 A church, convention of churches, or association of churches described in section 170(b)(1)(A)(i). 2 A school described in section 170(b)(1)(A)(ii). (Attach Schedule E (Form 990).) 3 A hospital or a cooperative hospital service organization described in section 170(b)(1)(A)(iii). A medical research organization operated in conjunction with a hospital described in section 170(b)(1)(A)(iii). Enter the hospital's name, city, and state: 5 An organization operated for the benefit of a college or university owned or operated by a governmental unit described in section 170(b)(1)(A)(iv). (Complete Part II.) 6 A federal, state, or local government or governmental unit described in section 170(b)(1)(A)(v). An organization that normally receives a substantial part of its support from a governmental unit or from the general public described in section 170(b)(1)(A)(vi). (Complete Part II.) 8 A community trust described in section 170(b)(1)(A)(vi). (Complete Part II.) An agricultural research organization described in section 170(b)(1)(A)(ix) operated in conjunction with a land-grant college or university or a non-land-grant college of agriculture (see instructions). Enter the name, city, and state of the college or An organization that normally receives (1) more than 33 1/3% of its support from contributions, membership fees, and gross receipts from activities related to its exempt functions, subject to certain exceptions; and (2) no more than 331/3% of its support from gross investment income and unrelated business taxable income (less section 511 tax) from businesses acquired by the organization after June 30, 1975. See section 509(a)(2). (Complete Part III.) 11 An organization organized and operated exclusively to test for public safety. See section 509(a)(4). An organization organized and operated exclusively for the benefit of, to perform the functions of, or to carry out the purposes of 12 one or more publicly supported organizations described in section 509(a)(1) or section 509(a)(2). See section 509(a)(3). Check the box on lines 12a through 12d that describes the type of supporting organization and complete lines 12e, 12f, and 12g. Type I. A supporting organization operated, supervised, or controlled by its supported organization(s), typically by giving the supported organization(s) the power to regularly appoint or elect a majority of the directors or trustees of the supporting organization. You must complete Part IV, Sections A and B. Type II. A supporting organization supervised or controlled in connection with its supported organization(s), by having control or management of the supporting organization vested in the same persons that control or manage the supported organization(s). You must complete Part IV, Sections A and C. Type III functionally integrated. A supporting organization operated in connection with, and functionally integrated with, its supported organization(s) (see instructions). You must complete Part IV, Sections A, D, and E. Type III non-functionally integrated. A supporting organization operated in connection with its supported organization(s) that is not functionally integrated. The organization generally must satisfy a distribution requirement and an attentiveness requirement (see instructions). You must complete Part IV, Sections A and D, and Part V. Check this box if the organization received a written determination from the IRS that it is a Type II, Type III, Type III functionally integrated, or Type III non-functionally integrated supporting organization. Enter the number of supported organizations Provide the following information about the supported organization(s). (iv) Is the organization (i) Name of supported (iii) Type of organization (v) Amount of monetary (vi) Amount of organization listed in your governing (described on lines 1-10 support (see other support (see above (see instructions)) document? instructions) instructions) Yes No (A) (B)

For Paperwork Reduction Act Notice, see the Instructions for Form 990 or 990-EZ.

Schedule A (Form 990) 2021

(C)

(D)

(E)

Support Schedule for Organizations Described in Sections 170(b)(1)(A)(iv) and 170(b)(1)(A)(vi) (Complete only if you checked the box on line 5, 7, or 8 of Part I or if the organization failed to qualify under Part III. If the organization fails to qualify under the tests listed below, please complete Part III.)

500	tion A Public Cupport	i lails to quality t	inder the tests	iisted below, p	icase complete	rait III.)	
	etion A. Public Support	(-) 2047	(h) 0040	(=) 2040	(4) 2000	(=) 2004	(6) T. t. l
Cale	ndar year (or fiscal year beginning in)	(a) 2017	(b) 2018	(c) 2019	(d) 2020	(e) 2021	(f) Total
1	Gifts, grants, contributions, and membership fees received. (Do not include any "unusual grants.")	232,629	266,980	304,679	425,517	370,824	1,600,629
2	Tax revenues levied for the organization's benefit and either paid to or expended on its behalf						
3	The value of services or facilities furnished by a governmental unit to the organization without charge						
<b>4 5</b>	Total. Add lines 1 through 3  The portion of total contributions by each person (other than a governmental unit or publicly supported organization) included on line 1 that exceeds 2% of the amount shown on line 11, column (f)	232,629	266,980	304,679	425,517	370,824	1,600,629
6	Public support. Subtract line 5 from line 4						1,600,629
	tion B. Total Support						
Cale	ndar year (or fiscal year beginning in)	(a) 2017	(b) 2018	(c) 2019	(d) 2020	(e) 2021	(f) Total
7	Amounts from line 4	232,629	266,980	304,679	425,517	370,824	1,600,629
8	Gross income from interest, dividends, payments received on securities loans, rents, royalties, and income from similar sources	142	87	108	142	58	537
9	Net income from unrelated business activities, whether or not the business is regularly carried on						
10	Other income. Do not include gain or loss from the sale of capital assets (Explain in Part VI.)	52,344	77,761	57,610	105,907	93,105	386,727
11	Total support. Add lines 7 through 10				mis some state in		1,987,893
12	Gross receipts from related activities, etc.					12	172,991
13	First 5 years. If the Form 990 is for the or		cond, third, fourth,	or fifth tax year as	s a section 501(c)(	3)	. —
500	organization, check this box and stop her				· Et · · · · · · · · · · · · · · · · · ·		
	tion C. Computation of Public Su		-	40.			
14	Public support percentage for 2021 (line 6			(1))		14	80.52%
15	Public support percentage from 2020 Sche				, empreto, na jernena 2 4/20/	15	79.56%
104	33 1/3% support test—2021. If the organization quality				3 1/3% or more, cr	ieck this	▶ X
b	box and stop here. The organization quali 33 1/3% support test—2020. If the organization				in 22 1/20/ or mo		
b	this box and stop here. The organization of			ization			<b>.</b> .
17a	10%-facts-and-circumstances test—202				or 16b, and line		EFE 181 - 1952
., u	10% or more, and if the organization meet	•					
	Part VI how the organization meets the fac						
	organization		_	•			▶ □
b	10%-facts-and-circumstances test—202						
	15 is 10% or more, and if the organization	-					
	in Part VI how the organization meets the organization	facts-and-circumsta	inces test. The org	anization qualifies	as a publicly supp	oorted	▶ □
18	Private foundation. If the organization did instructions	d not check a box or	n line 13, 16a, 16b,	, 17a, or 17b, ched	ck this box and see	9	COLUMN PER
		THE RESERVE OF THE PARTY OF THE			· continue to the continue of	CONTRACTOR PROPERTY.	

Section A. Public Support

# Support Schedule for Organizations Described in Section 509(a)(2)

(Complete only if you checked the box on line 10 of Part I or if the organization failed to qualify under Part II. If the organization fails to qualify under the tests listed below, please complete Part II.)

Cale	ndar year (or fiscal year beginning in)	(a) 2017	<b>(b)</b> 2018	(c) 2019	(d) 2020	(e) 2021	(f) Total
1	Gifts, grants, contributions, and membership fees received. (Do not include any "unusual grants.")						
2	Gross receipts from admissions, merchandise sold or services performed, or facilities furnished in any activity that is related to the organization's tax-exempt purpose						
3	Gross receipts from activities that are not an unrelated trade or business under section 513						
4	Tax revenues levied for the organization's benefit and either paid to or expended on its behalf						
5	The value of services or facilities furnished by a governmental unit to the organization without charge						
6	Total. Add lines 1 through 5						
7a	Amounts included on lines 1, 2, and 3 received from disqualified persons						
b	Amounts included on lines 2 and 3 received from other than disqualified persons that exceed the greater of \$5,000 or 1% of the amount on line 13 for the year						
С	Add lines 7a and 7b						
8	Public support. (Subtract line 7c from line 6.)						
	tion B. Total Support						
Caler	ndar year (or fiscal year beginning in)	(a) 2017	(b) 2018	(c) 2019	(d) 2020	(e) 2021	(f) Total
9	Amounts from line 6						
10a	Gross income from interest, dividends, payments received on securities loans, rents, royalties, and income from similar sources						
b	Unrelated business taxable income (less section 511 taxes) from businesses acquired after June 30, 1975						
С	Add lines 10a and 10b						
11	Net income from unrelated business activities not included on line 10b, whether or not the business is regularly carried on						
12	Other income. Do not include gain or loss from the sale of capital assets (Explain in Part VI.)						
13	Total support. (Add lines 9, 10c, 11, and 12.)						
14	First 5 years. If the Form 990 is for the or	ganization's first,	second, third, fourt	h, or fifth tax year	as a section 501(c	:)(3)	
_	organization, check this box and stop her				in topics in the contract	a de la constitue de	
Sec	tion C. Computation of Public Su						
15	Public support percentage for 2021 (line 8	3, column (f), divide	ed by line 13, colur	nn (f))		1	
16	Public support percentage from 2020 Sch					1	6 %
	tion D. Computation of Investme						
17	Investment income percentage for 2021 (I			3, column (f))			
	Investment income percentage from 2020						8 %
19a	33 1/3% support tests—2021. If the orga						. [
	17 is not more than 33 1/3%, check this b		-		•		eran essare, er 🕨 📙
b	33 1/3% support tests—2020. If the orga						
20	line 18 is not more than 33 1/3%, check the		-			-	
20	Private foundation. If the organization di	а посспеск а вох	on line 14, 19a, or	ieu, check this bo	ox and see instruct	Nasv.	Julo A (Form 990) 2021

# Part IV Supporting Organizations

(Complete only if you checked a box in line 12 on Part I. If you checked box 12a, Part I, complete Sections A and B. If you checked box 12b, Part I, complete Sections A and C. If you checked box 12c, Part I, complete Sections A, D, and E. If you checked box 12d, Part I, complete Sections A and D, and complete Part V.)

## Section A. All Supporting Organizations

- 1 Are all of the organization's supported organizations listed by name in the organization's governing documents? If "No," describe in **Part VI** how the supported organizations are designated. If designated by class or purpose, describe the designation. If historic and continuing relationship, explain.
- 2 Did the organization have any supported organization that does not have an IRS determination of status under section 509(a)(1) or (2)? If "Yes," explain in **Part VI** how the organization determined that the supported organization was described in section 509(a)(1) or (2).
- **3a** Did the organization have a supported organization described in section 501(c)(4), (5), or (6)? If "Yes," answer lines 3b and 3c below.
- b Did the organization confirm that each supported organization qualified under section 501(c)(4), (5), or (6) and satisfied the public support tests under section 509(a)(2)? If "Yes," describe in **Part VI** when and how the organization made the determination.
- c Did the organization ensure that all support to such organizations was used exclusively for section 170(c)(2)(B) purposes? If "Yes." explain in **Part VI** what controls the organization put in place to ensure such use.
- 4a Was any supported organization not organized in the United States ("foreign supported organization")? If "Yes," and if you checked box 12a or 12b in Part I, answer lines 4b and 4c below.
- **b** Did the organization have ultimate control and discretion in deciding whether to make grants to the foreign supported organization? If "Yes," describe in **Part VI** how the organization had such control and discretion despite being controlled or supervised by or in connection with its supported organizations.
- c Did the organization support any foreign supported organization that does not have an IRS determination under sections 501(c)(3) and 509(a)(1) or (2)? If "Yes," explain in **Part VI** what controls the organization used to ensure that all support to the foreign supported organization was used exclusively for section 170(c)(2)(B) purposes.
- 5a Did the organization add, substitute, or remove any supported organizations during the tax year? If "Yes," answer lines 5b and 5c below (if applicable). Also, provide detail in **Part VI**, including (i) the names and EIN numbers of the supported organizations added, substituted, or removed; (ii) the reasons for each such action; (iii) the authority under the organization's organizing document authorizing such action; and (iv) how the action was accomplished (such as by amendment to the organizing document).
- b Type I or Type II only. Was any added or substituted supported organization part of a class already designated in the organization's organizing document?
- c Substitutions only. Was the substitution the result of an event beyond the organization's control?
- Did the organization provide support (whether in the form of grants or the provision of services or facilities) to anyone other than (i) its supported organizations, (ii) individuals that are part of the charitable class benefited by one or more of its supported organizations, or (iii) other supporting organizations that also support or benefit one or more of the filing organization's supported organizations? If "Yes," provide detail in **Part VI**.
- 7 Did the organization provide a grant, loan, compensation, or other similar payment to a substantial contributor (as defined in section 4958(c)(3)(C)), a family member of a substantial contributor, or a 35% controlled entity with regard to a substantial contributor? If "Yes," complete Part I of Schedule L (Form 990).
- 8 Did the organization make a loan to a disqualified person (as defined in section 4958) not described on line 7? If "Yes," complete Part I of Schedule L (Form 990).
- 9a Was the organization controlled directly or indirectly at any time during the tax year by one or more disqualified persons, as defined in section 4946 (other than foundation managers and organizations described in section 509(a)(1) or (2))? If "Yes." provide detail in Part VI.
- **b** Did one or more disqualified persons (as defined on line 9a) hold a controlling interest in any entity in which the supporting organization had an interest? If "Yes," provide detail in **Part VI**.
- c Did a disqualified person (as defined on line 9a) have an ownership interest in, or derive any personal benefit from, assets in which the supporting organization also had an interest? If "Yes," provide detail in **Part VI**.
- Was the organization subject to the excess business holdings rules of section 4943 because of section 4943(f) (regarding certain Type II supporting organizations, and all Type III non-functionally integrated supporting organizations)? If "Yes," answer line 10b below.
  - b Did the organization have any excess business holdings in the tax year? (Use Schedule C, Form 4720, to determine whether the organization had excess business holdings.)

	Yes	No
1		
2		
3a		
3b	אַרעט אוויעעערעס	
3c	4	
4a		
4b		
4c	- aru quan	
5a		n negar
5b 5c		
6		
8		
9a		
9b		
9c		
10a		reignistes.
10b	\ (Form 9	

	die A (Foliman) 2021 MT FIXTHIND S FIRSCH	1201		rage <b>J</b>
Pai	t IV Supporting Organizations (continued)			
			Yes	No
11	Has the organization accepted a gift or contribution from any of the following persons?			#
а	A person who directly or indirectly controls, either alone or together with persons described on lines 11b and			
	11c below, the governing body of a supported organization?	11a		
b	A family member of a person described on line 11a above?	11b		
С	A 35% controlled entity of a person described on line 11a or 11b above? If "Yes" to line 11a, 11b, or 11c,			
	provide detail in Part VI.	11c		
Sect	ion B. Type I Supporting Organizations			
			Yes	No
1	Did the governing body, members of the governing body, officers acting in their official capacity, or membership of one or			
	more supported organizations have the power to regularly appoint or elect at least a majority of the organization's officers,			
	directors, or trustees at all times during the tax year? If "No," describe in Part VI how the supported organization(s)			
	effectively operated, supervised, or controlled the organization's activities. If the organization had more than one supporte	a l	en e	
	organization, describe how the powers to appoint and/or remove officers, directors, or trustees were allocated among the			
	supported organizations and what conditions or restrictions, if any, applied to such powers during the tax year.	1	HURAN MIN	
2	Did the organization operate for the benefit of any supported organization other than the supported		ellet ellet	
2	organization operate of the benefit of any supported organization other than the supported organization of the benefit of any supported organization? If "Yes," explain in <b>Part</b>			o Marie
		+1		Carra din 1
	VI how providing such benefit carried out the purposes of the supported organization(s) that operated,	JURGOEDIN		
Soot	supervised, or controlled the supporting organization.	2		
Seci	ion C. Type II Supporting Organizations			
			Yes	No
1	Were a majority of the organization's directors or trustees during the tax year also a majority of the directors			
	or trustees of each of the organization's supported organization(s)? If "No," describe in Part VI how control	HAC TO		
	or management of the supporting organization was vested in the same persons that controlled or managed	النسافية. ا	uu ee iib	
	the supported organization(s).	1		
Sect	ion D. All Type III Supporting Organizations			
			Yes	No
1	Did the organization provide to each of its supported organizations, by the last day of the fifth month of the			
	organization's tax year, (i) a written notice describing the type and amount of support provided during the prior tax			
	year, (ii) a copy of the Form 990 that was most recently filed as of the date of notification, and (iii) copies of the	15/11/11/68		
	organization's governing documents in effect on the date of notification, to the extent not previously provided?	1		
2	Were any of the organization's officers, directors, or trustees either (i) appointed or elected by the supported			
	organization(s) or (ii) serving on the governing body of a supported organization? If "No," explain in Part VI how			e de la composición dela composición de la composición de la composición de la composición dela composición dela composición dela composición de la composición de la composición dela composición de la composición dela c
	the organization maintained a close and continuous working relationship with the supported organization(s).	2		
3	By reason of the relationship described on line 2, above, did the organization's supported organizations have			
	a significant voice in the organization's investment policies and in directing the use of the organization's			
	income or assets at all times during the tax year? If "Yes," describe in Part VI the role the organization's			h
	supported organizations played in this regard.	3		
Sect	ion E. Type III Functionally Integrated Supporting Organizations			
1	Check the box next to the method that the organization used to satisfy the Integral Part Test during the year (see instruct	ions).		
а	The organization satisfied the Activities Test. Complete line 2 below.	,		
b	The organization is the parent of each of its supported organizations. Complete line 3 below.			
С	The organization supported a governmental entity. Describe in Part VI how you supported a governmental entity (see	instructions)		
2	Activities Test. Answer lines 2a and 2b below.	1	Yes	No
а	Did substantially all of the organization's activities during the tax year directly further the exempt purposes of			
	the supported organization(s) to which the organization was responsive? If "Yes," then in Part VI identify			
	those supported organizations and explain how these activities directly furthered their exempt purposes,			
	how the organization was responsive to those supported organizations, and how the organization determined			10 H24
	that these activities constituted substantially all of its activities.	2a		
Ы		Zd		
b	Did the activities described on line 2a, above, constitute activities that, but for the organization's			
	involvement, one or more of the organization's supported organization(s) would have been engaged in? If			l l
	"Yes," explain in <b>Part VI</b> the reasons for the organization's position that its supported organization(s) would			
	have engaged in these activities but for the organization's involvement.	2b		
3	Parent of Supported Organizations. Answer lines 3a and 3b below.			
а	Did the organization have the power to regularly appoint or elect a majority of the officers, directors, or			
	trustees of each of the supported organizations? If "Yes" or "No," provide details in Part VI.	3a		
b	Did the organization exercise a substantial degree of direction over the policies, programs, and activities of each			
	of its supported organizations? If "Yes," describe in Part VI the role played by the organization in this regard.	3b		

Sched	ule A (Form 990) 2021 MY FEND'S PLACE		02-0407	497	Page 6
Pai	rt V Type III Non-Functionally Integrated 509(a)(3) Supporting Org	aniza	tions		
1	Check here if the organization satisfied the Integral Part Test as a qualifying trust on No	ov. 20,	1970 (explain in <b>Part VI</b> ).	See	
	instructions. All other Type III non-functionally integrated supporting organizations mu	st com	olete Sections A through E	,	
Sec	tion A - Adjusted Net Income		(A) Prior Year	(B) Current ' (optional	
1	Net short-term capital gain	1			
2	Recoveries of prior-year distributions	2			
3	Other gross income (see instructions)	3			
4	Add lines 1 through 3.	4			
5	Depreciation and depletion	5			
6	Portion of operating expenses paid or incurred for production or collection				
	of gross income or for management, conservation, or maintenance of				
	property held for production of income (see instructions)	6			
7	Other expenses (see instructions)	7			
8	Adjusted Net Income (subtract lines 5, 6, and 7 from line 4)	8			
Sec	tion B – Minimum Asset Amount		(A) Prior Year	(B) Current ' (optional	
1	Aggregate fair market value of all non-exempt-use assets (see				
	instructions for short tax year or assets held for part of year):				
a	Average monthly value of securities	1a			
t	Average monthly cash balances	1b			
	Fair market value of other non-exempt-use assets	1c			
	Total (add lines 1a, 1b, and 1c)	1d			
e	Discount claimed for blockage or other factors	N / 11/2 N.111/10		THE PROPERTY OF	
	(explain in detail in <b>Part VI</b> ):			Ten accord	
2	Acquisition indebtedness applicable to non-exempt-use assets	2			
3	Subtract line 2 from line 1d.	3			
4	Cash deemed held for exempt use. Enter 0.015 of line 3 (for greater amount,				
	see instructions).	4			
_ 5	Net value of non-exempt-use assets (subtract line 4 from line 3)	5			
6	Multiply line 5 by 0.035.	6			
7	Recoveries of prior-year distributions	7			
8	Minimum Asset Amount (add line 7 to line 6)	8			
Sect	tion C – Distributable Amount			Current Ye	ar
1	Adjusted net income for prior year (from Section A, line 8, column A)	1			
2	Enter 0.85 of line 1.	2			
3	Minimum asset amount for prior year (from Section B, line 8, column A)	3			
4	Enter greater of line 2 or line 3.	4			
5	Income tax imposed in prior year	5			
6	Distributable Amount. Subtract line 5 from line 4, unless subject to				
	emergency temporary reduction (see instructions).	6			
7	Check here if the current year is the organization's first as a non-functionally integrated	Type II	Leunporting organization		

(see instructions).

Pai	t V Type III Non-Functionally Integrated 509(a)(3)	Supporting Organiza	itions (continued)	
Sec	tion D – Distributions			Current Year
1_	Amounts paid to supported organizations to accomplish exempt purp	oses		
2	Amounts paid to perform activity that directly furthers exempt purpos	es of supported		
	organizations, in excess of income from activity			
3_	Administrative expenses paid to accomplish exempt purposes of sup	ported organizations		
4	Amounts paid to acquire exempt-use assets			
5	Qualified set-aside amounts (prior IRS approval required—provide de	etails in <b>Part VI</b> )		
6	Other distributions (describe in Part VI). See instructions.			
	Total annual distributions. Add lines 1 through 6.			
8	Distributions to attentive supported organizations to which the organi	zation is responsive		
	(provide details in Part VI). See instructions.			
9_	Distributable amount for 2021 from Section C, line 6			
_10	Line 8 amount divided by line 9 amount			
Sec	tion E - Distribution Allocations (see instructions)	(i) Excess Distributions	(ii) Underdistributions Pre-2021	(iii) Distributable Amount for 2021
1	Distributable amount for 2021 from Section C, line 6			
2	Underdistributions, if any, for years prior to 2021 (reasonable cause required–explain in <b>Part VI</b> ). See instructions.			
3	Excess distributions carryover, if any, to 2021			
a	From 2016	— n minureni in tin		
b	From 2017			
c	From 2018	Samuel St. III		
d	From 2019			
е	From 2020			
f	Total of lines 3a through 3e			
g	Applied to underdistributions of prior years			
h	Applied to 2021 distributable amount			TO AND TO AND THE PARTY OF THE
i	Carryover from 2016 not applied (see instructions)			
j	Remainder. Subtract lines 3g, 3h, and 3i from line 3f.			
4	Distributions for 2021 from			
	Section D, line 7: \$			
a	Applied to underdistributions of prior years			
b	Applied to 2021 distributable amount			
c	Remainder. Subtract lines 4a and 4b from line 4.			
5	Remaining underdistributions for years prior to 2021, if			
	any. Subtract lines 3g and 4a from line 2. For result			
	greater than zero, explain in Part VI. See instructions.			
6	Remaining underdistributions for 2021 Subtract lines 3h			
	and 4b from line 1. For result greater than zero, explain in			
	Part VI. See instructions.			
7	Excess distributions carryover to 2022. Add lines 3j			
	and 4c.			n 4. Bloss of the less of the
8	Breakdown of line 7			
a	Excess from 2017			
b	Excess from 2018			
	Excess from 2019			
	Excess from 2020			
е	Excess from 2021			

Schedule A (Form 990) 2021 MY FLIEND	S PLACE		02-0407497	Page 8
Part VI Supplemental Information. Provide III, line 12; Part IV, Section A, lines 1, B, lines 1 and 2; Part IV, Section C, li 3a, and 3b; Part V, line 1; Part V, Sec lines 2, 5, and 6. Also complete this p	2, 3b, 3c, 4b, 4c, ne 1; Part IV, Sec tion B, line 1e; Pa	, 5a, 6, 9a, 9b, 9c, 11a ction D, lines 2 and 3; art V, Section D, lines	a, 11b, and 11c; Part IV, Part IV, Section E, lines 5, 6, and 8; and Part V,	Section 1c, 2a, 2b,
PART II, LINE 10 - OTHER INCO	ME DETAIL			
BINGO/PULL TAB RECEIPTS	\$	5,499,189		22.
LESS EXPENSES	\$	-5,112,462	e decado que como obras acomo de acomo de como	STOL SERVICE CONTONIA
(2.3.1 to 1.40 to 1.60				e e e e e e e e e e e e e e e e e e e
A THEOREM AND ADDRESS OF THE PROPERTY OF THE PARTY OF THE	to di uto diamant. S	'Automatichestum' Elotaine ' 1800 ' An		or some or substitute.
Transference the transference of the contract the contract to	of the testiment of the	nataan Mastar (Pinstian Masta	ing rationshi natih ng ra ra rati sak	332 • 000000 • KN • 0000000 \$20 • •
	-0111111-1-00-1-01-1	• • • • • • • • • • • • • • • • • • •	219 (***) EIS FOLTH EIS KEIN KAN BOOKE	a.xis.a.xta
- segress sign avi. signs seeks direction signs seems of suggestions.		* 67'44 F33 F66'44 F35' F66'44 F33 * 65'54	60.111160.101.15.11.75.711	a
- INTEREST. LINE AND PROTOTOGOS BATTLESS SELS, LES APPROTOS SELS LINES.		referenti recensiti recenses socioner	Managara and Yangi and Italy and Control	er regeritir rem tital re
		TENE TENEDER SERVERS MED FEREN	513 (522) 513 (510) 513 (41) <u>111</u> (41) 6	23 × 62302162 × 35 × 623 × 32
			60 - 000 - 60 - 000 - 60 - 41 - 69 - 45 - 6	ed eVidoce (O est e Ripelio)
• en eco. de montegation en en en enero das de desta apare	2.18.424222222		real results of the section of the section of	2000. DB 0. 24 . 9
	7. 788 . 1884 . 1884	. Nov. polycocopychologycycholog		Sanger off over the tra
· Signature de la composição de la compo				1 15555 150 1 131 1155 s
C 181-050 (COSCOSOSOSOSOSOSOS COS COSCOSOSOS CO COCONECO CO	****************			
			50	. never particles, to here
O DES ANTE ESCRIPTION DESCRIPTIONS AND DESCRIPTIONS OF	o, des loviendes laves, servi	ricanica i Vincento, facilica	S	esta dense um
a salam and an analysis and a salam and the salam and an analysis and an analy	or swinding for following		en rangeman . eenesaliseeren R	ratio energy const
			823	(6.61-) (6.11-40)
* er-m-1930man errom-mannan monta men (a. 1120m.)	n ce uco ce ovelos:			
	57 553 N. 555557 5555 15 ANS	10.2° 0.00.3° 1° 0.00.00° 0.00° 0.0° 0.00° 0.00° 0.00° 0.00° 0.00° 0.00° 0.00° 0.00° 0.00° 0.00° 0.00° 0.00° 0.00° 0.00° 0.00° 0.00° 0.00° 0.00° 0.00° 0.00° 0.00° 0.00° 0.00° 0.00° 0.00° 0.00° 0.00° 0.00° 0.00° 0.00° 0.00° 0.00° 0.00° 0.00° 0.00° 0.00° 0.00° 0.00° 0.00° 0.00° 0.00° 0.00° 0.00° 0.00° 0.00° 0.00° 0.00° 0.00° 0.00° 0.00° 0.00° 0.00° 0.00° 0.00° 0.00° 0.00° 0.00° 0.00° 0.00° 0.00° 0.00° 0.00° 0.00° 0.00° 0.00° 0.00° 0.00° 0.00° 0.00° 0.00° 0.00° 0.00° 0.00° 0.00° 0.00° 0.00° 0.00° 0.00° 0.00° 0.00° 0.00° 0.00° 0.00° 0.00° 0.00° 0.00° 0.00° 0.00° 0.00° 0.00° 0.00° 0.00° 0.00° 0.00° 0.00° 0.00° 0.00° 0.00° 0.00° 0.00° 0.00° 0.00° 0.00° 0.00° 0.00° 0.00° 0.00° 0.00° 0.00° 0.00° 0.00° 0.00° 0.00° 0.00° 0.00° 0.00° 0.00° 0.00° 0.00° 0.00° 0.00° 0.00° 0.00° 0.00° 0.00° 0.00° 0.00° 0.00° 0.00° 0.00° 0.00° 0.00° 0.00° 0.00° 0.00° 0.00° 0.00° 0.00° 0.00° 0.00° 0.00° 0.00° 0.00° 0.00° 0.00° 0.00° 0.00° 0.00° 0.00° 0.00° 0.00° 0.00° 0.00° 0.00° 0.00° 0.00° 0.00° 0.00° 0.00° 0.00° 0.00° 0.00° 0.00° 0.00° 0.00° 0.00° 0.00° 0.00° 0.00° 0.00° 0.00° 0.00° 0.00° 0.00° 0.00° 0.00° 0.00° 0.00° 0.00° 0.00° 0.00° 0.00° 0.00° 0.00° 0.00° 0.00° 0.00° 0.00° 0.00° 0.00° 0.00° 0.00° 0.00° 0.00° 0.00° 0.00° 0.00° 0.00° 0.00° 0.00° 0.00° 0.00° 0.00° 0.00° 0.00° 0.00° 0.00° 0.00° 0.00° 0.00° 0.00° 0.00° 0.00° 0.00° 0.00° 0.00° 0.00° 0.00° 0.00° 0.00° 0.00° 0.00° 0.00° 0.00° 0.00° 0.00° 0.00° 0.00° 0.00° 0.00° 0.00° 0.00° 0.00° 0.00° 0.00° 0.00° 0.00° 0.00° 0.00° 0.00° 0.00° 0.00° 0.00° 0.00° 0.00° 0.00° 0.00° 0.00° 0.00° 0.00° 0.00° 0.00° 0.00° 0.00° 0.00° 0.00° 0.00° 0.00° 0.00° 0.00° 0.00° 0.00° 0.00° 0.00° 0.00° 0.00° 0.00° 0.00° 0.00° 0.00° 0.00° 0.00° 0.00° 0.00° 0.00° 0.00° 0.00° 0.00° 0.00° 0.00° 0.00° 0.00° 0.00° 0.00° 0.00° 0.00° 0.00° 0.00° 0.00° 0.00° 0.00° 0.00° 0.00° 0.00° 0.00° 0.00° 0.00° 0.00° 0.00° 0.00° 0.00° 0.00° 0.00° 0.00° 0.00° 0.00° 0.00° 0.00° 0.00° 0.00° 0.00° 0.00° 0.00° 0.00° 0.00° 0.00° 0.00° 0.00° 0.00° 0.00° 0.00° 0.00° 0.00° 0.00° 0.00° 0.00° 0.00° 0.00° 0.00° 0.00° 0.00° 0.00° 0.00° 0.00° 0.00°		\$1.515.51P912.5 • 1837 • 64
		00% - 128 - 1100s - 126 - 1165 - 127 - 1100s -	0.0100000000000000000000000000000000000	
2. S200222 NO. 1809-1809-1809-180 NO. 1809-1809-1809-1809-1809-1809-1809-1809-		(1400)	m or stalmages. Free, 223925 Pe	
<ul> <li>SECONOMINATOR MODI AND DE DANS DES DESCRIPTIONS DE LA RECUENTA DEL RECUENTA DE LA RECUENTA DE LA RECUENTA DEL RECUENTA DE LA RECUENTA DEL RECUENTA DE LA RECUENTA DE LA RECUENTA DE LA RECUENTA DE LA RECUENTA DEL RECUENTA DE LA RECUENTA DEL RECUENTA DE LA REC</li></ul>		pen 88 347 pertuga	N. MATTI, MITCHISTO, J. MATT. STEELEN. WA	

Department of the Treasury Internal Revenue Service

Name of the organization

**Schedule of Contributors** 

► Attach to Form 990 or Form 990-PF.

► Go to www.irs.gov/Form990 for the latest information.

OMB No. 1545-0047

Employer identification number

2021

MY FRIEND'S PLACE 02-0407497

Organization type (check one):					
Filers of:	Section:				
Form 990 or 990-EZ	$\mathbf{X}$ 501(c)( $3$ ) (enter number) organization				
	4947(a)(1) nonexempt charitable trust not treated as a private foundation				
	527 political organization				
Form 990-PF	501(c)(3) exempt private foundation				
	4947(a)(1) nonexempt charitable trust treated as a private foundation				
	501(c)(3) taxable private foundation				
<b>Note:</b> Only a section 501(c)(7), instructions.	overed by the <b>General Rule</b> or a <b>Special Rule.</b> (8), or (10) organization can check boxes for both the General Rule and a Special Rule. See				
General Rule					
	ng Form 990, 990-EZ, or 990-PF that received, during the year, contributions totaling \$5,000 roperty) from any one contributor. Complete Parts I and II. See instructions for determining a bibutions.				
Special Rules					
regulations under section 16b, and that received	scribed in section 501(c)(3) filing Form 990 or 990-EZ that met the 33 <sup>1</sup> / <sub>3</sub> % support test of the ons 509(a)(1) and 170(b)(1)(A)(vi), that checked Schedule A (Form 990), Part II, line 13, 16a, or from any one contributor, during the year, total contributions of the greater of (1) \$5,000; or n (i) Form 990, Part VIII, line 1h; or (ii) Form 990-EZ, line 1. Complete Parts I and II.				
contributor, during the y	scribed in section 501(c)(7), (8), or (10) filing Form 990 or 990-EZ that received from any one year, total contributions of more than \$1,000 exclusively for religious, charitable, scientific, purposes, or for the prevention of cruelty to children or animals. Complete Parts I (entering ead of the contributor name and address), II, and III.				
contributor, during the y contributions totaled mo during the year for an e General Rule applies to	scribed in section 501(c)(7), (8), or (10) filing Form 990 or 990-EZ that received from any one year, contributions exclusively for religious, charitable, etc., purposes, but no such one than \$1,000. If this box is checked, enter here the total contributions that were received exclusively religious, charitable, etc., purpose. Don't complete any of the parts unless the of this organization because it received nonexclusively religious, charitable, etc., contributions during the year				
must answer "No" on Part IV, li	sn't covered by the General Rule and/or the Special Rules doesn't file Schedule B (Form 990), but it ne 2, of its Form 990; or check the box on line H of its Form 990-EZ or on its Form 990-PF, Part I, line the filing requirements of Schedule B (Form 990).				

Name of organization

MY FRIEND'S PLACE

Employer identification number 02-0407497

Part I	Contributors (see instructions). Use duplicate copies of Pa	art I if additional space is ne	eded.
(a) No.	(b) Name, address, and ZIP + 4	(c) Total contributions	(d) Type of contribution
1	NH EMERGENCY SHELTER/MCKINNEY GRANTS STATE OF NEW HAMPSHIRE  CONCORD NH 03301	\$ 127,395	Person X Payroll Noncash (Complete Part II for noncash contributions.)
(a) No.	(b) Name, address, and ZIP + 4	(c) Total contributions	(d) Type of contribution
2	CITY OF DOVER 288 CENTRAL AVENUE  DOVER NH 03820	\$ 11,000	Person X Payroll Noncash (Complete Part II for noncash contributions.)
(a) No.	(b) Name, address, and ZIP + 4	(c) Total contributions	(d) Type of contribution
3	CITY OF ROCHESTER 31 WAKEFIELD STREET ROCHESTER NH 03867	\$ 17,907	Person X Payroll Noncash (Complete Part II for noncash contributions.)
(a)	(b)	(c)	(d)
No.	Name, address, and ZIP + 4	Total contributions	Type of contribution
4	LEND A HELPING CAN 815 LAFAYETTE ROAD PORTSMOUTH NH 03801	\$ 23,934	Person X Payroll Noncash (Complete Part II for noncash contributions.)
(a) No.	(b) Name, address, and ZIP + 4	(c) Total contributions	(d) Type of contribution
5	UNITED WAY OF MASS BAY 51 SLEEPER STREET BOSTON MA 02210	\$ 13,988	Person X Payroll Noncash (Complete Part II for noncash contributions.)
(a) No.	(b) Name, address, and ZIP + 4	(c) Total contributions	(d) Type of contribution
6	DOBLES FOUNDATION BANK OF NEW HAMPSHIRE 3 EAGLE SQUARE CONCORD NH 03301	\$ 17,500	Person X Payroll Noncash (Complete Part II for noncash contributions.)

PAGE 2 OF 2

Page 2

Name of organization

MY FRIEND'S PLACE

Employer identification number 02-0407497

Part I	Contributors (see instructions). Use duplicate copies of P	art I if additional space is ne	eded.
(a) No.	(b) Name, address, and ZIP + 4	(c) Total contributions	(d) Type of contribution
-, <b>7</b> , 255	HANNAFORD BAGS4 FOR MY CAUSE PROGRAM PO BOX 4630  PORTSMOUTH NH 03802-4630	\$ 8,825	Person X Payroll Complete Part II for noncash contributions.)
(a) No.	(b) Name, address, and ZIP + 4	(c) Total contributions	(d) Type of contribution
8	LONG TERM CARE PARTNERS LLC 100 ARBORETUM DR SUITE 306 PORTSMOUTH NH 03801	\$ 8,000	Person X Payroll Noncash (Complete Part II for noncash contributions.)
(a) No.	(b) Name, address, and ZIP + 4	(c) Total contributions	(d) Type of contribution
9	NH EMERGENCY RENTAL ASSIST PROGRAM 577 CENTARL AVBE, STE 10  DOVER NH 03820	\$ 26,520	Person X Payroll Noncash (Complete Part II for noncash contributions.)
(a)	(b)	(c)	(d)
No.	Name, address, and ZIP + 4	Total contributions	Person Payroll Noncash (Complete Part II for noncash contributions.)
(a) No.	(b) Name, address, and ZIP + 4	(c) Total contributions	(d) Type of contribution
1		\$	Person Payroll Noncash (Complete Part II for noncash contributions.)
(a) No.	(b) Name, address, and ZIP + 4	(c) Total contributions	(d) Type of contribution
2 (5.555*		\$	Person Payroll Noncash (Complete Part II for noncash contributions.)

# **SCHEDULE D** (Form 990)

Department of the Treasury Internal Revenue Service

DAA

Supplemental Financial Statements
Complete if the organization answered "Yes" on Form 990,
Part IV, line 6, 7, 8, 9, 10, 11a, 11b, 11c, 11d, 11e, 11f, 12a, or 12b.
Attach to Form 990.

► Go to www.irs.gov/Form990 for instructions and the latest information.

OMB No. 1545-0047

Open to Public Inspection

Part II Organizations Maintaining Donor Advised Funds or Other Similar Funds or Accounts.  Complete if the Organization answered "Yes" on Form 990, Part IV, line 6.  1 Total number at end of year 2 Aggregate value of contributions to (during year) 3 Aggregate value of grants from (during year) 4 Aggregate value at end of year 5 Dolf the organization inform all ordines, consorting with the assets held in donor advised funds are the organization and onor advisors in writing that the assets held in donor advised funds are the organization and onor advisors in writing that grant funds can be used only for charitable purposes and not for the benefit of the donor or donor advisor, or for any other purpose conferring immerisable purposes and not for the benefit of the donor or donor advisor, or for any other purpose conferring immerisable purpose such as the property of the organization answered "Yes" on Form 990, Part IV, line 7.  1 Purpose(s) of conservation assements held by the organization (check at that pppt).    Preservation of a for organization answered "Yes" on Form 990, Part IV, line 7.  1 Purpose(s) of natural habitar.  2 Preservation of a form or for the benefit of preservation of a fund on fatural habitar.  3 Preservation of port or furth and the preservation of a fund of natural habitar.  4 Preservation of a fund of natural habitar.  4 Preservation of port or sucrements assements in the fund of a conservation assement on the list day of the tax year.  5 Total acreage restricted by conservation assements.  5 Total acreage restricted by conservation assements included in (c) acquired after 7/25/06, and not on a historic structure listed the fund of the	Name of the org	anization		Employer identification number
Part II   Organizations Maintaining Donor Advised Funds or Other Similar Funds or Accounts. Complete if the organization answered "Yes" on Form 990, Part IV, line 8.  1 Total number at end of year   Isolate and the property of the organization for funding year)   Isolate and organization answered search   Isolate and organization informal donor advised funds are the organization informal donor advised in the state and organization informal grantees, donors, and donor advised in writing that the assets held in donor advised funds are the organization informal grantees, donors, and donor advised in writing that grant funds can be used only for charitable purposes and rofe for the benefit of the donor or donor advised in writing that grant funds can be used only for charitable purposes and rofe for the benefit of the donor or donor advised in writing that grant funds can be used only for charitable purposes and rofe for the benefit of the donor or donor advised in writing that grant funds can be used only for charitable purposes and rofe for the benefit of the donor or donor advised in writing that grant funds can be used only for charitable purposes and rofe for the benefit of the donor or donor advised in writing that grant funds can be used only for charitable purposes and rofe for the benefit of the donor or donor advised funds are grant to the conservation or donor advised for the purpose of the form of a conservation of a donor donor or donor advised funds are grant from the fund of the funds of the funds of the funds are grant from the fund of the funds of th	MY FR	IEND'S PLACE		02-0407497
1 Total number at end of year 2 Aggregate value of grants from (guing year) 3 Aggregate value of grants from (guing year) 4 Aggregate value at end of year 5 Dich the organization inform all idenois and donor advisors in writing that the assets held in donor advisor 1 Dich the organization informal idenois and donor advisors in writing that grant funds can be used only for charitable purposes and not for the benefit of the donor or donor advisor, or for any other purpose conferring imperisable private benefit?  Part III Conservation Easements. Complete if the organization answered "Yes" on Form 990, Part IV, line 7.  1 Purpose(s) of conservation easements held by the organization (check all that apply).  2 Preservation of and for politic use (for example, recreation or education)  3 Preservation of a historically important land are 3 Preservation of organization answered "Yes" on Form 990, Part IV, line 7.  2 Complete in the organization answered "Yes" on Form 990, Part IV, line 7.  4 Purpose(s) of conservation easements held by the organization (check all that apply).  4 Preservation of an fartural rabitat  5 Preservation of open space  2 Complete lines 2s through 2st if the organization held e qualified conservation contribution in the form of a conservation  6 easement on the last day of the tax year.  5 Preservation of open space  2 Complete lines 2st through 2st if the organization held e qualified conservation contribution in the form of a conservation  7 easement on the last day of the tax year.  8 Total number of conservation easements  8 2b  8 Total acreage restricted by conservation easements  9 Total acreage restricted by conservation easements  1 Total acreage restricted by conservation easements  1 Total ore of conservation easements on a certified istoric structure included in (a)  2 c  1 Number of conservation easements modified, transferred, refereed, extinguished or terminated by the organization during the tax year.  5 Number of conservation easements modified, transferred, refereed, extinguis		Organizations Maintaining Donor Advised Fu	nds or Other Similar Funds or Form 990, Part IV, line 6.	
2 Aggregate value of contributions to (during year) 4 Aggregate value of grants from (culting year) 5 Did the organization inform all donors and conor advisors in writing that the assets held in donor advised funds are the organization's property, subject to the organization's exclusive legal control? 6 Did the organization inform all donors and conor advisors in writing that grant funds can be used only for charitable purposes and on for the benefit of the donor or advisor, or for any other purpose conferring impermisable provate benefit?  Part III Conservation Easements.  Complete if the organization answered "Yes" on Form 990, Part IV, line 7.  Purpose(5) of conservation assements held by the organization (check all that apply).  Preservation of land for public use (for example, recreation or advisors)   Preservation of a historically important land area   Preservation of open space    2 Complete lines 2a through 2d if the organization held a qualified conservation contribution in the form of a conservation reservation or the last day of the tax year.  3 Total number of conservation easements on a certified historic structure included in (a)   2 c			(a) Donor advised funds	(b) Funds and other accounts
2 Aggregate value of contributions to (during year) 4 Aggregate value of grants from (culting year) 5 Did the organization inform all donors and conor advisors in writing that the assets held in donor advised funds are the organization's property, subject to the organization's exclusive legal control? 6 Did the organization inform all donors and conor advisors in writing that grant funds can be used only for charitable purposes and on for the benefit of the donor or advisor, or for any other purpose conferring impermisable provate benefit?  Part III Conservation Easements.  Complete if the organization answered "Yes" on Form 990, Part IV, line 7.  Purpose(5) of conservation assements held by the organization (check all that apply).  Preservation of land for public use (for example, recreation or advisors)   Preservation of a historically important land area   Preservation of open space    2 Complete lines 2a through 2d if the organization held a qualified conservation contribution in the form of a conservation reservation or the last day of the tax year.  3 Total number of conservation easements on a certified historic structure included in (a)   2 c	1 Total n	number at end of year		
A Aggregate value of grants from (during year)  Aggregate value at end of year  Aggregate value at end of year  Die the organization inform all donors and donor advisors in writing that the assets held in donor advised  Aunds are the organization inform all grantees, donors, and donor advisors in writing that grant funds can be used only for charitable purposes and not for the benefit of the donor or donor advisor, or for any other purpose conferring unposes believe the neft?  Part III				
4. Aggregate value at end of year  Did the organization inform all donors and conor advisors in writing that the assets held in donor advised funds are the organization's property, subject to the organization's exclusive legal control?  Did the organization inform all grantees, donors, and donor advisors in writing that grant funds can be used only for charitable purposes and not for the benefit of the donor or donor advisor, or for any other purpose contenting impermissable private benefit?  Part III Conservation Deasements.  Complete if the organization answered "Yes" on Form 990, Part IV, line 7.  1. Purpose(9) of conservation beasements between the preservation of a historically important land area Preservation of all for public use (for example, recreation or education) Preservation of a certified historic structure Preservation of a certified historic structure Preservation of conservation examents.  2. Complete in a fautural habitat Preservation of the tax year.  a Total number of conservation essements.  3. Total archaege restricted by conservation essements.  2. Total archaege restricted by conservation essements.  2. Number of conservation essements included in (a) Qualified and the preservation of a conservation essements included in (a) Qualified and the preservation of states where property subject to conservation essements bundled in (a) Qualified after 772509, and not on a historic structure listed in the National Register  3. Number of conservation essements modified, transferred, released, extinguished, or terminated by the organization during the tax year P  4. Number of states where property subject to conservation essements is holded?  5. Does the organization have a written policy regarding the periodic monitoring, inspection, handling of violations, and enforcing conservation essements during the year P  5. Solventure insteal in the National Register  5. Amount of expenses incurred in monitoring, inspecting, handling of violations, and enforcing conservation essements during the year P  6	3 Aggreg	gate value of grants from (during year)		
5 Did the organization inform all donors and donor advisors in writing that the assets held in donor advised funds are the organization inform all grantees, donors, and donor advisors in writing that grant funds can be used only for charitable purposes and not for the benefit of the donor or donor advisors in writing that grant funds can be used only for charitable purposes and not for the benefit of the donor or donor advisor, or for any other purpose conferring impermissible private benefit?  Part III Conservation Easements.  Complete if the organization answered "Yes" on Form 990, Part IV, line 7.  Proposety of conservation easements held by the organization (check all that apply).  Preservation of a fact problet use for example, recreation or education) Preservation of a historically important land area Protection of natural habitat  Preservation of open space  Complete inse 2a through 2d if the organization held a qualified conservation contribution in the form of a conservation easement on the last day of the tax year.  Preservation of open space  Complete inse 2a through 2d if the organization held a qualified conservation contribution in the form of a conservation easement on the last day of the tax year.  Total number of conservation easements in an certified historic structure included in (a)  Total number of conservation easements in an certified historic structure included in (a)  Number of conservation easements in an certified historic structure included in (a)  Number of conservation easements may be expensed historic structure included in the fundament of the fact year P  Number of states where property subject to conservation easements in located P  Number of states where property subject to conservation easements in located P  Number of states where property subject to conservation easements in social P  Notification in the fact of the conservation easements in this revenue and expenses statements during the year P  Amount of expenses incurred in monitoring, inspecting, handling of violations	4 Aggreg	gate value at end of year		
to be departization inform all grantess, donors, and donor advisors in writing that grant funds can be used only for charitable purposes and not for the benefit of the donor or donor advisor, or for any other purpose conferring impermissible private benefit?    Part II			the assets held in donor advised	
to be departization inform all grantess, donors, and donor advisors in writing that grant funds can be used only for charitable purposes and not for the benefit of the donor or donor advisor, or for any other purpose conferring impermissible private benefit?    Part II	funds a	are the organization's property, subject to the organization's excl	usive legal control?	Yes No
Conservation Easements   Conservation easements   Complete if the organization answered "Yes" on Form 990, Part IV, line 7.    Purpose(s) of conservation easements held by the organization (check all that apply).   Preservation of land for public use (for example, recreation or education)   Preservation of a historically important land area   Preservation of Jan for public use (for example, recreation or education)   Preservation of a certified historic structure   Preservation of open space   Preservation of open space   Complete lines 2 a through 2 d if the organization held a qualified conservation contribution in the form of a conservation easement on the last day of the tax year.   Held at the End of the Tax Year   Easement on the last day of the tax year.   Easement on the last day of the tax year.   Easement on the last day of the tax year.   Easement of conservation easements   2b   Easement of conservation easements   2b   Easement	6 Did the	e organization inform all grantees, donors, and donor advisors in	writing that grant funds can be used	
Part II    Conservation Easements.	only fo	r charitable purposes and not for the benefit of the donor or dono	r advisor, or for any other purpose	
Complete if the organization answered "Yes" on Form 990, Part IV, line 7.    Purpose(s) of conservation easements held by the organization (check all that apply).   Preservation of land for public use (for example, recreation or education)   Preservation of a historically important land area   Preservation of land for public use (for example, recreation or education)   Preservation of a certified historic structure   Preservation of pan space		ring impermissible private benefit?		Yes No
Preservation of land for public use (for example, recreation or education)  Preservation of a historically important land area Protection of natural habitat  Preservation of open space  Complete lines 2 at through 2d if the organization held a qualified conservation contribution in the form of a conservation easement on the last day of the tax year.  a Total number of conservation easements  Total number of conservation easements  Total number of conservation easements  Number of conservation easements in cluded in (c) acquired after 7725/06, and not on a historic structure listed in the National Register  Number of conservation easements included in (c) acquired after 7725/06, and not on a historic structure listed in the National Register  Number of conservation easements modified, transferred, released, extinguished, or terminated by the organization during the tax year ▶  Number of states where property subject to conservation easement is located ▶  Does the organization have a written policy regarding the periodic monitoring, inspection, handling of violations, and enforcement of the conservation easements it holds?  Anount of expenses incurred in monitoring, inspecting, handling of violations, and enforcing conservation easements during the year  ▶ \$  Does each conservation easement reported on line 2(d) above satisfy the requirements of section 170(h)(4)(B)(li) and section 170(h)(4)(B)(li)?  In Part XIII describe how the organization reports conservation easements in its revenue and expense statement and balance sheet, and include, if applicable, the text of the footnote to the organization's financial statements that describes the organization's accounting for conservation easements.  Complete if the organization elected, as permitted under FASB ASC 958, not to report in its revenue statement and balance sheet works of art, historical treasures, or other similar assets held for public exhibition, education, or research in furtherance of public service, provide the following amounts relating to these it	Part II		Form 990, Part IV, line 7.	
Proservation of natural habitat	1 Purpos	se(s) of conservation easements held by the organization (check	all that apply).	
Preservation of open space  Complete lines 2a through 2d if the organization held a qualified conservation contribution in the form of a conservation easement on the last day of the tax year.    Held at the End of the Tax Year   2a	Pre	eservation of land for public use (for example, recreation or educ	ation) Preservation of a historically	y important land area
Complete lines 2a through 2d if the organization held a qualified conservation contribution in the form of a conservation easement on the last day of the tax year.  a Total number of conservation easements  b Total acreage restricted by conservation easements  c Number of conservation easements on a certified historic structure included in (a)  c Number of conservation easements included in (c) acquired after 7/25/06, and not on a historic structure listed in the National Register  Number of conservation easements modified, transferred, released, extinguished, or terminated by the organization during the tax year ▶  Number of conservation easements modified, transferred, released, extinguished, or terminated by the organization during the tax year ▶  Number of states where property subject to conservation easement is located ▶  Does the organization have a written policy regarding the periodic monitoring, inspection, handling of violations, and enforcement of the conservation easements it holds?  Does the organization have a written policy regarding the periodic monitoring, inspection, and enforcing conservation easements during the year ▶  Amount of expenses incurred in monitoring, inspecting, handling of violations, and enforcing conservation easements during the year ▶  Amount of expenses incurred in monitoring, inspecting, handling of violations, and enforcing conservation easements during the year ▶  S Does each conservation easement reported on line 2(d) above satisfy the requirements of section 170(h)(4)(B)(f)(f) and section 170(h)(4)(B)(f)(f)(f)(f)(f)(f)(f)(f)(f)(f)(f)(f)(f)	Pro	otection of natural habitat	Preservation of a certified h	istoric structure
a Total number of conservation easements  Distal acreage restricted by conservation easements  Color Number of conservation easements on a certified historic structure included in (a)  Distal acreage restricted by conservation easements on a certified historic structure included in (a)  Number of conservation easements included in (c) acquired after 7725/06, and not on a historic structure listed in the National Register  Number of conservation easements modified, transferred, released, extinguished, or terminated by the organization during the tax year ▶  Number of states where property subject to conservation easement is located ▶  Does the organization have a written policy regarding the periodic monitoring, inspection, handling of violations, and enforcement of the conservation easements tholds?  Staff and volunteer hours devoted to monitoring, inspecting, handling of violations, and enforcing conservation easements during the year ▶  No Staff and volunteer hours devoted to monitoring, inspecting, handling of violations, and enforcing conservation easements during the year ▶  S Does each conservation easement reported on line 2(d) above satisfy the requirements of section 170(h)(4)(B)(li) and section 170(h)(4)(B)(lii)?  In Part XIII, describe how the organization reports conservation easements in its revenue and expense statement and balance sheet, and include, if applicable, the text of the focinote to the organization's financial statements that describes the organization's accounting for conservation easements.  Part III Organizations Maintaining Collections of Art, Historical Treasures, or Other Similar Assets.  Complete if the organization answered "Yes" on Form 990, Part IV, line 8.  1a If the organization elected, as permitted under FASB ASC 958, not report in its revenue statement and balance sheet works of art, historical treasures, or other similar assets held for public exhibition, education, or research in furtherance of public service, provide the following amounts relating to these items:  (i	Pre	eservation of open space		
a Total number of conservation easements b Total acreage restricted by conservation easements c Number of conservation easements on a certified historic structure included in (a) c Number of conservation easements included in (c) acquired after 7/25/06, and not on a historic structure listed in the National Register  Number of conservation easements modified, transferred, released, extinguished, or terminated by the organization during the tax year  Number of states where property subject to conservation easement is located  Sobress the organization have a written policy regarding the periodic monitoring, inspection, handling of violations, and enforcement of the conservation easements it holds?  Sobress the organization have a written policy regarding the periodic monitoring, inspection, handling of violations, and enforcement of the conservation easements it holds?  Amount of expenses incurred in monitoring, inspecting, handling of violations, and enforcing conservation easements during the year  Amount of expenses incurred in monitoring, inspecting, handling of violations, and enforcing conservation easements during the year  Amount of expenses incurred in monitoring, inspecting, handling of violations, and enforcing conservation easements during the year  Notation of expenses incurred in monitoring, inspecting, handling of violations, and enforcing conservation easements during the year  Notation of expenses incurred in monitoring, inspecting, handling of violations, and enforcing conservation easements during the year  Notation of expenses incurred in monitoring, inspecting, handling of violations, and enforcing conservation easements during the year  Notation of expenses incurred in monitoring, inspecting, handling of violations, and enforcing conservation easements during the year  Notation of expenses incurred in monitoring inspecting, handling of violations, and enforcing conservation easements during the year  Notation of expenses incurred in monitoring inspecting, handling of violations, and enforci		- · ·	vation contribution in the form of a cons	ervation
b Total acreage restricted by conservation easements on a certified historic structure included in (a)  c Number of conservation easements and cultided in (c) acquired after 7/25/06, and not on a historic structure listed in the National Register  3 Number of conservation easements modified, transferred, released, extinguished, or terminated by the organization during the tax year ▶  Number of states where property subject to conservation easement is located ▶  Number of states where property subject to conservation easement is located ▶  Number of states where property subject to conservation easements in holds?  Number of states where property subject to conservation easements in holds?  No Staff and volunteer hours devoted to monitoring, inspecting, handling of violations, and enforcing conservation easements during the year ▶  Amount of expenses incurred in monitoring, inspecting, handling of violations, and enforcing conservation easements during the year ▶  No Does each conservation easement reported on line 2(d) above satisfy the requirements of section 170(h)(4)(B)(li) and section 170(h)(4)(B)(li)?  and section 170(h)(4)(B)(li)?  In Part XIII, describe how the organization reports conservation easements in its revenue and expense statement and balance sheet, and include, if applicable, the text of the footnote to the organization's financial statements that describes the organization's accounting for conservation easements.  Complete if the organization smallinaring Collections of Art, Historical Treasures, or Other Similar Assets.  Complete if the organization answered "Yes" on Form 990, Part IV, line 8.  1a If the organization elected, as permitted under FASB ASC 958, to report in its revenue statement and balance sheet works of art, historical treasures, or other similar assets held for public exhibition, education, or research in furtherance of public service, provide in Part XIII the text of the footnote to its financial statements that describes these items.  b If the organization elected, as per	easem	ent on the last day of the tax year.		Held at the End of the Tax Year
c Number of conservation easements on a certified historic structure included in (a)  d Number of conservation easements included in (c) acquired after 7/25/06, and not on a historic structure listed in the National Register  Number of conservation easements modified, transferred, released, extinguished, or terminated by the organization during the tax year ▶  Number of states where property subject to conservation easement is located ▶  Does the organization have a written policy regarding the periodic monitoring, inspection, handling of violations, and enforcement of the conservation easements it holds?  Staff and volunteer hours devoted to monitoring, inspecting, handling of violations, and enforcing conservation easements during the year ▶ \$  Amount of expenses incurred in monitoring, inspecting, handling of violations, and enforcing conservation easements during the year ▶ \$  Does each conservation easement reported on line 2(d) above satisfy the requirements of section 170(h)(4)(B)(li) and section 170(h)(4)(B)(li)?  Part XIII, describe how the organization reports conservation easements in its revenue and expense statement and balance sheet, and include, if applicable, the text of the footnote to the organization's financial statements that describes the organization's accounting for conservation easements.  Part III Organizations Maintaining Collections of Art, Historical Treasures, or Other Similar Assets.  Complete if the organization answered "Yes" on Form 990, Part IV, line 8.  If the organization lected, as permitted under FASB ASC 958, not to report in its revenue statement and balance sheet works of art, historical treasures, or other similar assets held for public exhibition, education, or research in furtherance of public service, provide in Part XIII the text of the footnote to its financial statements that describes these items.  If the organization elected, as permitted under FASB ASC 958, to report in its revenue statement and balance sheet works of art, historical treasures, or other simil				
d Number of conservation easements included in (c) acquired after 7/25/06, and not on a historic structure listed in the National Register  Number of conservation easements modified, transferred, released, extinguished, or terminated by the organization during the tax year ▶  Number of states where property subject to conservation easement is located ▶  Does the organization have a written policy regarding the periodic monitoring, inspection, handling of violations, and enforcement of the conservation easements it hoids?  No Staff and volunteer hours devoted to monitoring, inspecting, handling of violations, and enforcing conservation easements during the year ▶  No Staff and volunteer hours devoted to monitoring, inspecting, handling of violations, and enforcing conservation easements during the year ▶ \$  Does each conservation easement reported on line 2(d) above satisfy the requirements of section 170(h)(4)(B)(li) and section 170(h)(4)(B)(li)?  In Part XIII, describe how the organization reports conservation easements in its revenue and expense statement and balance sheet, and include, if applicable, the text of the footnote to the organization's financial statements that describes the organization's accounting for conservation easements.  Part III  Organizations Maintaining Collections of Art, Historical Treasures, or Other Similar Assets.  Complete if the organization answered "Yes" on Form 990, Part IV, line 8.  If the organization elected, as permitted under FASB ASC 958, not to report in its revenue statement and balance sheet works of art, historical treasures, or other similar assets held for public exhibition, education, or research in furtherance of public service, provide in Part XIII the text of the footnote to its financial statements that describes these items.  If the organization elected, as permitted under FASB ASC 958, to report in its revenue statement and balance sheet works of art, historical treasures, or other similar assets held for public exhibition, education, or research in further	<b>b</b> Total a	creage restricted by conservation easements		2b
Number of conservation easements modified, transferred, released, extinguished, or terminated by the organization during the tax year ▶  Number of states where property subject to conservation easement is located ▶  Does the organization have a written policy regarding the periodic monitoring, inspection, handling of violations, and enforcement of the conservation easements it holds?  Amount of expenses incurred in monitoring, inspecting, handling of violations, and enforcing conservation easements during the year ▶ \$  Does each conservation easement reported on line 2(d) above satisfy the requirements of section 170(h)(4)(B)(ii) and section 170(h)(4)(B)(ii)?  In Part XIII, describe how the organization reports conservation easements in its revenue and expense statement and balance sheet, and include, if applicable, the text of the footnote to the organization's financial statements that describes the organization's accounting for conservation easements.  Part III  Organizations Maintaining Collections of Art, Historical Treasures, or Other Similar Assets.  Complete if the organization answered "Yes" on Form 990, Part IV, line 8  If the organization elected, as permitted under FASB ASC 958, not to report in its revenue statement and balance sheet works of art, historical treasures, or other similar assets held for public exhibition, education, or research in furtherance of public service, provide in Part XIII the text of the footnote to its financial statements that describes these items.  If the organization elected, as permitted under FASB ASC 958, to report in its revenue statement and balance sheet works of art, historical treasures, or other similar assets held for public exhibition, education, or research in furtherance of public service, provide in Part XIII the text of the footnote to its financial statements that describes these items.  If the organization elected, as permitted under FASB ASC 958, to report in its revenue statement and balance sheet works of art, historical treasures, or other similar	<b>c</b> Numbe	er of conservation easements on a certified historic structure incl	uded in (a)	2c
Number of conservation easements modified, transferred, released, extinguished, or terminated by the organization during the tax year ►  Number of states where property subject to conservation easement is located ►  So Does the organization have a written policy regarding the periodic monitoring, inspection, handling of violations, and enforcement of the conservation easements it holds?  No Staff and volunteer hours devoted to monitoring, inspecting, handling of violations, and enforcing conservation easements during the year ►  No Amount of expenses incurred in monitoring, inspecting, handling of violations, and enforcing conservation easements during the year ►  No Does each conservation easement reported on line 2(d) above satisfy the requirements of section 170(h)(4)(B)(i) and section 170(h)(4)(B)(ii)?  No In Part XIII, describe how the organization reports conservation easements in its revenue and expense statement and balance sheet, and include, if applicable, the text of the footnote to the organization's innancial statements that describes the organization's accounting for conservation easements.  Part IIII Organizations Maintaining Collections of Art, Historical Treasures, or Other Similar Assets.  Complete if the organization answered "Yes" on Form 990, Part IV, line 8.  1a If the organization elected, as permitted under FASB ASC 958, not to report in its revenue statement and balance sheet works of art, historical treasures, or other similar assets held for public exhibition, education, or research in furtherance of public service, provide in Part XIII the text of the following amounts relating to these items:  If the organization elected, as permitted under FASB ASC 958, to report in its revenue statement and balance sheet works of art, historical treasures, or other similar assets held for public exhibition, education, or research in furtherance of public service, provide in Part XIII, the text of the following amounts relating to these items:  (i) Revenue included on Form 990, Part X  Figure 1  I			06, and not on a	
tax year   4 Number of states where property subject to conservation easement is located   5 Does the organization have a written policy regarding the periodic monitoring, inspection, handling of violations, and enforcement of the conservation easements it holds?   6 Staff and volunteer hours devoted to monitoring, inspecting, handling of violations, and enforcing conservation easements during the year   7 Amount of expenses incurred in monitoring, inspecting, handling of violations, and enforcing conservation easements during the year   8 Does each conservation easement reported on line 2(d) above satisfy the requirements of section 170(h)(4)(B)(i)   and section 170(h)(4)(B)(ii)?   9 In Part XIII, describe how the organization reports conservation easements in its revenue and expense statement and balance sheet, and include, if applicable, the text of the footnote to the organization's inancial statements that describes the organization's accounting for conservation easements.  Part III Organizations Maintaining Collections of Art, Historical Treasures, or Other Similar Assets.  Complete if the organization answered "Yes" on Form 990, Part IV, line 8.  1a If the organization elected, as permitted under FASB ASC 958, not to report in its revenue statement and balance sheet works of art, historical treasures, or other similar assets held for public exhibition, education, or research in furtherance of public service, provide in Part XIII the text of the footnote to its financial statements that describes these items.  b If the organization elected, as permitted under FASB ASC 958, to report in its revenue statement and balance sheet works of art, historical treasures, or other similar assets held for public exhibition, education, or research in furtherance of public service, provide in Part XIII the text of the footnote to its financial statements that describes these items.  b If the organization elected, as permitted under FASB ASC 958, to report in its revenue statement and balance sheet works of art, historic				
Number of states where property subject to conservation easement is located ▶  Does the organization have a written policy regarding the periodic monitoring, inspection, handling of violations, and enforcement of the conservation easements it holds?  No Staff and volunteer hours devoted to monitoring, inspecting, handling of violations, and enforcing conservation easements during the year ▶  Amount of expenses incurred in monitoring, inspecting, handling of violations, and enforcing conservation easements during the year ▶  No Staff and volunteer hours devoted to monitoring, inspecting, handling of violations, and enforcing conservation easements during the year ▶  No Staff and volunteer hours devoted to monitoring, inspecting, handling of violations, and enforcing conservation easements during the year ▶  No In Part XIII, describe how the organization reports conservation easements of section 170(h)(4)(B)(ii)  and section 170(h)(4)(B)(iii)?  In Part XIII, describe how the organization reports conservation easements in its revenue and expense statement and balance sheet, and include, if applicable, the text of the footnote to the organization's financial statements that describes the organization's accounting for conservation easements.  Part III  Organizations Maintaining Collections of Art, Historical Treasures, or Other Similar Assets.  Complete if the organization answered "Yes" on Form 990, Part IV, line 8.  If the organization elected, as permitted under FASB ASC 958, not to report in its revenue statement and balance sheet works of art, historical treasures, or other similar assets held for public exhibition, education, or research in furtherance of public service, provide the following amounts relating to these items:  (i) Revenue included on Form 990, Part XIII, line 1  (ii) Assets included in Form 990, Part XIII, line 1  (iii) Assets included in Form 990, Part XIII, line 1  (iv) Assets included in Form 990, Part XIII, line 1  (iv) Assets included in Form 990, Part XIII, line 1  (iv) Assets included o	3 Numbe	er of conservation easements modified, transferred, released, ex	inguished, or terminated by the organiza	ation during the
5 Does the organization have a written policy regarding the periodic monitoring, inspection, handling of violations, and enforcement of the conservation easements it holds?  5 Staff and volunteer hours devoted to monitoring, inspecting, handling of violations, and enforcing conservation easements during the year   5 Amount of expenses incurred in monitoring, inspecting, handling of violations, and enforcing conservation easements during the year   5 Sues ach conservation easement reported on line 2(d) above satisfy the requirements of section 170(h)(4)(B)(fi)   7 and section 170(h)(4)(B)(fi)(F)   9 In Part XIII, describe how the organization reports conservation easements in its revenue and expense statement and balance sheet, and include, if applicable, the text of the footnote to the organization's inancial statements that describes the organization's accounting for conservation easements.  Part III Organizations Maintaining Collections of Art, Historical Treasures, or Other Similar Assets.  Complete if the organization answered "Yes" on Form 990, Part IV, line 8.  1a If the organization elected, as permitted under FASB ASC 958, not to report in its revenue statement and balance sheet works of art, historical treasures, or other similar assets held for public exhibition, education, or research in furtherance of public service, provide in Part XIII the text of the footnote to its financial statements that describes these items.  b If the organization elected, as permitted under FASB ASC 958, to report in its revenue statement and balance sheet works of art, historical treasures, or other similar assets held for public exhibition, education, or research in furtherance of public service, provide the following amounts relating to these items:  (i) Revenue included in Form 990, Part VIII, line 1  (ii) Assets included in Form 990, Part XIII the organization received or held works of art, historical treasures, or other similar assets for financial gain, provide the following amounts required to be reported under FAS	-			
violations, and enforcement of the conservation easements it holds?  Staff and volunteer hours devoted to monitoring, inspecting, handling of violations, and enforcing conservation easements during the year  Amount of expenses incurred in monitoring, inspecting, handling of violations, and enforcing conservation easements during the year  \$\sum_{\subset \subset \				
Staff and volunteer hours devoted to monitoring, inspecting, handling of violations, and enforcing conservation easements during the year  Amount of expenses incurred in monitoring, inspecting, handling of violations, and enforcing conservation easements during the year  \$ \$ Does each conservation easement reported on line 2(d) above satisfy the requirements of section 170(h)(4)(B)(ii) and section 170(h)(4)(B)(iii)?				П., П.,
Amount of expenses incurred in monitoring, inspecting, handling of violations, and enforcing conservation easements during the year  ▶ \$  8 Does each conservation easement reported on line 2(d) above satisfy the requirements of section 170(h)(4)(B)(ii) and section 170(h)(4)(B)(ii)?				
Does each conservation easement reported on line 2(d) above satisfy the requirements of section 170(h)(4)(B)(ii) and section 170(h)(4)(B)(iii)?  In Part XIII, describe how the organization reports conservation easements in its revenue and expense statement and balance sheet, and include, if applicable, the text of the footnote to the organization's financial statements that describes the organization's accounting for conservation easements.  Part III Organizations Maintaining Collections of Art, Historical Treasures, or Other Similar Assets. Complete if the organization answered "Yes" on Form 990, Part IV, line 8.  If the organization elected, as permitted under FASB ASC 958, not to report in its revenue statement and balance sheet works of art, historical treasures, or other similar assets held for public exhibition, education, or research in furtherance of public service, provide in Part XIII the text of the footnote to its financial statements that describes these items.  If the organization elected, as permitted under FASB ASC 958, to report in its revenue statement and balance sheet works of art, historical treasures, or other similar assets held for public exhibition, education, or research in furtherance of public service, provide the following amounts relating to these items:  (i) Revenue included on Form 990, Part X	6 Staff a	nd volunteer hours devoted to monitoring, inspecting, handling o	r violations, and enforcing conservation	easements during the year
Does each conservation easement reported on line 2(d) above satisfy the requirements of section 170(h)(4)(B)(ii) and section 170(h)(4)(B)(iii)?  In Part XIII, describe how the organization reports conservation easements in its revenue and expense statement and balance sheet, and include, if applicable, the text of the footnote to the organization's financial statements that describes the organization's accounting for conservation easements.  Part III Organizations Maintaining Collections of Art, Historical Treasures, or Other Similar Assets. Complete if the organization answered "Yes" on Form 990, Part IV, line 8.  If the organization elected, as permitted under FASB ASC 958, not to report in its revenue statement and balance sheet works of art, historical treasures, or other similar assets held for public exhibition, education, or research in furtherance of public service, provide in Part XIII the text of the footnote to its financial statements that describes these items.  If the organization elected, as permitted under FASB ASC 958, to report in its revenue statement and balance sheet works of art, historical treasures, or other similar assets held for public exhibition, education, or research in furtherance of public service, provide the following amounts relating to these items:  (i) Revenue included on Form 990, Part X	7			
Does each conservation easement reported on line 2(d) above satisfy the requirements of section 170(h)(4)(B)(ii)  and section 170(h)(4)(B)(iii)?  In Part XIII, describe how the organization reports conservation easements in its revenue and expense statement and balance sheet, and include, if applicable, the text of the footnote to the organization's financial statements that describes the organization's accounting for conservation easements.  Part III Organizations Maintaining Collections of Art, Historical Treasures, or Other Similar Assets.  Complete if the organization answered "Yes" on Form 990, Part IV, line 8.  1a If the organization elected, as permitted under FASB ASC 958, not to report in its revenue statement and balance sheet works of art, historical treasures, or other similar assets held for public exhibition, education, or research in furtherance of public service, provide in Part XIII the text of the footnote to its financial statements that describes these items.  b If the organization elected, as permitted under FASB ASC 958, to report in its revenue statement and balance sheet works of art, historical treasures, or other similar assets held for public exhibition, education, or research in furtherance of public service, provide the following amounts relating to these items:  (i) Revenue included on Form 990, Part XIII, line 1  In the organization received or held works of art, historical treasures, or other similar assets for financial gain, provide the following amounts required to be reported under FASB ASC 958 relating to these items:  a Revenue included on Form 990, Part VIII, line 1  S Assets included in Form 990, Part VIII, line 1  A Revenue included on Form 990, Part VIII, line 1  A Revenue included on Form 990, Part VIII, line 1  A Revenue included in Form 990, Part VIII, line 1  A Revenue included in Form 990, Part VIII, line 1	<b>~</b> ^		ations, and enforcing conservation ease	ments during the year
and section 170(h)(4)(B)(ii)?  In Part XIII, describe how the organization reports conservation easements in its revenue and expense statement and balance sheet, and include, if applicable, the text of the footnote to the organization's financial statements that describes the organization's accounting for conservation easements.  Part III Organizations Maintaining Collections of Art, Historical Treasures, or Other Similar Assets.  Complete if the organization answered "Yes" on Form 990, Part IV, line 8.  If the organization elected, as permitted under FASB ASC 958, not to report in its revenue statement and balance sheet works of art, historical treasures, or other similar assets held for public exhibition, education, or research in furtherance of public service, provide in Part XIII the text of the footnote to its financial statements that describes these items.  If the organization elected, as permitted under FASB ASC 958, to report in its revenue statement and balance sheet works of art, historical treasures, or other similar assets held for public exhibition, education, or research in furtherance of public service, provide the following amounts relating to these items:  (i) Revenue included on Form 990, Part VIII, line 1  (ii) Assets included in Form 990, Part X  If the organization received or held works of art, historical treasures, or other similar assets for financial gain, provide the following amounts required to be reported under FASB ASC 958 relating to these items:  a Revenue included on Form 990, Part X  Assets included in Form 990, Part X				
9 In Part XIII, describe how the organization reports conservation easements in its revenue and expense statement and balance sheet, and include, if applicable, the text of the footnote to the organization's financial statements that describes the organization's accounting for conservation easements.  Part III Organizations Maintaining Collections of Art, Historical Treasures, or Other Similar Assets.  Complete if the organization answered "Yes" on Form 990, Part IV, line 8.  1a If the organization elected, as permitted under FASB ASC 958, not to report in its revenue statement and balance sheet works of art, historical treasures, or other similar assets held for public exhibition, education, or research in furtherance of public service, provide in Part XIII the text of the footnote to its financial statements that describes these items.  b If the organization elected, as permitted under FASB ASC 958, to report in its revenue statement and balance sheet works of art, historical treasures, or other similar assets held for public exhibition, education, or research in furtherance of public service, provide the following amounts relating to these items:  (i) Revenue included on Form 990, Part X				
balance sheet, and include, if applicable, the text of the footnote to the organization's financial statements that describes the organization's accounting for conservation easements.  Part III Organizations Maintaining Collections of Art, Historical Treasures, or Other Similar Assets.  Complete if the organization answered "Yes" on Form 990, Part IV, line 8.  1a If the organization elected, as permitted under FASB ASC 958, not to report in its revenue statement and balance sheet works of art, historical treasures, or other similar assets held for public exhibition, education, or research in furtherance of public service, provide in Part XIII the text of the footnote to its financial statements that describes these items.  b If the organization elected, as permitted under FASB ASC 958, to report in its revenue statement and balance sheet works of art, historical treasures, or other similar assets held for public exhibition, education, or research in furtherance of public service, provide the following amounts relating to these items:  (i) Revenue included on Form 990, Part VIII, line 1  \$ (ii) Assets included in Form 990, Part X  2 If the organization received or held works of art, historical treasures, or other similar assets for financial gain, provide the following amounts required to be reported under FASB ASC 958 relating to these items:  a Revenue included on Form 990, Part VIII, line 1  \$ \$ Assets included in Form 990, Part X  \$ \$ Assets included in Form 990, Part X				Control Control Control
organization's accounting for conservation easements.  Part III Organizations Maintaining Collections of Art, Historical Treasures, or Other Similar Assets.  Complete if the organization answered "Yes" on Form 990, Part IV, line 8.  1a If the organization elected, as permitted under FASB ASC 958, not to report in its revenue statement and balance sheet works of art, historical treasures, or other similar assets held for public exhibition, education, or research in furtherance of public service, provide in Part XIII the text of the footnote to its financial statements that describes these items.  b If the organization elected, as permitted under FASB ASC 958, to report in its revenue statement and balance sheet works of art, historical treasures, or other similar assets held for public exhibition, education, or research in furtherance of public service, provide the following amounts relating to these items:  (i) Revenue included on Form 990, Part X		<del>*</del>	•	
Part III Organizations Maintaining Collections of Art, Historical Treasures, or Other Similar Assets.  Complete if the organization answered "Yes" on Form 990, Part IV, line 8.  1a If the organization elected, as permitted under FASB ASC 958, not to report in its revenue statement and balance sheet works of art, historical treasures, or other similar assets held for public exhibition, education, or research in furtherance of public service, provide in Part XIII the text of the footnote to its financial statements that describes these items.  b If the organization elected, as permitted under FASB ASC 958, to report in its revenue statement and balance sheet works of art, historical treasures, or other similar assets held for public exhibition, education, or research in furtherance of public service, provide the following amounts relating to these items:  (i) Revenue included on Form 990, Part X			organization's financial statements that	describes the
Complete if the organization answered "Yes" on Form 990, Part IV, line 8.  1a If the organization elected, as permitted under FASB ASC 958, not to report in its revenue statement and balance sheet works of art, historical treasures, or other similar assets held for public exhibition, education, or research in furtherance of public service, provide in Part XIII the text of the footnote to its financial statements that describes these items.  b If the organization elected, as permitted under FASB ASC 958, to report in its revenue statement and balance sheet works of art, historical treasures, or other similar assets held for public exhibition, education, or research in furtherance of public service, provide the following amounts relating to these items:  (i) Revenue included on Form 990, Part VIII, line 1  (ii) Assets included in Form 990, Part X  2 If the organization received or held works of art, historical treasures, or other similar assets for financial gain, provide the following amounts required to be reported under FASB ASC 958 relating to these items:  a Revenue included on Form 990, Part VIII, line 1  b Assets included in Form 990, Part X  \$ \$	AN 1 1 1 1 1 1		Historical Treasures, or Other	Similar Assets
of art, historical treasures, or other similar assets held for public exhibition, education, or research in furtherance of public service, provide in Part XIII the text of the footnote to its financial statements that describes these items.  b If the organization elected, as permitted under FASB ASC 958, to report in its revenue statement and balance sheet works of art, historical treasures, or other similar assets held for public exhibition, education, or research in furtherance of public service, provide the following amounts relating to these items:  (i) Revenue included on Form 990, Part VIII, line 1  (ii) Assets included in Form 990, Part X  2 If the organization received or held works of art, historical treasures, or other similar assets for financial gain, provide the following amounts required to be reported under FASB ASC 958 relating to these items:  a Revenue included on Form 990, Part VIII, line 1  b Assets included in Form 990, Part X  S	, are m			
service, provide in Part XIII the text of the footnote to its financial statements that describes these items.  b If the organization elected, as permitted under FASB ASC 958, to report in its revenue statement and balance sheet works of art, historical treasures, or other similar assets held for public exhibition, education, or research in furtherance of public service, provide the following amounts relating to these items:  (i) Revenue included on Form 990, Part VIII, line 1  (ii) Assets included in Form 990, Part X  2 If the organization received or held works of art, historical treasures, or other similar assets for financial gain, provide the following amounts required to be reported under FASB ASC 958 relating to these items:  a Revenue included on Form 990, Part VIII, line 1  b Assets included in Form 990, Part X  \$ \$				
b If the organization elected, as permitted under FASB ASC 958, to report in its revenue statement and balance sheet works of art, historical treasures, or other similar assets held for public exhibition, education, or research in furtherance of public service, provide the following amounts relating to these items:  (i) Revenue included on Form 990, Part VIII, line 1  (ii) Assets included in Form 990, Part X  2 If the organization received or held works of art, historical treasures, or other similar assets for financial gain, provide the following amounts required to be reported under FASB ASC 958 relating to these items:  a Revenue included on Form 990, Part VIII, line 1  b Assets included in Form 990, Part X  • \$				e of public
art, historical treasures, or other similar assets held for public exhibition, education, or research in furtherance of public service, provide the following amounts relating to these items:  (i) Revenue included on Form 990, Part VIII, line 1  (ii) Assets included in Form 990, Part X  If the organization received or held works of art, historical treasures, or other similar assets for financial gain, provide the following amounts required to be reported under FASB ASC 958 relating to these items:  Revenue included on Form 990, Part VIII, line 1  Assets included in Form 990, Part X  S	service	e, provide in Part XIII the text of the footnote to its financial stater	nents that describes these items.	
provide the following amounts relating to these items:  (i) Revenue included on Form 990, Part VIII, line 1  (ii) Assets included in Form 990, Part X  2 If the organization received or held works of art, historical treasures, or other similar assets for financial gain, provide the following amounts required to be reported under FASB ASC 958 relating to these items:  a Revenue included on Form 990, Part VIII, line 1  b Assets included in Form 990, Part X  \$ \$		-		
(i) Revenue included on Form 990, Part VIII, line 1  (ii) Assets included in Form 990, Part X  2 If the organization received or held works of art, historical treasures, or other similar assets for financial gain, provide the following amounts required to be reported under FASB ASC 958 relating to these items:  a Revenue included on Form 990, Part VIII, line 1  b Assets included in Form 990, Part X  \$ \$			, education, or research in furtherance o	of public service,
<ul> <li>(ii) Assets included in Form 990, Part X</li> <li>If the organization received or held works of art, historical treasures, or other similar assets for financial gain, provide the following amounts required to be reported under FASB ASC 958 relating to these items:</li> <li>Revenue included on Form 990, Part VIII, line 1</li> <li>Assets included in Form 990, Part X</li> <li>\$</li> </ul>	-	· · · · · · · · · · · · · · · · · · ·		
<ul> <li>If the organization received or held works of art, historical treasures, or other similar assets for financial gain, provide the following amounts required to be reported under FASB ASC 958 relating to these items:</li> <li>Revenue included on Form 990, Part VIII, line 1</li> <li>Assets included in Form 990, Part X</li> </ul>				\$
following amounts required to be reported under FASB ASC 958 relating to these items:  a Revenue included on Form 990, Part VIII, line 1  b Assets included in Form 990, Part X  \$ \include{\text{S}}\$		***************************************		
a Revenue included on Form 990, Part VIII, line 1  b Assets included in Form 990, Part X  \$ \$				rovide the
b Assets included in Form 990, Part X▶ \$		= ;	-	
b Assets included in Form 990, Part X	a Reveni	ue included on Form 990, Part VIII, line 1		\$
OF HODDRIGHT MARILITIAN Act Notice and the Institutions for Early 608	b Assets	included in Form 990, Part X	######################################	Schedule D (Form 990) 2021

828,094

12,226

120,019

307,814

1,381

61,015

457,360

520,280

10,845

59,004

**b** Buildings

c Leasehold improvements

d Equipment

Total. Add lines 1a through 1e. (Column (d) must equal Form 990, Part X, column (B), line 10c.)

DAA

Schedule D (Form 990) 2021

Part VII	Investments – Other Securities. Complete if the organization answered "Yes	on Form 990 Part IV li	no 11h Soo Form 000 Part Y line 12
	(a) Description of security or category	(b) Book value	(c) Method of valuation:
	(including name of security)	(5) 2001. Talido	Cost or end-of-year market value
(1) Financial (	derivatives		<del>                                     </del>
	eld equity interests		
(3) Other	id equity interests	. 2022	
(A)	estur estur er et er	377.70	
(B)	na 1874, FM 1401, PS 1408, PF 2001/SWESTER, PS 1400, FM 2004/S		
(C)	SA LODO, BAS LODOL CAS LOWOL AND LOW LANDS, DAY LANDS SAN LODOL DAY LANDS, DA	1704.50	
(D)	Malverian restriction of the transfer and the same of		
(E)	or other ser is an expense of the expension of the expense of the expense of the expense of	. 3582	
(F)		.045040	
(G)	ser della legi dicata poi più i alboi dicata della della della dicata con dicata con dicata con dicata con dicata	.000	
(H)	STANCE DELL'AND BE SELLEN AND AND AND AND AND ASSESSED.		
	n (b) must equal Form 990, Part X, col. (B) line 12.)		
Part VIII	Investments – Program Related.		
Tare Vin	Complete if the organization answered "Yes	s" on Form 990 Part IV li	ne 11c See Form 990 Part X line 13
	(a) Description of investment	(b) Book value	(c) Method of valuation:
	(a) Booshphon of introducion	(5) 2001. (4.00	Cost or end-of-year market value
(1)			
(2)			
(3)			
(4)			
(5)			
(6)			
(7)			
(8)			
(9)			<del></del>
	ı (b) must equal Form 990, Part X, col. (B) line 13.)	<b>•</b>	
Part IX	Other Assets.		
, ruit in	Complete if the organization answered "Yes	s" on Form 990 Part IV li	ne 11d. See Form 990. Part X. line 15
	(a) Description		(b) Book value
(1)	()		(17,223)
(2)			
(3)			
(4)			
(5)			
(6)			
(7)			
(8)			
	1 (b) must equal Form 990, Part X, col. (B) line 15.)		
Part X	Other Liabilities.		
I all A	Complete if the organization answered "Yes	s" on Form 990 Part IV li	ne 11e or 11f See Form 990 Part Y
	line 25.	S OII OIII 990, Fait IV, II	ne Tie Or Th. See Form 990, Fait A,
1	(a) Description of liability		(b) Book value
1. (1) Federal	income taxes		(b) DOOK Value
	JED PAYROLL ITEMS		8,493
	JED EARNED TIME		4,630
			3,700
	CIII DEFOSIIS		3,700
(5)			
(6)			
(7)			
(8)			
(9)			
	n (b) must equal Form 990, Part X, col. (B) line 25.)	CONTRACTOR AND	▶ 16,823
	uncertain tax positions. In Part XIII, provide the text of t		
organization's	liability for uncertain tax positions under FASB ASC 740	<ol> <li>Check here if the text of the formal</li> </ol>	potnote has been provided in Part XIII

Schedule D (Form 990) 2021 MY FRIEND S PLACE		-0407497	Page <b>4</b>
Part XI Reconciliation of Revenue per Audited Fi		nue per Return.	
Complete if the organization answered "Yes			
1 Total revenue, gains, and other support per audited financial stat		1	533,535
2 Amounts included on line 1 but not on Form 990, Part VIII, line 1			
a Net unrealized gains (losses) on investments	2a	-156	
b Donated services and use of facilities	2b		
c Recoveries of prior year grants	2c		
d Other (Describe in Part XIII.)	2d		150
e Add lines 2a through 2d	ornerers Jene, meter I. Ma Jan I. Tra Jan formerer	2e	-156
3 Subtract line 2e from line 1	***************************************	3	533,691
4 Amounts included on Form 990, Part VIII, line 12, but not on line			
a Investment expenses not included on Form 990, Part VIII, line 7b			
b Other (Describe in Part XIII.)	4b		
	I. Was 1972	4c 5	E22 601
5 Total revenue. Add lines 3 and 4c. (This must equal Form 990, F Part XII Reconciliation of Expenses per Audited F			533,691
Part XII Reconciliation of Expenses per Audited F Complete if the organization answered "Yes"		enses per Return.	
	on Form 990, Part IV, line 12a.	11	465,158
<ul><li>Total expenses and losses per audited financial statements</li><li>Amounts included on line 1 but not on Form 990, Part IX, line 25:</li></ul>			400,100
a Donated services and use of facilities	2a   2b		
b Prior year adjustments c Other losses			
	***************************************		
d Other (Describe in Part XIII.) e Add lines 2a through 2d	Mr. Mr. Oringa, Arg. 20	2e	
		3	465,158
4 Amounts included on Form 990, Part IX, line 25, but not on line 1		ESTANTAN MARKET	100/200
a Investment expenses not included on Form 990, Part VIII, line 7b			
b Other (Describe in Part XIII.)	1 1 1 1 1 1 1 1 1 1 1 1 1 1 1 1 1 1 1 1	S	
c. Add lines 4e and 4h		4c	
5 Total expenses. Add lines 3 and 4c. (This must equal Form 990,	Part I. line 18.)	E-60 - 6 - 6 - 6 - 6 - 6 - 6 - 6 - 6 - 6	465,158
Part XIII Supplemental Information.	, , , , , , , , , , , , , , , , , , , ,		
rovide the descriptions required for Part II, lines 3, 5, and 9; Part III, li ; Part XI, lines 2d and 4b; and Part XII, lines 2d and 4b. Also complete			karas birri as sharrasini ka
		.63.466847.49.4469	
	*** **********************************		one o como o
		ceerer, actio, ho, m. r.	eressiene, s. main, a
TO MERCENSES CONTRACTOR SECURIOR SECURIOR SECURIOR SECURIOR SECURIOR SECURIOR SECURIOR SECURIOR SECURIOR SECU			
		DESERT DESTRUCTION OF CHE	estania ens. is estanti e
5242 - 5225 - 533 - 632767-3-669469+ 572 - F04807-572 - F049+ 522 - F049+ 573 + 600+ 673 + 543 662 + 763 + 56		182230 · 18332123223 · 0.0 · 184	**************************************

Schedule D (Form 990) 2021 MY FRIEND S PLACE	<b>√2-0407497</b> Pa	age <b>5</b>
Part XIII Supplemental Information (continued)		_
		00 ann
	i-1500-01-0.	\$6.88
,		
o erem jun en menutum van kolmunika kan kan kan kan kan kan kan kan kan k	·	6.153
C. THE VALUE OF THE THE PROPERTY OF THE PROPER	- PERSENDENTE CON CONTROL SECURE CONTROL SECURE CONTROL CONTRO	0.000
CONTRACTOR DE L'ESTA TRACTOR DE CONTRACTOR PER CONTRACTOR DE L'ESTA CONTRACTOR DE L'ESTA CONTRACTOR DE CONTRACTOR DE L'ESTA CONTRACTOR	· CONTROL CONTROL OFFI ANTICONO AND TOTAL ORDER OF THE CONTROL OF	30 F369
	mera manda anaka mana	
· A SOMEONIS STANCE THE HILLIER PARTITION IN THE HILLIER IN THE CONTRACTOR OF THE CO		
		119.1
	Commercial Control (SIG SELECTION CONTROL CONTROL (SIG SELECTION CONTROL CONTR	ware.
	(Quit) I воз Мотом с Мотом говинална мино письми пои вись всть втогии вы	5252
0.000		
		1.0.4
3. SECULES: POSSESSES CONTROL OF		- 101 - 101
	rio versa cali versa esperiar de la composição de la comp	THE REAL PROPERTY.
A TREATHER THE CONTRACTOR PROPERTY OF THE STATE OF THE ST		. 53 - 53
A TANA COLOR DE COMPANION DE LA COMPANION DE	NAT CALLS - NATURAL SCHOOLS - NACH CO - NAS - CALLED - SO - CALL - CO - CALL - CALLED	1931.5
100 100 100 200 200 200 200 200 200 200	NEL ELECTRON CONTROL C	4029 •00
		NEL D
· Garages para treator de lors de lors personales autores de la		252.55
		1121-15
	# COLUMN COLUMN CONTRACTOR   COLUMN C	669
		FR4
· o or or one of the control of the		
		57500
x a veries enviro attitioning acceptationer, se veries, se veries (i.e. se veries).	NITEST TEN 1950 FULL SEEP DES NEED DE WEERENE NEED NEED DE NEED NEED DE NEED NEED	
* B CC v B record to record many small that the time the terminates of all the contract of	CHOICE NO CONTROL CONTROL CONTROL A CRESCO CONTROL CONTROL AND CONTROL AND CONTROL CON	0.000
		24.44
A SECURICO PURO, CO PURCOS PUROSESTIS ES . DO CONCUENTA ANAMAZIONA ANAMAZIONA		11.00

# **SCHEDULE G** (Form 990)

Department of the Treasury

Internal Revenue Service

Name of the organization

Supplementa. Information Regarding Fundraising or Gaming Activities
Complete if the organization answered "Yes" on Form 990, Part IV, line 17, 18, or 19, or if the
organization entered more than \$15,000 on Form 990-EZ, line 6a.

► Attach to Form 990 or Form 990-EZ.

▶ Go to www.irs.gov/Form990 for instructions and the latest information.

OMB No. 1545-0047

Inspection

Employer identification number

MY FRIEND'S PLAC	E			02-04074	97
Part I Fundraising Activities. Comple Form 990-EZ filers are not requir			red "Yes" on Form	1 990, Part IV, line	17.
1 Indicate whether the organization raised funds thro	ugh any of the following	ng activities.	Check all that apply		
a Mail solicitations	e Solicitatio	n of non-gov	vernment grants		
b Internet and email solicitations	f Solicitatio	n of governr	ment grants		
c Phone solicitations	g Special fu	ındraising ev	vents		
d In-person solicitations	- '	Ü			
2a Did the organization have a written or oral agreeme	nt with any individual	(including o	fficers, directors, truste	es.	
or key employees listed in Form 990, Part VII) or el  b If "Yes," list the 10 highest paid individuals or entitic compensated at least \$5,000 by the organization.	ntity in connection with	n profession	al fundraising services	?anna waasa een na	Yes No
compensated at least \$5,000 by the organization.		(iii) Did fund-		(v) Amount paid to	(vi) Amount paid to
(i) Name and address of individual	(ii) Activity	raiser have custody or	(iv) Gross receipts	(or retained by)	(or retained by)
or entity (fundraiser)	(,	control of contributions?	from activity	fundraiser listed in col. (i)	organization
		Yes No			
1					
2					
3					
4					
5					
6					
7					
8					
9					
10					
Total					
List all states in which the organization is registered registration or licensing.	or licensed to solicit	1111111	s or has been notified i	it is exempt from	
	PROPERTY PROPERTY	ov en 1000-es	6E0040066E06E00000.6	0	8890 ees seessestes seese
				a.m. a.m. a	oreans overes and a
		v. m.,100, m	. 1000 . 116 . 1004 . 1014 . 1017 . 1		

02	-0	40	7	4	g'	7
~~		<b>3</b> 4		-	~	•

Sch	hedule G (Form 990) 2021	MY FRIEN S PLACE		J2-0407497	Page 2
F	than \$15,000 of	vents. Complete if the organic fundraising event contribution preater than \$5,000.			
	gioss receipts (	(a) Event #1	(b) Event #2	(c) Other events	(d) Total events (add col. (a) through
		(event type)	(event type)	(total number)	col. (c))
Revenue	1 Gross receipts				
	Less: Contributions     Gross income (line 1 minus line 2)				
	4 Cash prizes				
	5 Noncash prizes				
sesue	6 Rent/facility costs				
Direct Expenses	7 Food and beverages				
Dire	8 Entertainment				
	9 Other direct expenses				
	11 Net income summary. Su	Add lines 4 through 9 in column (d)		1962020200000000000000000000000000000000	
		plete if the organization answ rm 990-EZ, line 6a.	ered tes on Form 990, Pa	art IV, line 19, or reporte	ed more than
Revenue		(a) Bingo	(b) Pull tabs/instant bingo/progressive bingo	(c) Other gaming	(d) Total gaming (add col. (a) through col. (c))
 	1 Gross revenue	179,693	1,643,563	13,569	1,836,825
ses	2 Cash prizes	144,072	1,398,552		1,542,624
Direct Expens	3 Noncash prizes				
Direc	4 Rent/facility costs				
	5 Other direct expenses	50,306	137,221	1,000	188,527
	6 Volunteer labor	Yes %	Yes %	Yes % No	
	7 Direct expense summary.	Add lines 2 through 5 in column (d)	**************************************		1,731,151
	8 Net gaming income sumn	nary. Subtract line 7 from line 1, colu			105,674
9 a		e organization conducts gaming active conduct gaming activities in each o	vities: NH of these states?		X Yes No
b	If "No," explain:				SECURE S
		s gaming licenses revoked, suspend		ear?	Yes X No

Sche	edule G (Form 990) 2021	MY FRIEN 'S	PLACE	02-0407497			Page 3
11	Does the organization co	nduct gaming activities wit	h nonmembers?		102 03	Ye	s X No
12	Is the organization a gran	tor, beneficiary or trustee	of a trust, or a member of	a partnership or other entity			
						Ye	s 🗶 No
13	-	of gaming activity conducte			1 1		
а	The organization's facility	·		1140 000 US 000 ED 100 ESTORE D 000 HEROEL	13a		<u>%</u>
b	An outside facility		in interest and he has	. 25, 55, 54, 25, 25, 55, 55, 55, 55, 55, 55, 55, 57	13b		<u>%</u>
14	Enter the name and addr records:	ess of the person who pre	pares the organization's g	gaming/special events books and			
	Name ▶ EXECUT	IVE DIRECTOR					
	368 WA	SHINGTON STREET		The distribution to the state of the same of the same same	Little Fed Ch		
	Address DOVER			ин 038	320		
15a	Does the organization ha	ve a contract with a third p	arty from whom the organ	nization receives gaming			_
					TV	Ye	s 🛚 No
b				\$and the			
		ue retained by the third par	ty ▶ \$	7 550 (2002) 550 (			
С	If "Yes," enter name and	address of the third party:					
	Name ►				sarie e sarie ea	1311	
	Address ►						
16	Gaming manager informa						
	0 0						
	Name ► SUSAN MON	IAGHAN			31.31 <b></b> 13		
	Gaming manager compe	nsation ► \$					
	Description of services pr	ovided <b>BOOKKE</b>	EPING/VOLUNT	EER	666. 64		
	Director/officer	Employee	X Independent co	ontractor			
17	Mandatory distributions:						
'' a		ed under state law to make	e charitable distributions f	rom the gaming proceeds to			
-	retain the state gaming lic	0				☐ Ye	s X No
b	• •			o other exempt organizations or	5550 - 553		
		s own exempt activities du					
Pa				s required by Part I, line 2b, columns (iii) olicable. Also provide any additional info			
	See instruct			·			
		TABLE ENGINEER DE LEUR BERTE			reaser sald to		and the o
				11-22 - 612 22 - 73.1- 122-1211122 - 13.10-22 - 11.1123 - 11.11			22211215
2005	- P20-00004-000-00004-000-4-000	1000 0355555 513 15161023 15	52 - 51 S1		::::::::::::::::::::::::::::::::::::::	18.5513 - 51	3888 · 8883
		5013005000000 F83 5000 F83 50		- ell time ell tille kan	-30100-001-03		3000 - 10 FC
(A = )	- (35 - 7 i 15 i 10 - 37 i 15 i 39 - 37 i 15 - 60	.000% (2007-2006-100-2006-100-2	60. 00.000 ten one se	. 88 4666 88 4665 - 88 4065 - 68 4065	0000400000		
1000	9461-556. EG -657171-9656-6157. PE		is. na istravijantossisseginta	Course Surveyorances. Disconsiderand Descript Goods and Sec. 19		00-177-00	ann. The
0 4	. 66. 3-11-23 11-23-1-11. (4)		ir. pš. tritišši atr. sšetin				**********
	. National of the second court.		te, en averene, die, experi		e energy e	1710-711101	6.8.4.2
				negrenoregenon en course serregarimente	sasasti v	and a	e e en en e
				TER VITER SOVE EN COVE EN CONTRA VIDO CONTRA R		11. 12. 11	**************************************
	· 100 010 010 010 010 010 010 010 010 01	***************************************			SIND N	100101-01	
0195		-0000000000 HERSEN (SSE 100001 6301 100	en rorescere conesce estados	CERT HER STREET PROCESS FRANCE	- 1040F - E-02 -00	101 100 Oct	20-10-00H-E
				Scl	nedule G	(Form 9	990) 2021

# SCHEDULE O (Form 990)

Supplemental Information to Form 990 or 990-EZ

Complete to provide information for responses to specific questions on Form 990 or 990-EZ or to provide any additional information.

OMB No. 1545-0047 2021

Open to Public Inspection

Department of the Treasury Internal Revenue Service

Attach to Form 990 or Form 990-EZ. ► Go to www.irs.gov/Form990 for the latest information.

Name of the organization

Employer identification number MY FRIEND'S PLACE 02-0407497 FORM 990, PART VI, LINE 11B - ORGANIZATION'S PROCESS TO REVIEW FORM 990 REVIEWED BY EXECUTIVE DIRECTOR AND BOARD MEMBER SIGNING RETURN. FORM 990, PART VI, LINE 12C - ENFORCEMENT OF CONFLICTS POLICY INCOMING BOARD MEMBERS ARE INFORMED OF THE ORGANIZATION'S CONFLICT OF INTEREST POLICY UPON JOINING THE BOARD. ANY POTENTIAL CONFLICTS ARE DISCUSSED IF A SITUATION ARISES. FORM 990, PART VI, LINE 15A - COMPENSATION PROCESS FOR TOP OFFICIAL EXECUTIVE DIRECTOR'S COMPENSATION IS DISCUSSED AT THE BOARD LEVEL. FORM 990, PART VI, LINE 19 - GOVERNING DOCUMENTS DISCLOSURE EXPLANATION DOCUMENTS ARE AVAILABLE BY MAIL, FAX, OR PICK-UP. FORM 990, PART XI, LINE 9 - OTHER CHANGES IN NET ASSETS EXPLANATION REST FLOORING/ PLAYGROUND 17,500 DECREASE NHCF RESTRICTED -1,371TOTAL

Form 4562

Department of the Treasure Internal Revenue Service

# **Depreciation and Amortization**

(Including Information on Listed Property)

Attach to your tax return.

▶ Go to www.irs.gov/Form4562 for instructions and the latest information.

OMB No. 1545-0172

Name(s) shown on return Identifying number MY FRIEND'S PLACE 02-0407497 Business or activity to which this form relates INDIRECT DEPRECIATION Election To Expense Certain Property Under Section 179 Note: If you have any listed property, complete Part V before you complete Part I Maximum amount (see instructions) 1,050,000 1 2 Total cost of section 179 property placed in service (see instructions) 2 Threshold cost of section 179 property before reduction in limitation (see instructions) 2,620,000 3 Reduction in limitation. Subtract line 3 from line 2. If zero or less, enter -0-4 Dollar limitation for tax year. Subtract line 4 from line 1. If zero or less, enter -0-. If married filing separately, see instructions 5 6 (a) Description of property (b) Cost (business use only) Listed property. Enter the amount from line 29 Total elected cost of section 179 property. Add amounts in column (c), lines 6 and 7 8 Tentative deduction. Enter the smaller of line 5 or line 8 9 10 Carryover of disallowed deduction from line 13 of your 2020 Form 4562 10 11 Business income limitation. Enter the smaller of business income (not less than zero) or line 5. See instructions 11 12 Section 179 expense deduction. Add lines 9 and 10, but don't enter more than line 11 12 13 Carryover of disallowed deduction to 2022. Add lines 9 and 10, less line 12 13 Note: Don't use Part II or Part III below for listed property. Instead, use Part V. Special Depreciation Allowance and Other Depreciation (Don't include listed property. See instructions. 14 Special depreciation allowance for qualified property (other than listed property) placed in service during the tax year. See instructions 14 15 Property subject to section 168(f)(1) election 15 16 Other depreciation (including ACRS) 29,692 16 Part III MACRS Depreciation (Don't include listed property. See instructions.) Section A MACRS deductions for assets placed in service in tax years beginning before 2021 17 17 18 If you are electing to group any assets placed in service during the tax year into one or more general asset accounts, check here Section B-Assets Placed in Service During 2021 Tax Year Using the General Depreciation System (b) Month and year (c) Basis for depreciation (d) Recovery (a) Classification of property (business/investment use (e) Convention (f) Method (a) Depreciation deduction period service only-see instructions) 19a 3-year property b 5-year property 7-year property 10-year property 15-year property 20-year property 25-year property S/L 25 yrs.

#### 12-year þ 12 yrs. 30-year С 30 yrs. MM 40-year MM

Part IV Summary (See instructions.)

Residential rental property

Nonresidential real

property

Class life

21 Listed property. Enter amount from line 28 22 Total. Add amounts from line 12, lines 14 through 17, lines 19 and 20 in column (g), and line 21. Enter

here and on the appropriate lines of your return. Partnerships and S corporations—see instructions For assets shown above and placed in service during the current year, enter the portion of the basis attributable to section 263A costs

27.5 yrs.

27.5 yrs 39 yrs.

40 yrs.

Section C—Assets Placed in Service During 2021 Tax Year Using the Alternative Depreciation System

MM

MM

MM

MM

29,692

20a

S/I

S/I

S/L

S/L

S/L

S/L

S/L

S/L

21

22

4785 MY FRIEND'S PLACE 02-0407497

FYE: 6/30/2022

# Acknowledgement and General Information for Taxpayers Who File Returns Electronically

Thank you for taking part in the IRS e-file Program.

MY FRIEND'S PLACE 368 WASHINGTON STREET

**DOVER, NH 03820** 

- [X] Your Form 8868, Application for Extension of Time to File an Exempt Organization Return for tax year ending June 30, 2022 is being filed electronically with the IRS by the services of HODGDON, WILSON & GRIFFIN, CPAS.
- [X] Your extension was accepted by the IRS on 11/03/22 and the Submission Identification Number assigned to your extension is 02083920223070003168.

Since you are filing your extension electronically, PLEASE DO NOT SEND A PAPER COPY OF YOUR EXTENSION TO THE IRS. IF YOU DO, IT WILL DELAY THE PROCESSING OF THE EXTENSION.

#### **Acknowledgement Process**

The IRS will notify your electronic return originator when they accept your extension, usually within 48 hours. If your extension was not accepted, IRS will notify your electronic return originator of the reasons for rejection.

# **APPLICATION: DOVER CDBG FY25**

APPLICANT INFORMATION				
Organization Strafford Nutrition Meals on V	Wheels			
Name of Program or Project Homedeliver	ed Meal Program			
Name of Executive Director Jaymie Chagn	on			
Mailing Address 25 Bartlett Avenue – Suite	e A, Somersworth,	NH 03878		
Physical Address 25 Bartlett Avenue – Suit	e A, Somersworth	, NH 03878		
Contact Person Jaymie Chagnon	Contact Person Jaymie Chagnon Phone (603) 692-4211			
E-Mail ExecutiveDirector@SNMOW.org Website http://straffordmealsonwheels.org			alsonwheels.org	
Please Identify the Type of Organization Applying for Funds (Note: More than one may apply)				
∑ 501(c)(3) Government	For-profit authorized under 570.201(o) Unit of		Unit of	
Faith-based Organization	th-based Organization			
Other (Explain):				
Tax ID # 26-4545462				
SAM UEI # FNENMHYEZJ65		SAM Expiration Date 09/26/2	024	

# **ACTIVITY or PROJECT INFORMATION**

ACTIVITY OR PROJECT INFORMATION	
Amount of Dover CDBG funds requested for activity/project: \$ 5,000	
Provide a <u>very brief</u> summary of the <u>activity</u> or <u>project</u> for which the funds are requested. Keep responses to one or two sentences (i.e. After School Care for K-4 <sup>th</sup> grade students. Repair of homeless shelter roof.) Funding will be used to help provide meals to homebound elderly & low-income-disabled adult Dover residents. Estimated serving 5,000 meals	

### **PROJECT LOCATION**

**Location(s) where services will be provided or physical improvements will be made.** Meals will be delivered to eligible participants throughout the Dover community.

#### **BENEFICIARIES**

**Beneficiary type:** (e.g. Homeless Individuals, Low-Income Households, etc.) Homebound elderly (most low-income) & homebound low-Income disabled adults

#### **Beneficiaries:**

For <u>FY 2025</u> (7/1/2024 – 6/30/2025) please provide the *estimated* number of unduplicated Dover beneficiaries that will benefit from this CDBG funded activity or project, not necessarily your entire client population (Note: these numbers will be monitored during the funding year): We serve about 325 Dover residents a year. This funding would help feed and equivalent of 57 people.

For <u>FY 2023</u> (7/1/2022 - 6/30/2023) please provide the number of unduplicated Dover beneficiaries that benefited from this activity or program, not necessarily your entire client population: 402

Were Dover CDBG funds used to fund this activity or project in FY 2024 (7/1/2023 – 6/30/2024): Yes, Cares funding If so, how much? 3,000

CLIENT POPULATION			
Does your organization have criteria/protocols in place that are used to determine when clients will or will not receive assistance for this program or activity?:XYesNo			
If yes, are the criteria/protocols in writing?: X, OAA & State Regs Yes No			

#### NARRATIVE - PUBLIC SERVICE ACTIVITY OR PROGRAM ONLY

Please provide a detailed description for the proposed <u>activity</u> (not the organization). This section should describe the use of funds, why the funds are needed and how the funds will ultimately benefit Dover low-moderate income individuals. The activity we will be providing to qualified Dover's homebound elderly and low-income disabled adults is meals and safety monitoring. Our Federal/State grants only cover about 65% of the cost of a contracted number and they require we raise the match from local sources. Any units served beyond the contracted amounts we must raise 100% of the cost. Requested funds will be combined with other funding sources to pay for the cost of each home delivered meal provided to a Dover resident. It also allows us to meet the actual needs of Rochester residents, since we are serving more meals than allotted in our state contracts.

Although our clientele must meet certain eligibility requirements, they are not charged a fee for the service, based on Older American Act regulations. We do ask for regular donations, but eligibility is not contingent on their ability to donate. This gives the seniors the freedom to use their limited resources on other areas such as rents and medical expenses. Potentially lessening the need for other welfare services that may be offered by the city.

#### NARRATIVE - PUBLIC FACILITY ACTIVITY OR PROJECT ONLY

Please provide the following information for the proposed project (not the organization):

Describe the nature of the project:

Describe how the project will ultimately benefit Dover low/moderate income individuals or Dover presumed benefit populations :

Proposed project starting date:

Proposed project completion date:

Provide a total project cost broken down by major phases of the project (purchase property, clearing & grading, foundation, building construction, etc.):

Note: Written estimates, <u>based upon the information provided above</u>, are required and must be submitted with this application. Estimates must be prepared by qualified individuals/companies. Please include three estimates.

PERFORMANCE OUTCOME MEASURES			
Provide the <u>outcomes</u> proposed & the <u>method of measurement</u> . You may list multiple outcomes.			
Outcome Measurement			
Example 1: Decrease in number of "latch-key kids" Example 2: Decreased dependence on emergency care facilities for non-emergency care of low/mod adults	Example 1: # of children who participate in afterschool program  Example 2: Increase in number of low/mod income residents that seek care from health program.		
Seniors who need meals to maintain health and independence will receive them.	No one qualified for the meals will be waitlisted for meals.		

#### **DESCRIPTION OF ORGANIZATION**

Please provide a description for the <u>organization or agency</u> that is undertaking the activity or project. Strafford Nutrition & Meals on Wheels has been providing meals and support services to the elderly and low-income disabled adults in Dover since 1973. Our mission is to help these populations remain independent and safely in their homes by providing them a healthy meal and monitoring for potential issues on a regular, ongoing basis.

### **AUDIT AND EVALUATION**

Does your organization have an annual CPA audit or other financial statement? Yes

If yes, please submit the most recent audit or financial statements as an attachment to this application.

Is your organization evaluated by outside agencies or programs? Yes

If yes, please note the agency/program and how often the evaluation occurs. We are annually reviewed by the state, county, several towns, grantors, etc. These evaluations vary in form from reports to in person reviews depending on the source and sometimes the year.

BOARD OF DIRECTORS		
Name	Residence (city/town)	
Steve Goff	Somersworth	
Chris Maxwell	Somersworth	
Lindsey Gagnon	Somersworth	
Robert Lussier	Concord	
Michelle Robbins	Somersworth	
Harry Tagen	Rochester	

#### **BUDGET: ACTIVITY or PROJECT**

Use box 1 or 2 below to provide a budget for the proposed activity or project. Include all proposed expenses. Note: Documentation must be kept that clearly tracks the use of the CDBG funds for the requested activities.

	Α	В	A + B
	Dover CDBG Funds Requested	Other Funding*	Total Proposed Budget
Office Supplies			
Utilities			
Repairs/Maintenance			
Travel			
Salaries (List relevant positions)			
Other: Meals	5,000	52,500	57,500

TOTAL PROPOSED BUDGET:		

2. Public Facilities			
	Α	В	A + B
	Dover CDBG Funds Requested	Other Funding*	Total Proposed Budget
Hard Costs Note: Federal wage rates may	apply for some projects. Ap	plicants are encouraged to obt	ain estimates that
reflect Davis Bacon wage rates estimates.			
Construction			
Other (list)			
Total Hard Costs			
Soft Costs			
Acquisition			
Appraisals			
Design/Engineering			
Other(list):			
Total Soft Costs			_
TOTAL PROPOSED BUDGET:			

<sup>\*</sup> Use the following table (*Activity or Project Funding Sources*) to identify other funding sources that will be used for this specific activity or project.

#### **ACTIVITY OR PROJECT FUNDING SOURCES**

**Other Funding Sources** - please indicate the source and amount of other funding committed, pending or proposed that will be used *for this activity or project*.. *Do not include Dover CDBG amount requested*.

Funding Source (Name(s) of funding source(s))	Committed, Pending or Proposed Amount (\$):		Total Amount (\$)	Explanation
	Committed:	49,000		Federal & State
Federal:	Pending:		49,000	are combined under on contract
	Proposed:			
	Committed:			
State:	Pending:			
	Proposed:			
	Committed:			
Local:	Pending:			
	Proposed:			
Private:	Committed:			
	Pending:			

	Proposed:		
	Committed:		
Portsmouth CDBG:	Pending:		
	Proposed:		
	Committed:		
Rochester CDBG:	Pending:		
	Proposed:		
	Committed:		Combination of
Other:	Pending:		client donations, outside donations,
	Proposed:	3,500	and fundraising
			efforts.
	Committed:		
Total:	Pending:		
	Proposed:		

**Organizational Commitment**: For <u>public facility projects</u> (building addition, new roof, replacement windows, etc.) – indicate the amount of funds that the organization will be contributing <u>to the project</u>.

Funding Source (Name of Parent Organization)	Committed, Pendir Amount	 Explanation
	Committed:	
	Pending:	
	Proposed:	
Total:		

#### **BUDGET: ORGANIZATION**

Please provide a breakdown of your <u>organization's</u> overall annual budget. Please indicate the dates of your budget period, i.e. July 1 to June 30 or January 1 to December 31.

Budget Period: from July 1 to June 30	Current Year	Next Year (projected)
REVENUES		
Federal Funds	1,008,722	1,008,722
State Funds	Combined above	Combined above
Foundations/Private Contributions	79,782	80,000
United Way		
Fundraising or other income	36,362	39,000
Other (describe) Grants	78,750	60,000
Community Dev. Block Grant (include anticipated request)	3,000	5,000

Total Revenue	1,206,616	1,192,722
EXPENSES		
Salaries	398,726	411,222
Fringe Benefits	43,365	43,000
Supplies (include printing/copying)	51,230	52,000
Travel	54,535	55,000
Training	3,146	0
Communications	9,941	9,000
Audit	10,995	10,000
Property Maintenance	10,555	10,000
Service Contracts	2,418	2,500
Construction Supplies/Materials (equipment)	15,919	
Other (describe) Meals	584,178	600,000
TOTAL EXPENSES	1,186,008	1,192,722
NET (Income - Expenses)	21,608	0

### ORGANIZATION: SCHEDULE OF EXPENDITURES OF FEDERAL AWARDS

	Federal Grantor/Pass- Through Grantor/Program or Cluster Title	Federal CDFA Number	Pass-Through Entity's Identifying Number	Passed Through to Subrecipient	Total Federal Expenditures
	This section	n doesn't not app	ear applicable to	o any of our funding so	urces
U.S. Dept. of	[Agency Name]			\$	\$
Direct Program	[Program Name]				
Passed Through	[Entity Name]			\$	\$
	[Program Name]				
Total U.S. Dept. of	[Agency Name]			\$	\$
U.S. Dept. of	[Agency Name]			\$	\$
Direct Program	[Program Name]				
Passed Through	[Entity Name]			\$	\$
	[Program Name]				
Total U.S. Dept. of	[Agency Name]			\$	\$
U.S. Dept. of	[Agency Name]			\$	\$
Direct Program	[Program Name]				
Passed Through	[Entity Name]			\$	\$
	[Program Name]				
Total U.S. Dept. of	[Agency Name]			\$	\$
Total Expenditure of Federal Awards				\$	\$
NH Dept. of	[Agency Name]			\$	\$
April 2	[Program Name]			'	7
Total NH Dept. of	[Agency Name]			\$	\$
NH Dept. of	[Agency Name]			\$	\$
·	[Program Name]				-

Total NH Dept. of	[Agency Name]	\$ \$
NH Dept. of	[Agency Name]	\$ \$
	[Program Name}	
Total NH Dept. of	[Agency Name]	\$ \$
Local Assistance:	[Agency Name]	\$ \$
	[Program Name]	
Total Local Assistance:	[Agency Name]	\$ \$
Total State and Local		\$ \$
Awards		
TOTAL FEDERAL, STATE, &		\$ \$
LOCAL ASSISTANCE		

I CERTIFY THAT THE INFORMATION CONTAINED IN THIS APPLICATION IS TRUE AND CORRECT AND THAT IT CONTAINS NO FALSIFICATIONS, MISREPRESENTATIONS, INTENTIONAL OMISSIONS, OR CONCEALMENT OF MATERIAL FACTS.

Jagmie Chagnon	November 1, 2023
Signature	DATE
Jaymie Chagnon	EXECUTIVE DIRECTOR
PRINTED NAME	TITLE

#### FFATA Checklist (contracts \$30,000 and over)

The Federal Funding Accountability and Transparency Act (FFATA) require the Office of Management and Budget (OMB) to maintain a single, searchable website that contains information on all Federal spending awards. As part of this, the City of Dover's CDBG program requires all agencies that meet the following thresholds to report when the agencies:

- had a gross income, from all sources, over \$300,000 in the agency's previous tax year, and
- have been awarded \$30,000 and over.

Please check box, sign and date below and return form if your agency <u>does not</u> meet the above thresholds	. [

То	Be Filled Out By Dover CDBG Staff
Award title descriptive of the funding action	
CFDA program number for grant	14.218
Program source	CDBG
Amount of award	
	To Be Filled Out By Agency
Name of agency receiving award	
Address of the entity including:	
Place of performance including:	
Congressional district	
	1.
	2.
Total compensation and names of top five executives*	3.
executives	4.
	5.
DUNS number	
Central Contractors Registration (CCR) number**	
Innually, and (2) Compensation information is negistration expires annually, grantees are required to the downward of the unique identifier used in reporting to FFA system (DUNS) Number. For subgrantees, Olyvalid DUNS number. DUNS numbers may be what is a CCR and how do you register?	from the federal government, and those revenues are greater than \$25M not already available through reporting to the SEC. **Note: Because CCR and to update their CCR information annually.  ATA is the entity's Dun & Bradstreet (D&B) Data Universal Numbering MB has issued interim final guidance requiring such recipients to obtain the requested via the web at: http://fedgov.dnb.com/webform  ion, which is the primary registrant database for the U.S. Federal
	and disseminates data in support of agency acquisition missions.
	l become familiar with CCR is provided below.
xegisa auon miormauon: http://www.ccr.gov/	stai u egisu auvii,aspx
Signature of Authorized Person	Date
Title	

## STRAFFORD NUTRITION & MEALS ON WHEELS FINANCIAL STATEMENTS

.

June 30, 2022

## CONTENTS

	Page
INDEPENDENT AUDITORS' REPORT	1-2
FINANCIAL STATEMENTS	
Statement of Financial Position	3
Statement of Activities, Changes in Net Assets	4
Statement of Functional Expenses	5
Statement of Cash Flows	6
NOTES TO FINANCIAL STATEMENTS	7-13

### ROWLEY & ASSOCIATES, P.C.

#### CERTIFIED PUBLIC ACCOUNTANTS

MEMBER
AMERICAN INSTITUTE OF
CERTIFIED PUBLIC ACCOUNTANTS

46 NORTH STATE STREET CONCORD, NEW HAMPSHIRE 03301 TELEPHONE (603) 228-5400 FAX # (603) 226-3532

MEMBER OF THE PRIVATE COMPANIES PRACTICE SECTION

#### INDEPENDENT AUDITORS' REPORT

To the Board of Directors Strafford Nutrition & Meals on Wheels Somersworth, New Hampshire

### **Opinion**

We have audited the accompanying financial statements of Strafford Nutrition & Meals on Wheels (a nonprofit organization), which comprise the statements of financial position as of June 30, 2022 and the related statements of activities and changes in net assets, functional expenses and cash flows for the year then ended, and the related notes to the financial statements.

In our opinion, the financial statements referred to above present fairly, in all material respects, the financial position of Strafford Nutrition & Meals on Wheels as of June 30, 2022 and the statements of activities and changes in its net assets, cash flows and functional expenses for the year then ended in accordance with accounting principles generally accepted in the United States of America.

## Basis for opinion

We conducted our audit in accordance with auditing standards generally accepted in the United States of America. Our responsibilities under those standards are further described in the Auditors' Responsibilities for the Audit of the Financial Statements section of our report. We are required to be independent of Strafford Nutrition & Meals on Wheels and to meet our other ethical responsibilities in accordance with the relevant ethical requirements relating to our audit. We believe that the audit evidence we have obtained is sufficient and appropriate to provide a basis for our audit opinion.

## Responsibilities of Management for the Financial Statements

Management is responsible for the preparation and fair presentation of these financial statements in accordance with accounting principles generally accepted in the United States of America, and for the design, implementation, and maintenance of internal control relevant to the preparation and fair presentation of financial statements that are free from material misstatement, whether due to fraud or error.

## Auditors' Responsibilities for the Audit of the Financial Statements

Our objectives are to obtain reasonable assurance about whether the financial statements as a whole are free from material misstatement, whether due to fraud or error, and to issue an auditors' report that includes our opinion. Reasonable assurance is a high level of assurance but is not absolute assurance and

therefore, is not a guarantee that an audit conducted in accordance with generally accepted auditing standards will always detect a material misstatement when it exists. The risk of not detecting a material misstatement resulting from fraud is higher than for one resulting from error, as fraud may involve collusion, forgery, intentional omissions, misrepresentations, or the override of internal control. Misstatements, including omissions, are considered material if there is a substantial likelihood that, individually or in aggregate, they would influence the judgement made by a reasonable user based on the financial statements.

In performing an audit in accordance with generally accepted auditing standards, we:

Exercise professional judgement and maintain professional skepticism throughout the audit.

Identify and assess the risks of material misstatement of the financial statements, whether due to fraud or error, and design and perform audit procedures responsive to those risks. Such procedures include examining, on a test basis, evidence regarding the amounts and disclosures in the financial statements.

Obtain an understanding of internal control relevant to the audit in order to design audit procedures that are appropriate in the circumstances, but not for the purpose of expressing an opinion on the effectiveness of Strafford Nutrition & Meals on Wheels' internal control. Accordingly, no such opinion is expressed.

Evaluate the appropriateness of accounting policies used and the reasonableness of significant accounting estimates made by management, as well as evaluate the overall presentation of the financial statements.

Conclude whether, in our judgement, there are conditions or events, considered in the aggregate, that raise substantial doubt about Strafford Nutrition & Meals on Wheels' ability to continue as a going concern for a reasonable period of time.

We are required to communicate with those charged with governance regarding, among other matters, the planned scope and timing of the audit, significant audit findings, and certain internal control related matters that we identified during the audit.

Rowley & Associates, P.C.

Rowle - Associates, PC

Concord, New Hampshire

September 8, 2022

## STRAFFORD NUTRITION & MEALS ON WHEELS STATEMENT OF FINANCIAL POSITION June 30, 2022

See Independent Auditors' Report

#### **ASSETS**

CURRENT ASSETS	
Cash and cash equivalents	
Operating funds, without donor restriction	\$ 983,046
Operating funds, with donor restriction	north and
Funds held for others	7,116
Total cash and cash equivalents	990,162
Grants receivable	47,363
Prepaid expenses	2,321
	1,039,846
	1,032,040
FIXED ASSETS	
Equipment	26,234
Less accumulated depreciation	(9,285)
	16,949
TOTAL ASSETS	1,056,795
LIABILITIES AND NET ASSETS	estinger integral
MY 12*	
CURRENT LIABILITIES	
Accounts payable	60,069
Accrued expenses	10,397
Funds held for others	7,116
	77,582
NET ASSETS	
Without donor restriction	
Operating	379,213
Board designated	600,000
With the second of the second	979,213
With donor restriction	<u>-</u>
Total Net Assets	979,213
TOTAL LIABILITIES AND NET ASSETS	\$ 1,056,795

## STRAFFORD NUTRITION & MEALS ON WHEELS STATEMENT OF ACTIVITIES CHANGES IN NET ASSETS

## For The Year Ended June 30, 2022

See Independent Auditors' Report

	Witl	et Assets hout Donor estriction	Wit	t Assets h Donor striction		TOTAL
REVENUES & GAINS:						
Contributions, cash	\$	191,176	\$	•	\$	191,176
Contributions, in-kind		13,542		-		13,542
Federal grants		570,682		-		570,682
Other grants		325,564		1,000		326,564
Covid-19 grants		50,340		-		50,340
Interest income		545		-		545
TOTAL SUPPORT AND REVENUE		1,151,849		1,000		1,152,849
Net assets released from donor imposed restrictio  EXPENSES	r	2,500	8	(2,500)		
Program expenses:						
Home delivered		87,641				87,641
Congregate		752,236		-		752,236
Total program expenses	•	839,877		*	10.1	839,877
Supporting expenses:						
Administrative		95,544		-		95,544
Fundraising	_	6,662		-		6,662
TOTAL EXPENSES		942,083		-		942,083
Increase (Decrease) in Net Assets		212,266		(1,500)		210,766
NET ASSETS, BEGINNING OF PERIOD		766,947		1,500		768,447
NET ASSETS, END OF PERIOD	_\$_	979,213	\$	-	\$	979,213

STRAFFORD NUTRITION & MEALS ON WHEELS STATEMENT OF FUNCTIONAL EXPENSES For The Year Ended June 30, 2022 See Independent Auditors' Report

		Nutrition	rition			Total						
	ပို	Congregate	Hom	Home Delivered		Program	Adn	Administrative	Fundraising	50	T	Total
Contract food and paper	8	50,326	8	407,185	8	457,511	8	1	<del>\$</del>	\$	"	457,511
Salary and wages		28,375		229,577		257,952		62,553	1,935	5		322,440
Payroll taxes		2,446		19,794		22,240		5,560		ı		27,800
Workers compensation		498		4,027		4,525		1,131		1		5,656
Travel		1		43,112		43,112		435		1		43,547
Office supplies		850		6,881		7,731		2,577		1		10,308
Operational supplies		432		3,499		3,931		•		ľ		3,931
Telephone and internet		268		4,599		5,167		1,723		1		068'9
Postage and shipping		88		719		808		•		ľ		808
Printing and publications		336		2,721		3,057		1		1		3,057
Dues and donations				ť		1		1,800		-		1,800
Rent and utilities		2,025		16,383		18,408		4,866				23,274
Training and Conferences		32		31		63						63
Fundraising expense		•		1		•			4,727	7		4,727
Licenses		99		537		603		•				603
Professional fees		242		1,957		2,199		8,796				10,995
Payroll service fees		436		3,530		3,966		ı		,		3,966
Insurance expense		216		4,664		5,240		5,241		1		10,481
Depreciation expense		92		744		836		836		ì		1,672
Interest expense		3		23		26		26		1		52
Covid-19 food and supply costs				242		242				ì		242
Miscellaneous		249		2,011		2,260		•				2,260
Total Expenses	8	87,641	↔	752,236	8	839,877	8	95,544	\$ 6,662	2 \$		942,083

Notes to Financial Statements

## STRAFFORD NUTRITION & MEALS ON WHEELS

#### STATEMENT OF CASH FLOWS

For The Year Ended June 30, 2022

See Independent Auditors' Report

CASH FLOWS FROM OPERATING ACTIVITIES		
Change in Net Assets	\$	210,766
Adjustments to reconcile increase in net assets		
to net cash provided by operating activities:		
Depreciation		1,672
(Increase) decrease in operating assets		
Accounts receivable		2,759
Prepaid expenses		1,725
Other current assets		-
Increase (decrease) in operating liabilities		
Accounts payable		29,539
Accrued expenses		(1,921)
Funds held by others	22	1,352
Net cash provided by operating activities		245,892
CASH FLOWS FROM INVESTING ACTIVITES		
Purchase of property and equipment		(17,534)
Net cash (used) by Investing Activities		(17,534)
rect cash (asea) by hivesting rectivities		
CASH FLOWS FROM FINANCING ACTIVITES		
Principal paid on long-term debt	Y	(1,352)
Net cash (used) by investing activities	8	(1,352)
NET INCREASE IN CASH AND CASH EQUIVALENTS		227,007
CASH AND CASH EQUIVALENTS, BEGINNING OF YEAR		763,155
CASH AND CASH EQUIVALENTS, END OF YEAR	\$	990,162
SUPPLEMENTAL SCHEDULE OF CASH FLOW INFORMATION		
Cash paid for interest	\$	53
Contributions, in-kind	\$	13,542

## NOTE 1. NATURE OF ACTIVITIES & SIGNIFICANT ACCOUNTING POLICIES

#### Nature of Activities

Strafford Nutrition & Meals on Wheels (a not-for-profit, IRC 501(c)(3) corporation) is an organization that exists to provide daily noontime meals to people over 60 years of age in a congregate setting in the communities of Strafford County, New Hampshire. The program also provides meals on wheels to elderly and disabled persons in their own homes throughout all of Strafford County. The Organization is supported primarily through government and private grants and contributions.

### Significant Accounting Policies

The summary of significant accounting policies of the Organization is presented to assist in understanding the Organization's financial statements. The financial statements and notes are representations of the Organization's management who is responsible for their integrity and objectivity. These accounting policies conform to U.S. generally accepted accounting principles and have been consistently applied in the preparation of the financial statements.

### Basis of Accounting

The financial statements of the Organization have been prepared on the accrual basis of accounting and accordingly reflect all significant receivables, payables, and other liabilities.

#### Basis of Presentation

The Organization reports information regarding its financial position and activities according to two classes of net assets: net assets without donor restrictions and net assets with donor restrictions.

<u>Net assets without donor restrictions</u> - These net assets generally result from revenues generated by receiving contributions that have no donor restrictions, providing services, and receiving interest from operating investments, less expenses incurred in providing program-related services raising contributions, and performing administrative functions.

<u>Net assets with donor restrictions</u> - These net assets result from gifts of cash and other assets that are received with donor stipulations that limit the use of the donated assets, either temporarily or permanently, until the donor restriction expires, that is until the stipulated time restriction ends or the purpose of the restriction is accomplished, the net assets are restricted.

## NOTE 1. NATURE OF ACTIVITIES & SIGNIFICANT ACCOUNTING POLICIES (continued)

### Cash and Cash Equivalents

For purposes of the statement of cash flows, the Organization considers all highly liquid investments with an initial maturity of three months or less to be cash equivalents. For the year ended June 30, 2022 the Organization had no cash equivalents.

#### Fixed Assets

The Organization follows the policy of charging to expense annual amounts of depreciation that allocate the cost of capital assets over their estimated useful lives. The Organization employs the straight-line method over the various useful lives of the assets ranging from five to forty years. Depreciation expense was \$1,672 for the year ended June 30, 2022.

#### Deferred Revenue

Revenue is recognized when earned, however, funds received that are not earned as of year-end are recorded as a liability under deferred revenue. Deferred revenue arises when resources are received by the Organization before it has a legal claim to them, as when grant funds are received prior to incurrence of qualifying expenses. There were no deferred revenues as of June 30, 2022.

#### Income Taxes

The Organization has been notified by the Internal Revenue Service that it is exempt from federal income tax under Section 501(c) (3) of the Internal Revenue Code. The Organization is further classified as an organization that is not a private foundation under Section 509(a)(3) of the Code. The most significant tax positions of the Organization are its assertion that it is exempt from income taxes and its determination of whether any amounts are subject to unrelated business tax (UBIT). The Organization follows guidance of Accounting Standards Codification (ASC) 740, Accounting for Income Taxes, related to uncertain income taxes, which prescribes a threshold of more likely than not for recognition of tax positions taken or expected to be taken in a tax return. All significant tax positions have been considered by management. It has been determined that it is more likely than not that all tax positions would be sustained upon examination by taxing authorities. Accordingly, no provision for income taxes has been recorded.

### Public Support and Revenue

All contributions are considered to be without donor restriction unless specifically restricted by the donor.

## NOTE 1. NATURE OF ACTIVITIES & SIGNIFICANT ACCOUNTING POLICIES (continued)

#### Grants Receivable

Grants receivable consist of amounts to be received by the Organization from Federal and State governments. The amounts to be received include receivables for program services already rendered under contract agreements with the government. No allowance for doubtful accounts has been established for accounts receivable.

### Donations of long-lived assets

Donations of services and materials which increase long-lived assets are recorded at their fair values and recognize these revenues as increases in net assets without donor restriction.

#### Operating Revenue and Expenses

Operating revenue and expenses generally result from providing educational and instructional services in connection with the Organization's principle ongoing operations. The principal operating revenues include federal and state grants. Operating expenses include educational costs, administrative costs, and depreciation on capital assets. All other revenue and expenses not meeting this definition are reported as non-operating revenue and expenses.

#### Use of Estimates

The preparation of financial statements in conformity with accounting principles generally accepted in the United States of America requires management to make estimates and assumptions that affect the reported amounts of assets and liabilities as well as the disclosure of contingent assets and liabilities at the date of the financial statements and the reported amounts of revenue and expenses during the reporting period. Actual results could differ from those estimates.

## Functional and Cost Allocation of Expenses

The costs of providing the various programs and other activities have been summarized on a functional basis in the statements of activities and functional expenses. Accordingly, certain costs have been allocated among the programs and supporting services benefited based on estimates that are based on their relationship to those activities. Those expenses include payroll and payroll related expenses and occupancy costs. Occupancy costs are allocated based on square footage. Payroll and payroll related expenses are based on estimates of time and effort. Other cost allocations are based on the relationship between the expenditure and the activities benefited.

#### NOTE 1. NATURE OF ACTIVITIES & SIGNIFICANT ACCOUNTING POLICIES (continued)

#### Concentration of Risk

The Organization maintains cash balances in several accounts at local banks. These accounts are insured by the Federal Deposit Insurance Corporation up to \$250,000. At various times throughout the year, the Organization may have cash balances at the financial institution that exceeds the insured amount. Management does not believe this concentration of cash results in a high level of risk for the Organization. At June 30, 2022 the Organization had \$732,946 uninsured cash balances.

#### Financial Instruments

The carrying value of cash and cash equivalents, grants receivable, prepaid expenses, accounts payable and accrued expense are stated at carrying cost at June 30, 2022, which approximates fair value due to the relatively short maturity of these instruments.

#### Revenue and Revenue Recognition

Revenue is recognized when earned. Program service fees and payments under cost-reimbursable contracts received in advance are deferred to the applicable period in which the related services are performed, or expenditures are incurred, respectively. Contributions are recognized when cash or other assets are received.

#### Subsequent Events

Management has considered subsequent events through September 8, 2022, the date on which the financial statements were available to be issued, to determine if any are of such significance to require disclosure. It has been determined that no subsequent events matching this criterion occurred during this period.

## New Accounting Pronouncement

In February, 2016, the FASB issued ASU 2016-02, Leases (Topic 842). Under the new guidance, a lessee will be required to recognize assets and liabilities for leases with lease terms of more than twelve months. Consistent with current GAAP, the recognition, measurement, and presentation of expenses and cash flows arising from a lease by a lessee primarily will depend on its classification as a finance or operating lease. However, unlike current GAAP—which requires only capital leases to be recognized on the statement of financial position—the new ASU will require both types of leases to be recognized on the statement of financial position. This standard is effective for annual reporting periods beginning after December 15, 2021.

#### NOTE 2. IN-KIND AND NON-CASH CONTRIBUTIONS

#### Contributed Services

The Organization receives donated services from a substantial number of unpaid volunteers who have made significant contributions of their time to the general operations. No amounts have been recognized in the accompanying statement of activities because the criterion for recognition of such volunteer effort is that services must be specialized skills, which would be purchased if not donated. Service contributed for the year ended June 30, 2022 amounted to 2,983 hours.

The Organization received donated rental space during the year ended June 30, 2022. Footnote 7 describes the arrangements.

#### Contributed Goods

The Organization receives donated goods throughout the year. Contributed goods can include food supplies and equipment. For financial reporting purposes the items contributed have been recorded at their fair market value at the date of the contribution. Any equipment contributed is capitalized and depreciated over its estimated useful life. There were no contributed goods during the year end June 30, 2022.

## NOTE 3. FAIR VALUE MEASUREMENTS

Grants Receivable

Fair values of assets measured on a recurring basis at June 30, 2022 are as follows:

	Significant Other
	Observable
Fair	Inputs
<u>Value</u>	Level (2)
<u>\$47,363</u>	<u>\$47,363</u>

The fair value of grants receivable is estimated at the present value of expected future cash flows.

## NOTE 4. CONTINGENT LIABILITY: ECONOMIC DEPENDENCY

Grants often require the fulfillment of certain conditions as set forth in the instrument of the grant. Failure to fulfill the conditions could result in the return of the funds to the grantors. Although the return of the funds is a possibility, the Board of Directors deems the contingency unlikely, since by accepting the grants and their terms, it has made a commitment to fulfill the provisions of the grant.

Approximately 54% of revenues were received through the Division of Elderly and Adult Services for the year ended June 30, 2022.

#### NOTE 5. COMPENSATED ABSENCES

Employees of the Organization are entitled to paid vacation depending on job classification, length of services and other factors. The statement of financial position reflects accrued compensation earned, but unpaid as of June 30, 2022 in the amount of \$5,265.

#### NOTE 6. CAPITAL LEASE

The Organization had a four-year lease agreement for office equipment. The assets and liabilities under capital leases were recorded at the lower of the present value of the minimum lease payments or the fair value of the asset. The asset was amortized over its estimated productive life. Amortization of assets under capital leases is included in depreciation expense for the year ended June 30, 2022. This fiscal year marked the fourth year of the lease agreement and the office equipment is now fully depreciated equipment.

Office equipment \$8,700 Accumulated depreciation (8,700) \$ 0

#### NOTE 7. OCCUPANCY AGREEMENTS AND LEASES

The Organization has an occupancy and use agreement with another nonprofit the Somersworth Housing Authority (SHA), which holds the lease on the office space. The agreement was entered in May 2021. The lease unless terminated earlier is coextensive with SHA's occupancy and calls for monthly rental payments of \$811. Total rent related to this space was \$9,732 during the year ended June 30, 2022.

Future minimum rent payments are: 2023: \$9,732.

#### Donated Leases

There are three facilities where space is donated to the Organization. They are month-to-month verbal agreements. The rent was recorded as in in-kind contribution at fair market value. Total rent expense related to these leases was \$13,542 and is included in rent expense in the statement of functional expenses. There are no future minimum rent payments related to these arrangements.

#### NOTE 8. FUNDS HELD BY OTHERS

The Organization maintains a checking account for the New England Regional Elderly Nutrition Program Conference Committee. The Committee is a group of volunteers that holds an annual conference to support Meals on Wheels programs in New England. The Organization does not own or have control over these assets; but acts as its fiscal agent. The balance in the account at June 30, 2022 was \$7,116.

### NOTE 9. NET ASSETS WITH DONOR RESTRICTIONS

As of June 30, 2022 the Organization had no net assets that were donor-restricted.

#### NOTE 10. BOARD DESIGNATED NET ASSETS

The Board of Directors designated an estimate of 6 months operating expenses of the Organization's unrestricted net assets as a working capital reserve to stabilize its cash flow. This amounted to \$600,000 as of June 30, 2022. These funds are to be used to mitigate program and cash flow risk associated with providing regular uninterrupted meals to the elderly and handicapped population that is served by the Organization. The Board feels this is necessary because reimbursements from the Organization's primary funding sources are often not received until well after current expenditures have been made. Due to the critical nature of the Organization's mission, which is to provide food to people at risk, the Board believes that any lapse in service is not acceptable.

## NOTE 11. LIQUIDITY & AVAILABILITY OF FINANCIAL ASSETS

The Organization has a policy to structure its financial assets to be available as its general expenditures, liabilities and other obligations come due. The Organization's primary source of support is grants and contributions. That support is held for the purpose of supporting the Organization's budget. The Organization had the following financial assets that could be readily made available within one year to fund expenses without limitations as of June 30, 2022:

Cash and cash equivalents	\$ 990,162
Grants Receivable	47,363
Less amounts:	Annual Production
Funds held for others	(7,116)
Total	\$ 1,030,409

### NOTE 12. RISKS & UNCERTAINTIES: COVID-19

As a result of the spread of the Covid-19 coronavirus, economic uncertainties have arisen which may negatively impact future financial performance. The potential impact of these uncertainties is unknown and cannot be estimated at the present time.



#### CDBG APPLICATION, OVERVIEW & INSTRUCTIONS

## CITY OF DOVER, NH COMMUNITY DEVELOPMENT BLOCK GRANT FY2024

#### **OVERVIEW**

The City of Dover is an entitlement community that receives Community Development Block Grant (CDBG) funding from the U.S. Department of Housing and Urban Development (HUD). CDBG funds may be used to carry out a wide range of community development activities directed toward revitalizing neighborhoods, economic development, and providing improved community facilities and services for lower-income residents.

#### **Eligible Activities:**

- 1. The proposed activity or project meets one of the following HUD National Objectives:
  - a) benefit low and moderate income persons;
  - b) activities that aid in the prevention of slums or blight; or
  - c) other community development needs to address a federally declared emergency.
- 2. The proposed activity or project qualifies as an "eligible activity" pursuant to HUD regulations.
- 3. The project or activity directly addresses one or more of the Goals and Objectives that will be adopted as part of the FY21-FY25 Consolidated Plan. See "Goals" below.
- 4. Through the application, the applicant and the proposed project or activity, demonstrates capacity to comply with all HUD and CDBG related requirements
- 5. Public facilities projects, as demonstrated through the application process, have a high likelihood of beginning within the year and being completed within two years.
- 6. Seventy percent (70%) of the clientele for the proposed project or activity will qualify as "presumed benefit" or very low, low or moderate income.
- 7. A minimum of 51% of the clientele for the proposed project or activity will qualify as "presumed benefit" or very low, low or moderate income.

<u>Presumed Benefit Clientele:</u> Abused/neglected children, homeless persons, persons with /HIVAIDS, elderly persons, severely disabled adults, migrant farm workers, battered spouses/domestic violence victims, illiterate adults

<u>Eligible Expenses:</u> The cost of labor, supplies, and/or materials required for the provision of services to agency clientele.

<u>Tracking of Expenses:</u> Grant recipients must be able to specifically identify and document how the CDBG funds were expended on an eligible activity.

#### **DOVER CONSOLIDATED PLAN GOALS**

Goal #1: Access to Services

Goal Description: To provide increased opportunities to residents of the City who require education, health,

recreation, shelter, transportation and related human services.

Goal #2: Renter and Homeowner Assistance

Goal Description: Weatherization and energy efficiency, Housing unit rehab, security deposit assistance, Lead

based paint hazard.

Goal #3: Public Improvements

Goal Description: Development and improvements related to facilities and housing units utilized by qualifying

populations and individuals.

Goal #4: Economic Development

Goal Description: Improvements, and the support of efforts, intended to promote economic development

and to enhance economic opportunities for qualifying business, populations and individuals.

Goal #5: Accessibility and Transportation

Goal Description: Access to social services and employment and removal of architectural barriers.

#### **CONSTRUCTION / FACILITIES PROJECT REQUIREMENTS**

The City of Dover's CDBG grant program is federally funded through the U.S. Department of Housing and Urban Development (HUD). As such, a number of federal laws and regulations apply to CDBG funds and CDBG grant applicants and recipients. For construction and facilities projects—projects that involve some element of physical work, as opposed to funding for salaries, equipment, etc.—the Davis-Bacon Act, environmental review regulations, and Section 3 regulations apply.

#### **Davis-Bacon Act Requirements:**

The Davis-Bacon Act requires the payment of a federal minimum wage rate to laborers. The wage rate is subdivided into specific job classifications. Current wage rate determinations can be obtained from <a href="http://www.wdol.gov/dba.aspx">http://www.wdol.gov/dba.aspx</a>. Language pertaining to Davis-Bacon requirements must be included in all subcontracts related to the project. Also, the wage rate determination and U.S. Department of Labor "Know Your Rights" poster must be posted at the project site, and weekly payroll sheets must be submitted to the City for review and approval. The Community Development Coordinator will visit the project site to conduct site interviews with the laborers during the actual performance of the project.

Please make sure that the three bids/quotes you receive for your project include Davis-Bacon wage rates, which may be higher than the contractors' usual wages.

#### **Environmental Review Requirements:**

The National Environmental Policy Act applies to all HUD-funded projects. An environmental review, which is conducted by the Community Development Coordinator, must be completed before any work on the project can begin. This includes what HUD describes as "choice-limiting activities," per 24 CFR 58.22, which include:

- Property acquisition (buying and leasing)
- Entering into contracts for project-related work
- Demolition
- Rehabilitation
- Construction
- Site improvements

Please note that a project becomes a "HUD project" upon submission of this grant application.

#### Section 3 Requirements:

Section 3 of the Housing and Urban Development Act ("Section 3"), located at 12 U.S.C. 1701u, may apply to your project or activity. Regulations regarding these requirements can be found at 24 CFR 135.

#### MONITORING AND ASSESSMENT

HUD requires recipients of federal funding to assess the outcomes and productivity of programs and activities. The information requested in the application will help the City assess and report your accomplishments.

#### **DEFINITIONS / DESCRIPTIONS**

The following definitions/descriptions are for the questions found in the Application. Please call the Planning and Community Development Department at 603-516-6008 if you have any questions.

Beneficiaries: The number of unduplicated Dover beneficiaries that will benefit from this CDBG funded activity.

<u>Public Services</u>: An activity or program that provides a service to eligible households or individuals. CDBG funds may be used to pay for labor, supplies, and material as well as to operate and/or maintain the portion of a facility in which the public service is located.

<u>Public Facilities</u>: A project involving the acquisition, construction, reconstruction, rehabilitation, or installation of facilities or infrastructure for activities and programs that provides a service to eligible households or individuals

<u>Performance Outcome Measures</u>: Please provide the *Outcome* proposed and the method of *Measurement* proposed to measure the Outcome. You may list multiple Outcomes/Measures. Please be realistic and specific when proposing Outcomes and method of Measurement.

<u>Description of Organization</u>: Please provide a description for the Organization. This does not need to be extensive.

<u>Funding Sources</u>: Provide a listing of <u>all</u> funding sources to be used for the activity or project. Provide the financial amount proposed for each source. Also indicate how much of the funding is secured, and how much is proposed, at the time of this application. The category of "Other" can be used for activities such as Capital Campaigns or other fund raising efforts

<u>Organizational Commitment</u>: For Public Facility projects (construction/physical improvement projects) only. Indicate how much of the project cost the organization will be providing toward the project.

#### **CDBG APPLICATION SCHEDULE**

The Annual Action Plan is created through a public process. The first phase of this process is receipt of applications for funding for FY2024. Complete applications are due by the date and time provided in Table 1, below.

**TABLE 1: APPLICATION SCHEDULE** 

Date & Time	Subject	Purpose	Location
October 5, 2022	Applications Available	Solicit requests for funding	Community Development Department, Media and Online
October 5, 2022, – November 18, 2022	Technical Assistance	Assistance in completing the CDBG application: Call or email the Community Development Department, Dave Carpenter, at 603-516-6008 / d.carpenter@dover.nh.gov	-
November 18, 2022 @ 4:00 p.m.	Application Deadline	Deadline to submit a completed APPLICATION and required documents.  The City of Dover is not required to consider applications delivered, mailed or emailed, but not received, prior to the deadline or at the location indicated.	Email to Dave Carpenter, Community Development Planner, at d.carpenter@dover.nh.gov

Note: Due to email size restrictions, you may be required to send more than one email in order to submit all of the required information.

#### PLANNING BOARD AND CITY COUNCIL REVIEW

This is a competitive grant program with no guarantee of funding. As indicated above, the Annual Action Plan is created through a public process. The Planning Board will review applications, conduct a public hearing and make a recommendation to the City Council. The City Council will then hold a public hearing to review and approve an Annual Action Plan. After the required public notices and comment periods, the locally approved Annual Action Plan will then be provided to Housing and Urban Development (HUD) for final review and approval.

The Planning Board and City Council meetings are open to the public and televised.

Proposed Planning Board and City Council meeting dates for review of the proposed Annual Action Plan will be announced on or after January  $2^{nd}$ , 2023.

#### **APPLICATION SUBMISSION INSTRUCTIONS**

#### **Submission Requirements**

- Intent to submit: Please provide email notification of your intent to submit an application by **October 31, 2022** to Dave Carpenter@: <a href="mailto:d.carpenter@dover.nh.gov">d.carpenter@dover.nh.gov</a>
- Applications will be accepted by email only.
- Applications are due by 4:00 p.m. on November 18, 2022. Please email your complete and signed application to Dave Carpenter, Community Development Planner, at <u>d.carpenter@dover.nh.gov</u>
- All required documents must be received at the email address listed above no later than 4:00 p.m. on November 18, 2022. The City of Dover reserves the right to reject any requests that are found incomplete or not received by the required deadline.

If you have questions or would like guidance in developing the application, please contact the Dave Carpenter at the email address listed above or at 603-516-6008. We will be happy to assist you.

#### Required Submission Material

- CDBG APPLICATION, OVERVIEW & INSTRUCTIONS: Pages 6-13 completed in entirety & Signed/Dated.
- Federal Funding Accountability and Transparency Act (FFATA) Checklist (p 14). <u>If applicable</u>, complete the form and sign. <u>If not applicable</u>, indicate on the form and sign.
- Written quotes. Quotes are required for proposed purchase of items exceeding \$3,000.00. Quotes are also required for all Public Facility projects (i.e. building expansion, new roof, replacement of windows, etc.).
- Most recent financial audit with management letter and, if applicable, corrective action plan must be included with the
  application. Please do not omit the management letter; your application is not complete without this key element of your
  annual audit.
- if new applicant and filing as a 501(c)(3) organization IRS determination of 501(c)(3) status.
- Do not submit items such as letters of support, resumes, brochures, newspaper articles, or other related materials.

Note: Due to email size limitations, you may need to send more than one email in order to submit all of the required information.

#### Application Deadline:

- Applications will be accepted by email only. Applications are due by 4:00 p.m. on November 18, 2022.
- Please email your complete and signed application to Dave Carpenter, Community Development Planner, at d.carpenter@dover.nh.gov

Note: Due to email size limitations, you may need to send more than one email in order to submit all of the required information.

#### Applicants must be registered with SAM.gov.

Applicants must be registered with SAM.gov and provide their Unique Entity Identifier (UEI) in the application. The UEI is a 12-character unique number assigned to all entities (public and private companies, individuals, institutions, or organizations) who must register with the federal government in SAM in order to receive CDBG funding. The "SAM UEI" replaced the use of the nine-character Data Universal Numbering System (DUNS) Number in April of 2022.

## **APPLICATION: DOVER CDBG FY24**

	APPLICANT	Information		
Organization Triangle Club		Tax ID 22-2533853		
Name of Program or Project General	Operating Costs-Custo	dial Payroll		
Name of Executive Director Heather I	Blumenfeld			
Mailing Address 120 Broadway Dove	r NH 03820			
Physical Address 120 Broadway Dove				
		DI		
Contact Person Heather Blumenfeld		Phone 603-742-9803		
E-Mail Heathertriangleclub@gmail.co	om	Website www.triangleclubdovernh.org		
Please Identify the Type of Organizati	on Applying for Funds	(Note: More than one may apply)		
<mark>501(c)(3)</mark> Government	For-profit au	thorized under 570.201(o)		
Faith-based Organization	Institution of	Higher Education		
Other (Explain):				
Tax ID # 22-2533853				
SAM UEI # 064375442 SAM Expiration Date 5/5/24				
ACTIVITY or PROJECT INFORMAT		DIECT INFORMATION		
Amount of Dover CDBG funds reques				
Provide a very brief summary of the	activity or project for v	which the funds are requested. Keep responses to one or ts. Repair of homeless shelter roof.) General operating		
	PROJECT	LOCATION		
Location(s) where services will be pro	ovided or physical imp	rovements will be made. 120 Broadway Dover NH		

BENEFICIARIES
Beneficiaries:
For <u>FY 2024</u> (7/1/2023 – 6/30/2024) please provide the <i>estimated</i> number of unduplicated Dover beneficiaries that will benefit from this CDBG funded activity or project, not necessarily your entire client population (Note: these numbers will be monitored during the funding year): 520
For <u>FY 2022</u> (7/1/2021 – 6/30/2022) please provide the number of unduplicated Dover beneficiaries that benefited from this activity or program, not necessarily your entire client population: 360
Were Dover CDBG funds used to fund this activity or project in FY 2023 (7/1/2022 – 6/30/2023): no  If so, how much?
Beneficiary type: (e.g. Homeless Individuals, Low-Income Households, etc.) low and low moderate-income men and women and families in recovery from substance use disorder.

CLIENT POPULATION	
Does your organization have criteria/protocols in place that are used to assistance for this program or activity?:  If yes, are the criteria/protocols in writing?:  Yes  No	0

#### NARRATIVE - PUBLIC SERVICE ACTIVITY OR PROGRAM ONLY

Please provide a detailed description for the proposed <u>activity</u> (not the organization). This section should describe the use of funds, why the funds are needed and how the funds will ultimately benefit Dover low-moderate income individuals.

We are seeking grant funding to cover the cost of our custodial services. Salary for two part-time employees.

Please indicate who prepared the overall cost estimate for the activity. Heather Blumenfeld

#### NARRATIVE - PUBLIC FACILITY ACTIVITY OR PROJECT ONLY

Please provide the following information for the proposed <u>project</u> (not the organization):

Describe the nature of the project: operation costs

Describe how the project will ultimately benefit Dover low/moderate income individuals or Dover presumed benefit populations: By providing a clean, healthy and welcoming place for individuals to participate in recovery meetings and healthy activities.

**Proposed project completion date:** 5/2025

Provide a total project cost broken down by major phases of the project (purchase property, clearing & grading, foundation, building construction, etc.): Employee breakdown included

Note: Written estimates, <u>based upon the information provided above</u>, are required and must be submitted with this application. Estimates must be prepared by qualified individuals/companies. Please include three estimates.

PERFORMANCE OUTCOME MEASURES				
Provide the <u>outcomes</u> proposed & the <u>method of measurement</u> . You may list multiple outcomes.				
Outcome Measurement				
Example 1: Decrease in number of "latch-key kids" Example 2: Decreased dependence on emergency care facilities for non-emergency care of low/mod adults	Example 1: # of children who participate in afterschool program  Example 2: Increase in number of low/mod income residents that seek care from health program.			
Decrease in illness with a clean, sanitized building	Continual recovery meetings			
Clean safe places for children to wait-removing babysitting barrier for parents	Attendance steady/ regular meetings upmost importance			
Increase in number of community cookouts/ dinners	Increasing number of people having nourishing food in a safe environment			

#### **DESCRIPTION OF ORGANIZATION**

Please provide a description for the <u>organization or agency</u> that is undertaking the activity or project. The Triangle Club (TC), a leading center for addiction recovery programs, has been helping people stay sober and maintain various forms of recovery for 38 years. Established in 1984, the Triangle Club's mission is to promote the spiritual, physical, and mental health of people in recovery from addiction to alcohol and drugs, and to provide a safe place for those who acknowledge that staying substance-free is of primary importance. Within this safe, nurturing environment, substance misusers learn acceptance, self-love, coping strategies, and how the support of a community brings them hope for a new way of life.

#### **A**UDIT AND **E**VALUATION

Does your organization have an annual CPA audit or other financial statement? no

If yes, please submit most recent audit or financial statements as an attachment to this application.

Is your organization evaluated by outside agencies or programs? no

If yes, please note the agency/program and how often the evaluation occurs.

BOARD OF DIRECTORS			
Name	Residence (city/town)		
Rebecca Throop	Lee NH		
Marybeth Scholfield	Kittery ME		
Darren Ramsden	Barrington NH		
Ellen Arogonni	Rollinsford NH		
Jason Howard	Dover NH		
Samai Knight	Rye NH		
FX Bruton	Dover NH		
Alex Blumenfeld	Eliot ME		
Rebecca Balok Searles	Brookfield NH		

## **BUDGET: ACTIVITY or PROJECT**

Use box 1 or 2 below to provide a budget for the proposed activity or project. Include all proposed expenses. Note: Documentation must be kept that clearly tracks the use of the CDBG funds for the requested activities.

	Α	В	A + B
	Dover CDBG Funds Requested	Other Funding*	Total Proposed Budget
Office Supplies			
Utilities			
Repairs/Maintenance			
Travel			
Salaries (List relevant positions)			
Lead custodian	15,303.94		
Custodian	3269.33		
Other: workman's comp	223.72		
TOTAL PROPOSED BUDGET:	18,796.99		

2. Public Facilities				
	Α	В	A + B	
	Dover CDBG Funds	Other Funding*	Total Proposed	
	Requested	Other running	Budget	
Hard Costs Note: Federal wage rates may	apply for some projects. Ap	plicants are encouraged to obt	ain estimates that	
reflect Davis Bacon wage rates estimates.				
Construction				
Other (list)				
Total Hard Costs				
Soft Costs				
Acquisition				
Appraisals				
Design/Engineering				
Other(list):				
Total Soft Costs				

TOTAL PROPOSED BUDGET:		

\* Use the following table (*Activity or Project Funding Sources*) to identify other funding sources that will be used for this specific activity or project.

#### **ACTIVITY OR PROJECT FUNDING SOURCES**

**Other Funding Sources** - please indicate the source and amount of other funding committed, pending or proposed that will be used <u>for this activity or project</u>, if any. *Do not include Dover CDBG amount requested*.

Funding Source (Name(s) of funding source(s))		ed, Pending or d Amount (\$):	Total Amount (\$)	Explanation
	Committed:			
Federal:	Pending:			
	Proposed:			
	Committed:			
State:	Pending:			
	Proposed:			
	Committed:			
Local:	Pending:			
	Proposed:			
	Committed:			
Private:	Pending:			
	Proposed:			
	Committed:			
Portsmouth CDBG:	Pending:			
	Proposed:			
	Committed:			
Rochester CDBG:	Pending:			
	Proposed:			
	Committed:			
Other:	Pending:			
	Proposed:			
	Committed:			
Total:	Pending:			
	Proposed:			

**Organizational Commitment**: For public facility projects (building addition, new roof, replacement windows, etc.) – indicate the amount of funds that the organization will be contributing to the project.

Funding Source	Committed, Pending or Proposed	Explanation
(Name of Parent Organization)	Amount (\$)	

	Committed:		
	Pending:		
	Proposed:		
Total:			

## **BUDGET: ORGANIZATION**

Please provide a breakdown of your <u>organization's</u> overall annual budget. Please indicate the dates of your budget period, i.e. July 1 to June 30 or January 1 to December 31.

Budget Period: from Nov 1 to Oct 31	Current Year	Next Year (projected)
REVENUES		
Federal Funds		
State Funds		
Foundations/Private Contributions	63,200	75,000
United Way		
Fundraising or other income	22,000	25,000
Other (describe) Bingo/ Meeting room rentals	113,000	82,000
Community Dev. Block Grant (include anticipated request)	31,500	18,000
Total Revenue	229,700	200,000
EXPENSES		
Salaries	111,064	112,543
Fringe Benefits	17,313	17,819
Supplies (include printing/copying)	3900	4900
Travel	500	583
Training	600	400
Communications	2500	2900
Audit	8800	7500
Property Maintenance	20,300	35,300
Service Contracts		
Construction Supplies/Materials		
Other (describe)  Utilities 14000/16,100  Bldg security/ alarm 1,000/2500  Insurance 8000/ 8500  Interests/ dues/subscriptions 1600/2000  Misc 1200/1000	40.000	47.400
Depreciation 17000/17000	42,800	47,100
TOTAL EXPENSES	207177	212,045

NET (Income - Expenses)	22,523	12,045

## ORGANIZATION: SCHEDULE OF EXPENDITURES OF FEDERAL AWARDS

	Federal Grantor/Pass- Through Grantor/Program or Cluster Title	Federal CDFA Number	Pass-Through Entity's Identifying Number	Passed Through to Subrecipient	Total Federal Expenditures
U.S. Dept. of	[Agency Name]			\$	\$
Direct Program	[Program Name]				
Passed Through	[Entity Name]			\$	\$
	[Program Name]				
Total U.S. Dept. of	[Agency Name]			\$	\$
U.S. Dept. of	[Agency Name]			\$	\$
Direct Program	[Program Name]				
Passed Through	[Entity Name]			\$	\$
<u> </u>	[Program Name]				
Total U.S. Dept. of	[Agency Name]			\$	\$
U.S. Dept. of	[Agency Name]			\$	\$
Direct Program	[Program Name]				
Passed Through	[Entity Name]			\$	\$
	[Program Name]				
Total U.S. Dept. of	[Agency Name]			\$	\$
Total Expenditure of Federal Awards				\$	\$
NH Dept. of	[Agency Name]			\$	\$
	[Program Name]				
Total NH Dept. of	[Agency Name]			\$	\$
NH Dept. of	[Agency Name] [Program Name}			\$	\$
Total NH Dept. of	[Agency Name]			\$	\$
NH Dept. of	[Agency Name]			\$	\$

	[Program Name]		
Total NH Dept. of	[Agency Name]		\$ \$
Local Assistance:	[Agency Name]		\$ \$
	[Program Name]		
Total Local Assistance:	[Agency Name]		\$ \$
Total State and Local			\$ \$
Awards			
TOTAL FEDERAL, STATE, &			\$ \$
LOCAL ASSISTANCE			

I CERTIFY THAT THE INFORMATION CONTAINED IN THIS APPLICATION IS TRUE AND CORRECT AND THAT IT CONTAINS NO FALSIFICATIONS, MISREPRESENTATIONS, INTENTIONAL OMISSIONS, OR CONCEALMENT OF MATERIAL FACTS.

HEATHER K BLUMENFELD		11/13/23	
SIGNATURE		DATE	
HEATHER BLUMENFELD	Executive Director		
PRINTED NAME		TITLE	

#### FFATA Checklist (contracts \$30,000 and over)

The Federal Funding Accountability and Transparency Act (FFATA) require the Office of Management and Budget (OMB) to maintain a single, searchable website that contains information on all Federal spending awards. As part of this, the City of Dover's CDBG program requires all agencies that meet the following thresholds to report when the agencies:

- had a gross income, from all sources, over \$300,000 in the agency's previous tax year, and
- have been awarded \$30,000 and over.

Please check box, sign and date below and return form	if your agency <u>does not</u> meet the above thresholds. <b>L</b>
-------------------------------------------------------	--------------------------------------------------------------------

То	Be Filled Out By Dover CDBG Staff
Award title descriptive of the funding action	
CFDA program number for grant	14.218
Program source	CDBG
Amount of award	
	To Be Filled Out By Agency
Name of agency receiving award	
Address of the entity including:	
Place of performance including:	
Congressional district	
	1.
	2.
Total compensation and names of top five executives*	3.
executives	4.
	5.
DUNS number	
Central Contractors Registration (CCR) number**	
innually, <u>and</u> (2) Compensation information is negistration expires annually, grantees are required to the downward of the unique identifier used in reporting to FFA System (DUNS) Number. For subgrantees, Olympian in the unique identifier used in reporting to FFA System (DUNS) Number.	from the federal government, and those revenues are greater than \$25M not already available through reporting to the SEC. **Note: Because CCR and to update their CCR information annually.  ATA is the entity's Dun & Bradstreet (D&B) Data Universal Numbering MB has issued interim final guidance requiring such recipients to obtain the requested via the web at: http://fedgov.dnb.com/webform
Government. CCR collects, validates, stores,	ion, which is the primary registrant database for the U.S. Federal and disseminates data in support of agency acquisition missions. I become familiar with CCR is provided below./startregistration.aspx
Signature of Authorized Person	Date
Title	

# Janitor wages paid last 12 months 11/18/2022 - 11/3/2023

Mike Dorley	14,216.42	
TC share of FICA	1,087.52	
Sub total		15,303.94
Joe Keraghan	3,037.00	
TC share of FICA	232.33	
Sub total		3,269.33
Wages total		18,573.27
Workers comp	_	223.72
\$1.19 per \$100 TOTAL		18,796.99

### **APPLICATION: DOVER CDBG FY25**

APPLICANT INFORMATION				
Organization Community Action Partnership of Strafford County				
Name of Program or Project Weatherization Assistance Pro	gram			
Name of Executive Director Betsey Andrews Parker, CEO				
Mailing Address 577 Central Avenue, Suite 10, Dover, NH 03	820			
Physical Address 577 Central Avenue, Suite 10, Dover, NH 0	3820			
Contact Person Bob Arnold, Housing Development and Revitalization Director	<b>Phone</b> 603-435-2500 ext. 2350			
E-Mail barnold@straffordcap.org	Website www.straffordcap.org			
Please Identify the Type of Organization Applying for Funds	(Note: More than one may apply)			
X 501(c)(3) For-profit au Government	thorized under 570.201(o) Unit of			
Faith-based Organization Institution o	Higher Education			
Other (Explain):				
Tax ID # 02-0268636				
SAM UEI # Z3KKLWND4993	SAM Expiration Date 2/24/24			
ACTIVITY or PROJECT INFORMATION				
ACTIVITY OR PRO	JECT INFORMATION			
Amount of Dover CDBG funds requested for activity/project: \$ 25,000				
Provide a <u>very brief</u> summary of the <u>activity</u> or <u>project</u> for which the funds are requested. Keep responses to one or two sentences (i.e. After School Care for K-4 <sup>th</sup> grade students. Repair of homeless shelter roof.) Funds will be used to supplement the Weatherization Assistance Program for Dover residents experiencing economic hardship.				
PROJECT LOCATION				
Location(s) where services will be provided or physical improvements will be made. Dover, NH				

Beneficiaries
Beneficiary type: (e.g. Homeless Individuals, Low-Income Households, etc.) Low-Income Households
Beneficiaries:
For <u>FY 2025</u> (7/1/2024 – 6/30/2025) please provide the <i>estimated</i> number of unduplicated Dover beneficiaries that will benefit from this CDBG funded activity or project, not necessarily your entire client population (Note: these numbers will be monitored during the funding year): 15
For FY 2023 (7/1/2022 – 6/30/2023) please provide the number of unduplicated Dover beneficiaries that benefited from this activity or program, not necessarily your entire client population: 29
Were Dover CDBG funds used to fund this activity or project in FY 2024 (7/1/2023 – 6/30/2024): Yes, we served 20 Dover residents.
If so, how much? \$25,000.00

	CLIENT POPULATION				
Does your organization have criteria/protocols in assistance for this program or activity?:X	-	nat are used to determine when clients will or will not rece No	ive		
If yes, are the criteria/protocols in writing?:	_XYes	s No			

#### NARRATIVE - PUBLIC SERVICE ACTIVITY OR PROGRAM ONLY

Please provide a detailed description for the proposed <u>activity</u> (not the organization). This section should describe the use of funds, why the funds are needed and how the funds will ultimately benefit Dover low-moderate income individuals.

The Weatherization Assistance Program (WAP) reduces energy costs for low-income households by increasing the energy efficiency of their homes while ensuring their health and safety. Through this project, we aim to serve low-income households in the City of Dover. Our target population are individuals and families most at-risk for high energy costs who do not have the means to make cost-effective energy conservation improvements to their homes. WAP collaborates with the electric and natural gas utilities' energy efficiency programs to enhance the weatherization services provided to low-income households.

The weatherization process begins with an energy audit of the home by a certified energy auditor and includes inspecting and testing of the home and its appliances to determine if improvements can be made to save money on electric and fuel expenses. If improvements are found to be cost-effective, an installation crew performs insulation, air sealing and mechanical improvements which will reduce household energy expenditures and increase comfort, safety and health of the home's occupants.

Activities include using tests and procedures developed with or approved by Eversource, Unitil and the U.S. Department of Energy to determine the combination of appropriate measures such as blower door testing, combustion testing, CO testing, gas leak testing, and/or ventilation and moisture testing of the building envelope. Weatherization and life safety measures may include:

- Insulation
- Furnace repair or replacement
- Window and door repair or replacement
- Low-flow faucets and shower heads
- Water heater improvements
- Air sealing
- Weatherstripping

- Pipe insulation
- Refrigerator replacement
- LED lighting conversion
- Mechanical ventilation as required by ASHRAE 62.2 (2016)
- Smoke and CO detectors with 10-year battery life
- Incidental repairs as outlined in the NH Weatherization Field Guide, 2019 Edition
- Other Health and Safety measures as outlined in the NH Weatherization Field Guide,
   2019 Edition

CDBG funding for WAP benefits Dover residents with low or very low incomes in several ways, including:

- 1. Allowing CAPSC to make improvements to building systems and structures (e.g. health and safety issues and incidental repairs) that cannot be performed using other funding sources but must be repaired for the site to be eligible for Weatherization funding.
- 2. Allowing Dover projects to comply with the leveraging requirements mandated by Weatherization funding.
- 3. Addressing emergency issues not requiring whole-home Weatherization.
- 4. Allowing CAPSC to provide assistance during times of the year when other funding sources are not available.
- 5. Increasing affordable housing stock in Dover by reducing the operational costs of housing for low-income families.
- 6. Effectively leveraging approximately \$2 for each dollar invested by the City of Dover from other funding sources.

Due to funding limitations, there is currently a higher demand for Weatherization services than can be met. CDBG funding helps supplement the federal and state funds for Weatherization, allowing CAPSC to serve more homes.

#### NARRATIVE - PUBLIC FACILITY ACTIVITY OR PROJECT ONLY

Please provide the following information for the proposed project (not the organization):

Describe the nature of the project:

Describe how the project will ultimately benefit Dover low/moderate income individuals or Dover presumed benefit populations :

Proposed project starting date:

Proposed project completion date:

Provide a total project cost broken down by major phases of the project (purchase property, clearing & grading, foundation, building construction, etc.):

Note: Written estimates, <u>based upon the information provided above</u>, are required and must be submitted with this application. Estimates must be prepared by qualified individuals/companies. Please include three estimates.

PERFORMANCE OUTCOME MEASURES			
Provide the <u>outcomes</u> proposed & the <u>method of measurement</u> . You may list multiple outcomes.			
Outcome Measurement			
Example 1: Decrease in number of "latch-key kids" Example 2: Decreased dependence on emergency care facilities for non-emergency care of low/mod adults	Example 1: # of children who participate in afterschool program  Example 2: Increase in number of low/mod income residents that seek care from health program.		
1. Improve the financial position of clients by improving the energy efficiency of their homes.	1. Savings-to-investment ratios based on Department of Energy home energy modeling.		
2. Decrease the number of homes with safety concerns.	2. # of homes audited and weatherized		
3. Increase affordable housing stock in Dover.	3. # of individuals/families remaining in their homes.		

#### **DESCRIPTION OF ORGANIZATION**

#### Please provide a description for the organization or agency that is undertaking the activity or project.

At Community Action Partnership of Strafford County (CAPSC), we strongly believe no one should go without having their basic needs met. As the leading anti-poverty agency in Strafford County, we strive to empower individuals and families to achieve self-sufficiency by opening the doors to resources and opportunities that offer a hand up, not a handout. When we achieve this goal, we reduce the impact of poverty and build a stronger community.

Our mission at CAPSC is to reduce barriers to help clients improve their economic stability and well-being through education, advocacy, and partnerships. In accordance with its mission, CAPSC offers over 60+ coordinated programs designed to have a measurable impact on poverty and health status among our community's most vulnerable residents, specifically children under the age of six, people with disabilities, seniors and those experiencing low incomes. Programs include nutrition, housing, fuel and electric assistance, weatherization, parent and child education, childcare, and transportation, all of which are locally defined, planned and managed in partnership with other community agencies. All programs are designed to increase self-sufficiency and help clients become socially and financially independent. CAPSC's goal is to interrupt the cycle of poverty and empower children, working families and seniors to live more secure, stable and healthier lives.

CAPSC is governed by a volunteer Board of Directors, one-third of whom are consumers of services. We have nearly 150 employees and a nearly \$20 million operating budget which includes federal, state, and local funds in addition to foundation and United Way grants, fees for service, and individual and corporate donations.

CAPSC helps individuals to meet basic needs like housing, heat, food, transportation, childcare, and more. In 2022-2023, CAPSC served over 18,000 households and provided over \$33 million in goods and services to Strafford County residents, thereby reducing the burden on other County and community services and changing countless lives for the better. Some of what the programs at CAPSC were able to accomplish includes:

- Paying nearly \$20 million in emergency rental assistance to landlords and utility companies to help 5,332 households avoid eviction and utility disconnections.
- Providing 2,265 safe, accessible rides for seniors
- Providing 5,699 households with fuel assistance, valued at over \$4.5 million.
- Providing 33,359 free summer meals to children experiencing food insecurity.
- Weatherizing 349 homes.
- Providing 289 children and their families with services through our Early Childhood Education programs.

Together, these programs provide a holistic approach to self-sufficiency, and offer clients the resources needed to move out of poverty.

#### **AUDIT AND EVALUATION**

Does your organization have an annual CPA audit or other financial statement? Yes

If yes, please submit most recent audit or financial statements as an attachment to this application. Attached

Is your organization evaluated by outside agencies or programs? Yes

### If yes, please note the agency/program and how often the evaluation occurs.

CAPSC is evaluated by the Region One Office of Head Start; Department of Health and Human Services; NH Office of Strategic Initiatives (OSI); Eversource; Unitil; and the United Way for program and financial performance. Evaluations occur annually at minimum. The Weatherization Program is evaluated annually to ensure the program is following all federal guidelines. Each Weatherization job is audited to ensure all Weatherization measures are done correctly. The most recent Weatherization audit occurred in June, 2023.

BOARD OF DIRECTORS			
Name	Residence (city/town)		
Terry Jarvis	New Durham, NH		
Jean Miccolo	Rochester, NH		
Alison Dorow	Barrington, NH		
Alan Brown	Rochester, NH		
Anthony Carr	Dover, NH		
Leah Crouser	Dover, NH		
Hope Morrow Flynn	Portsmouth, NH		
Maureen Staples	Dover, NH		
Captain Andrew Swanberry	Rochester, NH		
Mark Toussaint	Rochester, NH		
Robert Harrington	Dover, NH		
Robert Warach	Dover, NH		
Ian Oneail	Raymond, NH		
Sarah Kuhl	Dover, NH		
Christine McCluskey	Farmington, NH		
Katrin Kasper	Lee, NH		
James Rathbun	Farmington, NH		
Nicki Gearwar	Dover, NH		

### **BUDGET: ACTIVITY or PROJECT -**

Use box 1 or 2 below to provide a budget for the proposed activity or project. Include all proposed expenses. Note: Documentation must be kept that clearly tracks the use of the CDBG funds for the requested activities.

1. Public Services				
	A	В	A + B	
	Dover CDBG Funds	Other Funding*	Total Proposed	
	Requested	Other Funding	Budget	
Office Supplies		\$2,400	\$2,400	
Utilities				
Repairs/Maintenance		\$3,200	\$3,200	
Travel		\$5,400	\$5,400	
Salaries (List relevant positions)				
Director		\$32,000	\$32,000	
Auditor 1		\$45,000	\$45,000	
Inspector		\$54,000	\$54,000	
Admin Support		\$16,000	\$16,000	
Other: Direct Client Support	\$25,000	\$1,519,304	\$1,544,304	
Office Expense		\$18,833	\$18,833	
Training and Technical Assistance		\$36,239	\$36,239	
Tools and Equipment		\$3,500	\$3,500	
TOTAL PROPOSED BUDGET:	\$25,000	\$1,735,876	\$1,760,876	

2. <u>Public <b>Facilities</b></u>					
	А	В	A + B		
	Dover CDBG Funds Requested	Other Funding*	Total Proposed Budget		
Hard Costs Note: Federal wage rates may	apply for some projects. Ap	plicants are encouraged to obt	ain estimates that		
reflect Davis Bacon wage rates estimates.					
Construction					
Other (list)					
Total Hard Costs					
Soft Costs					
Acquisition					
Appraisals					
Design/Engineering					
Other(list):					
Total Soft Costs					
TOTAL PROPOSED BUDGET:					

<sup>\*</sup> Use the following table (*Activity or Project Funding Sources*) to identify other funding sources that will be used for this specific activity or project.

#### **ACTIVITY OR PROJECT FUNDING SOURCES -**

**Other Funding Sources** - please indicate the source and amount of other funding committed, pending or proposed that will be used *for this activity or project*.. *Do not include Dover CDBG amount requested*.

Funding Source (Name(s) of funding source(s))	Committed, Pending or Proposed Amount (\$):		Total Amount (\$)	Explanation
Federal:	Committed: Pending: Proposed:	\$560,876.00	\$160,000 DOE WAP, DOE-BIL and DOE-BWP Total \$560,876.00	\$160,000 DOE \$248,876 DOE-BIL \$152,000 DOE-BWP
State:	Committed: Pending: Proposed:	\$250,000 \$850,000	\$1,100,000.00	Sourced from Eversource, Until and NHEC
Local:	Committed: Pending: Proposed:			
Private:	Committed: Pending: Proposed:			
Portsmouth CDBG:	Committed: Pending: Proposed:			
Rochester CDBG:	Committed: Pending: Proposed:	\$75,000	\$75,000	\$75,000.00
Other:	Committed: Pending: Proposed:			
Total:	Committed: Pending: Proposed:	\$810,876 \$925,000 \$1,735,876		Combined Wx Sources

**Organizational Commitment**: For *public facility projects* (building addition, new roof, replacement windows, etc.) – indicate the amount of funds that the organization will be contributing to the project.

Funding Source (Name of Parent Organization)	Committed, Pending or Proposed Amount (\$)		Explanation
	Committed:		
	Pending:		
	Proposed:		

Tatal.		
Total:		

### **BUDGET: ORGANIZATION –**

Please provide a breakdown of your <u>organization's</u> overall annual budget. Please indicate the dates of your budget period, i.e. July 1 to June 30 or January 1 to December 31.

Budget Period: from January 1 to December 31	Current Year	Next Year (projected)
REVENUES		
Federal Funds	\$17,601,251.62	\$14,076,457.56
State Funds		
Foundations/Private Contributions	Included w/ Fundraising	Included w/ fundraising
United Way	\$30,000.00	\$30,000.00
Fundraising or other income	\$435,785.50	\$602,700.43
Other (describe) In-Kind Donations, Fees for Service, Interest Income	\$1,512,256.68	\$2,314,291.94
Community Dev. Block Grant (include anticipated request)	\$25,000	\$25,000
TOTAL REVENUE	\$19,604,293.80	\$17,048,449.93
EXPENSES		
Salaries	\$5,156,666.76	\$6,700,568.50
Payroll Taxes	\$398,090.94	\$278,786.24
Employee benefits	\$472,712.70	\$557,254.33
Retirement	\$49,344.58	\$43,272.66
Direct Client Assistance	\$9,048,739.76	\$5,340,627.09
In-Kind	\$1,337,886.68	\$1,600,761.33
Professional Fees	\$500,549.13	\$254,186.76
Supplies	\$426,647.77	\$838,078.22
Occupancy	\$824,035.08	\$365,250.08
Repairs and Maintenance	\$23,945.69	\$99,689.75
Insurance	\$84,324.80	\$104,002.72
Training and Conferences	\$114,122.01	\$215,315.40
Depreciation	\$180,000.00	\$244,140.00
Travel and Transportation	\$74,400.42	\$66,388.25
Printing and Postage	\$16,265.00	\$20,166.00
Equipment	\$51,379.00	\$29,711.00
Interest Expense	\$23,318.59	\$18,835.90
Other Program Support	\$816,931.88	\$261,441.89
TOTAL EXPENSES	\$19,599,360.79	\$17,038,476.11
NET (Income - Expenses)	\$4,933.01	\$9,973.82

ORGANIZATION: SCHEDULE OF EXPENDITURES OF FEDERAL AWARDS – Please see next page

	Federal Grantor/Pass- Through Grantor/Program or Cluster Title	Federal CDFA Number	Pass-Through Entity's Identifying Number	Passed Through to Subrecipient	Total Federal Expenditures
	[A]				
U.S. Dept. of	[Agency Name]			\$	\$
Direct Program	[Program Name]				
Passed Through	[Entity Name]			\$	\$
	[Program Name]			\$	
Total U.S. Dept. of	[Agency Name]			\$	\$
U.S. Dept. of	[Agency Name]			\$	\$
Direct Program	[Program Name]				
Passed Through	[Entity Name]			\$	\$
r assea riii aagii	[Program Name]				
Total U.S. Dept. of	[Agency Name]			\$	\$
U.S. Dept. of	[Agency Name]			\$	\$
Direct Program	[Program Name]				
Passed Through	[Entity Name]			\$	\$
5	[Program Name]				
Total U.S. Dept. of	[Agency Name]			\$	\$
Total Expenditure of Federal Awards				\$	\$
NH Dept. of	[Agency Name]			\$	\$
Wil Bept. of	[Program Name]			7	, , , , , , , , , , , , , , , , , , ,
Total NH Dept. of	[Agency Name]			\$	\$
NH Dept. of	[Agency Name]			\$	\$
	[Program Name]				
Total NH Dept. of	[Agency Name]			\$	\$
NH Dept. of	[Agency Name]			\$	\$
	[Program Name]				
Total NH Dept. of	[Agency Name]			\$	\$
Local Assistance:	[Agency Name]			\$	\$
Local Abbiguation.	[Program Name]	+		7	7
Total Local Assistance:	[Agency Name]			\$	\$
Total State and Local Awards				\$	\$
TOTAL FEDERAL 27-17- 2					
TOTAL FEDERAL, STATE, & LOCAL ASSISTANCE				\$	\$

#### COMMUNITY ACTION PARTNERSHIP OF STRAFFORD COUNTY

#### SCHEDULE OF EXPENDITURES OF FEDERAL AWARDS FOR THE YEAR ENDED DECEMBER 31, 2022

FEDERAL GRANTOR/ PASS-THROUGH GRANTOR/PROGRAM TITLE	ASSISTANCE LISTING NUMBER	PASS-THROUGH <u>GRANTOR'S NAME</u>	GRANTOR'S NUMBER		DERAL NDITURES	
U.S. Department of Agriculture Child and Adult Care Food Program	10,558	State of New Hampshire Department of Education	4300-ZZZ		\$	88,020
Child Nutrition Cluster Summer Food Service Program for Children National School Lunch Program	10.559 10.555	State of New Hampshire Department of Education State of New Hampshire Department of Education	4300-ZZZ At-Risk After School Care Centers	\$ 130,720 71,833		202,553
Food Distribution Cluster Emergency Food Assistance Program Emergency Food Assistance Program (Food Commodities)	10.569 10.569	Belknap-Merrimack Community Action Partnership Belknap-Merrimack Community Action Partnership	None None	4,500 968,268	***************************************	972,768
Total U.S. Department of Agriculture					\$	1,263,341
U.S. Department of Housing and Urban Development Supportive Housing for the Elderly	14,157	Dover Housing Authority	Dover Housing Authority		\$	29,936
Community Development Block Grants / Entitlement Grants	14.228	Strafford County, NH CDFA	20-409-CDPS-CV			259,235
CDBG Entitlement Grants Cluster Community Development Block Grants / Entitlement Grants Community Development Block Grants / Entitlement Grants	14.218 14.218	City of Dover, New Hampshire City of Rochester, New Hampshire	City of Dover City of Rochester	23,067 71,048		94,115
CV-Emergency Solutions Grant Program	14.231	State of New Hampshire Department of Health and Human Services	05-95-42-423010-7927			91,134
Continuum of Care Continuum of Care	14.267 14.267	State of New Hampshire Department of Health and Human Services State of New Hampshire Department of Health and Human Services		107,230 174,283		281,513
Supportive Housing Program	14.235	State of New Hampshire Department of Health and Human Services	010-092-7176-102-0415			20,670
Total U.S. Department of Housing and Urban Development					\$	776,603
U.S Department of Homeland Security Emergency Food and Shelter National Program	97.024	United Way	593800-035		\$	6,559
Total U.S. Department of Homeland Security					\$	6,559
U.S. Department of Energy Weatherization Assistance for Low-Income Persons	81.042	State of New Hampshire Governor's Office of Energy & Community Services	01-02-02-024010-7706-074-500587		\$	234,713
Total U.S. Department of Energy					\$	234,713
U.S. Department of the Treasury Emergency Rental Assistance Program Emergency Rental Assistance Program Total U.S. Department of the Treasury	21.023 21.023	State of New Hampshire, NHHFA State of New Hampshire, NHHFA	Administration	30,468,126 223,074		0,691,200 0,691,200
					<del>y</del> 30	2,001,200

#### COMMUNITY ACTION PARTNERSHIP OF STRAFFORD COUNTY

#### SCHEDULE OF EXPENDITURES OF FEDERAL AWARDS FOR THE YEAR ENDED DECEMBER 31, 2022

FEDERAL GRANTOR/ PASS-THROUGH GRANTOR/PROGRAM TITLE	ASSISTANCE LISTING NUMBER	PASS-THROUGH GRANTOR'S NAME	GRANTOR'S NUMBER		DERAL IDITURES
U.S. Department of Health & Human Services Aging Cluster Special Programs for the Aging - Title III, Part B Special Programs for the Aging - Title III, Part B	93.044 93.044	State of New Hampshire Division of Elderly and Adult Services State of New Hampshire Department of Health and Human Services, NTS	010-048-7872-512-0352 05-95-48-48010-78720000-512-500352	2,433 37,350	\$ 39,783
Maternal, Infant, Early Childhood Homevisiting Program	93.870	State of New Hampshire Department of Health and Human Services, DPH, BPHCS, Maternal & Health Section	05-95-90-902010-5896		253,955
Promoting Safe and Stable Families	93.556	State of New Hampshire, DHHS, Division for Children, Youth and Families	05-095-042-421010-29730000-102-500734-42107306		50,233
Temporary Assistance for Needy Families	93.558	State of New Hampshire, DHHS, Division for Children, Youth and Families	05-095-045-450010-61460000-502-500891-42106603		88,610
Low-Income Home Energy Assistance ARPA-Low-Income Home Energy Assistance Low-Income Home Energy Assistance	93.568 93.568 93.568	State of New Hampshire Governor's Office of Energy & Planning State of New Hampshire Governor's Office of Energy & Planning State of New Hampshire Governor's Office of Energy & Planning	01-02-02-024010-77050000-074-500587 01-02-02-024010-77050000-074-500587 01-02-02-024010-77050000-074-500587	1,218,388 2,812,510 396,103	4,427,001
Community Services Block Grant CV-Community Services Block Grant	93.569 93.569	State of New Hampshire, DHHS, DFA State of New Hampshire, DHHS, DFA	010-045-7148-093-0415 G-19B1NHCOSR	408,788 120,513	529,301
CCDF Cluster ARPA - Child Care and Development Block Grant	93.575	State of New Hampshire, DHHS	177200		99,483
Head Start Cluster Head Start Early Head Start	93.600 93.600	Direct Funding Direct Funding	01CH01149601 & 602, 01HP00025002 01CH01149601C3, 01HE00051501C6	1,968,681 1,574,807	3,543,488
Maternal and Child Health Services Block Grant to States Stephanie Tubbs Jones Child Welfare Program Social Services Block Grant	93.994 93.645 93.667	State of New Hampshire, DHHS, Division for Children, Youth and Families State of New Hampshire, DHHS, Division for Children, Youth and Families State of New Hampshire, DHHS, Division for Children, Youth and Families	05-095-090-51900000-102-500731-90004009 05-095-042-421010-29680000-102-500734-42106802 05-095-042-421010-29660000-102-500734-42106603		13,398 1,987 188,424
Total U.S. Department of Health & Human Services					\$ 9,235,663
TOTAL					\$ 42,208,079

MISREPRESENTATIONS, INTENTIONAL OMISSIONS, OR CONCEALMENT OF	MATERIAL FACTS.
911 1)	
/ Har	11/17/23
SIGNATURE	DATE
BETSEY ANDREWS PARKER	CHIEF EXECUTIVE OFFICER
PRINTED NAME	TITLE

I CERTIFY THAT THE INFORMATION CONTAINED IN THIS APPLICATION IS TRUE AND CORRECT AND THAT IT CONTAINS NO FALSIFICATIONS,

#### FFATA Checklist (contracts \$30,000 and over)

The Federal Funding Accountability and Transparency Act (FFATA) require the Office of Management and Budget (OMB) to maintain a single, searchable website that contains information on all Federal spending awards. As part of this, the City of Dover's CDBG program requires all agencies that meet the following thresholds to report when the agencies:

- had a gross income, from all sources, over \$300,000 in the agency's previous tax year, and
- have been awarded \$30,000 and over.

Please check box, sign and date below and return form if	vour agency does not meet the above thresholds.

То	Be Filled Out By Dover CDBG Staff
Award title descriptive of the funding	
CFDA program number for grant	14.218
Program source	CDBG
Amount of award	
	To Be Filled Out By Agency
Name of agency receiving award	
Address of the entity including:	
Place of performance including:	
Congressional district	
	1.
	2.
Total compensation and names of top five executives*	3.
executives	4.
	5.
DUNS number	
Central Contractors Registration (CCR) number**	
nnually, <u>and</u> (2) Compensation information is n gistration expires annually, grantees are require fow do you get a DUNS number? he unique identifier used in reporting to FFA ystem (DUNS) Number. For subgrantees, Ol valid DUNS number. <u>DUNS numbers may be</u> What is a CCR and how do you register? CR stands for Central Contractor Registratio overnment. CCR collects, validates, stores,	from the federal government, and those revenues are greater than \$25M tot already available through reporting to the SEC. **Note: Because CCR and to update their CCR information annually.  ATA is the entity's Dun & Bradstreet (D&B) Data Universal Numbering MB has issued interim final guidance requiring such recipients to obtain the requested via the web at: http://fedgov.dnb.com/webform  ion, which is the primary registrant database for the U.S. Federal and disseminates data in support of agency acquisition missions. I become familiar with CCR is provided below.
egistration information: http://www.ccr.gov/ Signature of Authorized Person	
Title	<del></del>

CONSOLIDATED FINANCIAL STATEMENTS
FOR THE YEARS ENDED
DECEMBER 31, 2022 AND 2021
AND
INDEPENDENT AUDITORS' REPORTS AND REPORTS ON
COMPLIANCE AND INTERNAL CONTROL

### CONSOLIDATED FINANCIAL STATEMENTS FOR THE YEARS ENDED DECEMBER 31, 2022 AND 2021

### **TABLE OF CONTENTS**

	Page(s)
Independent Auditors' Report	1 - 3
Financial Statements:	
Consolidated Statements of Financial Position	4
Consolidated Statements of Activities	5 - 6
Consolidated Statements of Functional Expenses	7 - 8
Consolidated Statements of Cash Flows	9
Consolidated Notes to Financial Statements	10 - 23
Supplementary Information:	
Consolidating Statement of Financial Position	24
Consolidating Statement of Activities	25
Schedule of Expenditures of Federal Awards	26 - 27
Notes to Schedule of Expenditures of Federal Awards	28
Independent Auditors' Report on Internal Control Over Financial Reporting and on Compliance and Other Matters Based on an Audit of Financial Statements Performed in Accordance with Government Auditing Standards	29 - 30
Independent Auditors' Report on Compliance for Each Major Program and on Internal Control Over Compliance Required by the Uniform Guidance	31 - 33
Schedule of Findings and Questioned Costs	34



#### INDEPENDENT AUDITORS' REPORT

To the Board of Directors Community Action Partnership of Strafford County and Affiliate

### Report on the Audit of the Financial Statements Opinion

We have audited the accompanying consolidated financial statements of Community Action Partnership of Strafford County (a New Hampshire nonprofit organization) and Affiliate, which comprise the consolidated statements of financial position as of December 31, 2022 and 2021, and the related consolidated statements of activities, functional expenses, and cash flows for the years then ended, and the related notes to the consolidated financial statements.

In our opinion, the consolidated financial statements present fairly, in all material respects, the financial position of Community Action Partnership of Strafford County and Affiliate as of December 31, 2022 and 2021, and the changes in its net assets and its cash flows for the years then ended in accordance with accounting principles generally accepted in the United States of America.

### **Basis for Opinion**

We conducted our audit in accordance with auditing standards generally accepted in the United States of America and the standards applicable to financial audits contained in *Government Auditing Standards*, issued by the Comptroller General of the United States. Our responsibilities under those standards are further described in the Auditors' Responsibilities for the Audit of the Financial Statements section of our report. We are required to be independent of Community Action Partnership of Strafford County and Affiliate and to meet our other ethical responsibilities, in accordance with the relevant ethical requirements relating to our audit. We believe that the audit evidence we have obtained is sufficient and appropriate to provide a basis for our audit opinions.

#### Responsibilities of Management for the Financial Statements

Management is responsible for the preparation and fair presentation of the consolidated financial statements in accordance with accounting principles generally accepted in the United States of America, and for the design, implementation, and maintenance of internal control relevant to the preparation and fair presentation of consolidated financial statements that are free from material misstatement, whether due to fraud or error.

In preparing the financial statements, management is required to evaluate whether there are conditions or events, considered in the aggregate, that raise substantial doubt about Community Action Partnership of Strafford County and Affiliate's ability to continue as a going concern within one year after the date that the consolidated financial statements are available to be issued.

### Auditors' Responsibilities for the Audit of the Financial Statements

Our objectives are to obtain reasonable assurance about whether the consolidated financial statements as a whole are free from material misstatement, whether due to fraud or error, and to issue an auditors' report that includes our opinion. Reasonable assurance is a high level of assurance but is not absolute assurance and therefore is not a guarantee that an audit conducted in accordance with generally accepted auditing standards and *Government Auditing Standards* will always detect a material misstatement when it exists. The risk of not detecting a material misstatement resulting from fraud is higher than for one resulting from error, as fraud may involve collusion, forgery, intentional omissions, misrepresentations, or the override of internal control. Misstatements are considered material if there is a substantial likelihood that, individually or in the aggregate, they would influence the judgment made by a reasonable user based on the consolidated financial statements.

In performing an audit in accordance with generally accepted auditing standards and *Government Auditing Standards*, we:

- Exercise professional judgment and maintain professional skepticism throughout the audit.
- Identify and assess the risks of material misstatement of the consolidated financial statements, whether due to fraud or error, and design and perform audit procedures responsive to those risks. Such procedures include examining, on a test basis, evidence regarding the amounts and disclosures in the consolidated financial statements.
- Obtain an understanding of internal control relevant to the audit in order to design audit
  procedures that are appropriate in the circumstances, but not for the purpose of expressing an
  opinion on the effectiveness of Community Action Partnership of Strafford County and Affiliate's
  internal control. Accordingly, no such opinion is expressed.
- Evaluate the appropriateness of accounting policies used and the reasonableness of significant accounting estimates made by management, as well as evaluate the overall presentation of the consolidated financial statements.
- Conclude whether, in our judgment, there are conditions or events, considered in the aggregate, that raise substantial doubt about Community Action Partnership of Strafford County and Affiliate's ability to continue as a going concern for a reasonable period of time.

We are required to communicate with those charged with governance regarding, among other matters, the planned scope and timing of the audit, significant audit findings, and certain internal control-related matters that we identified during the audit.

### Supplementary Information

Our audit was conducted for the purpose of forming an opinion on the consolidated financial statements as a whole. The accompanying schedule of expenditures of federal awards, as required by Title 2 U.S. Code of Federal Regulations Part 200, Uniform Administrative Requirements, Cost Principles, and Audit Requirements for Federal Awards, is presented for purposes of additional analysis and is not a required part of the consolidated financial statements. Such information is the responsibility of management and was derived from and relates directly to the underlying accounting and other records used to prepare the consolidated financial statements. The information has been subjected to the auditing procedures applied in the audit of the consolidated financial statements and certain additional procedures, including comparing and reconciling such information directly to the underlying accounting and other records used to prepare the consolidated financial statements or to the consolidated financial statements themselves, and other additional procedures in accordance with auditing standards generally accepted in the United States of America. In our opinion, the schedule of expenditures of federal awards is fairly stated, in all material respects, in relation to the consolidated financial statements as a whole.

### Other Reporting Required by Government Auditing Standards

In accordance with *Government Auditing Standards*, we have also issued our report dated June 15, 2023, on our consideration of Community Action Partnership of Strafford County's internal control over financial reporting and on our tests of its compliance with certain provisions of laws, regulations, contracts, and grant agreements and other matters. The purpose of that report is solely to describe the scope of our testing of internal control over financial reporting and compliance and the results of that testing, and not to provide an opinion on the effectiveness of Community Action Partnership of Strafford County's internal control over financial reporting or on compliance. That report is an integral part of an audit performed in accordance with *Government Auditing Standards* in considering Community Action Partnership of Strafford County's internal control over financial reporting and compliance.

Dover, New Hampshire June 15, 2023

bloom, McDonnella Roberts Professional association

### CONSOLIDATED STATEMENTS OF FINANCIAL POSITION <u>DECEMBER 31, 2022 AND 2021</u>

### **ASSETS**

		<u>2022</u>		<u>2021</u>
CURRENT ASSETS				
Cash and cash equivalents	\$	1,355,108	\$	1,550,537
Accounts receivable		2,556,852		2,130,211
Contributions receivable		50,000		12,600
Inventory		501,752		511,532
Prepaid expenses		52,046		36,666
Other current assets				1,334
Current portion of right of use asset		65,513		
Total current assets		4,581,271	_	4,242,880
NONCURRENT ASSETS				
Restricted cash		29,455		18,991
Security deposits		8,427		8,469
Property, net of accumulated depreciation		5,804,619		6,110,022
Other noncurrent assets		25,503		25,503
Right of use asset, less current portion shown above	_	81,312		<u>-</u>
Total noncurrent assets	_	5,949,316	_	6,162,985
TOTAL ASSETS	\$	10,530,587	\$	10,405,865
LIABILITIES AND NET ASSETS				
LIABILITIES AND NET ASSETS				
CURRENT LIABILITIES				
Current portion of long term debt	\$	95,690	\$	134,868
Accounts payable		445,958		921,039
Accrued payroll and related taxes		129,018		136,247
Accrued compensated absences		205,528		145,234
Refundable advances		1,581,774		950,865
Other current liabilities		73,462		, <u>-</u>
Current portion of right of use liability		65,513		-
		2.506.042		2 200 252
Total current liabilities	_	2,596,943		2,288,253
NONCURRENT LIABILITIES				
Long term debt, less current portion shown above		2,908,484		3,221,845
Security deposits		3,201		3,201
Right of use liability, less current portion shown above		81,312		<u>-</u>
Total noncurrent liabilities		2,992,997	_	3,225,046
Total liabilities	_	5,589,940	_	5,513,299
NET ASSETS				
Without donor restrictions		4,634,862		4,533,937
With donor restrictions		305,785		358,629
WITH COTOL ICSUICTOLS	_	000,700		000,029
Total net assets		4,940,647		4,892,566
TOTAL LIABILITIES AND NET ASSETS	\$	10,530,587	\$	10,405,865

## CONSOLIDATED STATEMENT OF ACTIVITIES FOR THE YEAR ENDED DECEMBER 31, 2022

	Without Donor Restrictions	With Donor Restrictions	Total
CHANGE IN NET ASSETS			
REVENUES AND OTHER SUPPORT			
Grant revenue	\$ 42,329,510	\$ -	\$ 42,329,510
Fees for service	1,976,344	Ψ -	1,976,344
Rent revenue	58,600	_	58,600
Public support	514,628	113,717	628,345
In-kind donations	988,080	-	988,080
Interest	402	_	402
Fundraising	167,764	_	167,764
Other revenue	1,216	_	1,216
Gain on disposal of property	27,491	_	27,491
Call of disposal of property	21,401		27,401
Total revenues and other support	46,064,035	113,717	46,177,752
NET ASSETS RELEASED FROM			
RESTRICTIONS	166,561	(166,561)	
Total revenues, other support, and net			
assets released from restrictions	46,230,596	(52,844)	46,177,752
EXPENSES			
Program services			
Child services	5 120 775		E 120 77E
	5,120,775	-	5,120,775
Community services	2,123,402	-	2,123,402
Energy assistance	4,158,324	-	4,158,324
Housing	31,536,296	-	31,536,296
Weatherization	1,791,979	<del>-</del>	1,791,979
Total program services	44,730,776	-	44,730,776
Supporting activities			
Management and general	1,179,649	_	1,179,649
Fundraising	219,246	_	219,246
T diffactioning	210,210		210,240
Total expenses	46,129,671	<del>-</del>	46,129,671
CHANGE IN NET ASSETS	100,925	(52,844)	48,081
NET ASSETS, BEGINNING OF YEAR	4,533,937	358,629	4,892,566
NET ASSETS, END OF YEAR	\$ 4,634,862	\$ 305,785	\$ 4,940,647

**See Notes to Financial Statements** 

## CONSOLIDATED STATEMENT OF ACTIVITIES FOR THE YEAR ENDED DECEMBER 31, 2021

	Without Donor Restrictions	With Donor Restrictions	<u>Total</u>
CHANGES IN UNRESTRICTED NET ASSETS REVENUES AND OTHER SUPPORT			
Grant revenue	\$ 19,989,740	\$ -	\$ 19,989,740
Fees for service	2,576,520	-	2,576,520
Rent revenue	51,351	_	51,351
Public support	352,142	358,629	710,771
In-kind donations	898,056	-	898,056
Interest	635	-	635
Fundraising	20,050	-	20,050
Other revenue	725,966	-	725,966
Loss on disposal of property	(51,681)	<del>-</del>	(51,681)
Total revenues and other support	24,562,779	358,629	24,921,408
NET ASSETS RELEASED FROM	224 522	(004.500)	
RESTRICTIONS	301,566	(301,566)	
Total revenues, other support, and net assets released from restrictions	24 964 245	E7 062	24 024 409
assets released from restrictions	24,864,345	57,063	24,921,408
EXPENSES			
Program services			
Child services	5,251,539	-	5,251,539
Community services	2,036,906	-	2,036,906
Energy assistance	2,459,441	-	2,459,441
Housing	10,714,923	-	10,714,923
Weatherization Workforce development	2,483,701 3,793	-	2,483,701 3,793
Worklorde development	0,700		
Total program services	22,950,303	-	22,950,303
Supporting activities			
Management and general	905,781	-	905,781
Fundraising	68,241		68,241
Total expenses	23,924,325		23,924,325
CHANGE IN NET ASSETS	940,020	57,063	997,083
NET ASSETS, BEGINNING OF YEAR	3,593,917	301,566	3,895,483
NET ASSETS, END OF YEAR	\$ 4,533,937	\$ 358,629	\$ 4,892,566

**See Notes to Financial Statements** 

# CONSOLIDATED STATEMENT OF FUNCTIONAL EXPENSES FOR THE YEAR ENDED DECEMBER 31, 2022

	Child <u>Services</u>	Community <u>Services</u>	Energy <u>Assistance</u>	<u>Housing</u>	Weatherization	Total Program <u>Services</u>	Intermediate (Allocation) <u>Pools</u>	Management and <u>General</u>	<u>Fundraising</u>	<u>Total</u>
Payroll	\$ 2,951,365	\$ 644,816	\$ 388,986	\$ 920,193	\$ 164,650	\$ 5,070,010	\$ 73,067	\$ 681,722	\$ 121,545	\$ 5,946,344
Payroll taxes	247,208	57,069	32,974	75,584	12,672	425,507	6,311	63,162	9,833	504,813
Fringe benefits	205,921	34,528	30,366	72,552	19,799	363,166	82	37,953	5,220	406,421
Retirement	14,995	2,162	1,569	6,445	761	25,932	752	5,767	75	32,526
Weatherization material, fuel										
and client assistance	119,381	20,588	3,606,402	29,909,257	1,514,988	35,170,616	-	-	-	35,170,616
In-kind expenses	14,772	968,268	-	-	-	983,040	-	-	5,040	988,080
Consultants and contract labor	166,829	14,565	2,692	212,431	1,597	398,114	99,599	139,998	12,755	650,466
Consumable supplies	206,399	205,366	9,582	35,892	8,549	465,788	42,120	18,091	3,958	529,957
Occupancy	704,886	70,467	41,243	141,580	18,043	976,219	(670,668)	69,769	6,201	381,521
Repairs and maintenance	39,766	23,938	7,541	10,406	2,763	84,414	440,423	660	2,194	527,691
Insurance	71,667	11,150	1,610	22,841	2,431	109,699	25,811	52,785	259	188,554
Training and conferences	80,246	5,551	2,526	7,834	17,205	113,362	119	26,440	41,454	181,375
Depreciation	80,133	34,099	391	34,641	4,328	153,592	-	85,443	-	239,035
Travel and transportation	42,327	4,808	89	11,836	6,722	65,782	(12,356)	4,699	769	58,894
Printing and postage	3,723	55	10,850	348	96	15,072	-	11,043	5,576	31,691
Equipment and computer	-	-	6,588	24,285	10,544	41,417	29,326	-	1,310	72,053
Interest expense	-	10,658	10,141	12,037	3,070	35,906	5,982	81,815	1,438	125,141
Indirect	105,441	-	-	-	-	105,441	-	(105,441)	-	-
Other program support	65,716	15,314	4,774	38,134	3,761	127,699	(40,568)	5,743	1,619	94,493
Total expenses	\$ 5,120,775	\$ 2,123,402	\$ 4,158,324	\$ 31,536,296	\$ 1,791,979	\$ 44,730,776	\$ <u>-</u>	\$ 1,179,649	\$ 219,246	\$ 46,129,671

### **COMMUNITY ACTION PARTNERSHIP OF STRAFFORD COUNTY**

# CONSOLIDATED STATEMENT OF FUNCTIONAL EXPENSES FOR THE YEAR ENDED DECEMBER 31, 2021

	Child <u>Services</u>	Community <u>Services</u>	Energy <u>Assistance</u>	<u>Housing</u>	Weatherization	Workforce Development	Total Program <u>Services</u>	Intermediate (Allocation) <u>Pools</u>	Management and <u>General</u>	<u>Fundraising</u>	<u>Total</u>
Payroll	\$ 2,611,252	\$ 768,110	\$ 282,483	\$ 463,574	\$ 123,279	\$ 2,317	\$ 4,251,015	\$ 89,319	\$ 577,712	\$ 14,794	\$ 4,932,840
Payroll taxes	230,588	66,376	24,924	40,252	8,988	228	371,356	7,893	46,473	1,406	427,128
Fringe benefits	190,915	38,183	17,619	31,419	15,094	269	293,499	3,398	55,482	1,224	353,603
Retirement	13,216	3,001	1,223	3,377	332	12	21,161	274	(3,843)	104	17,696
Weatherization material, fuel									, ,		
and client assistance	63,377	140,408	2,052,544	9,909,048	2,218,930	-	14,384,307	-	-	-	14,384,307
In-kind expenses	573,046	324,950	-	60	-	-	898,056	-	-	-	898,056
Consultants and contract labor	239,299	52,738	4,627	19,672	860	79	317,275	16,516	164,175	15,574	513,540
Consumable supplies	213,448	229,104	430	7,742	23,112	-	473,836	23,939	9,941	922	508,638
Occupancy	612,028	175,280	31,758	87,818	17,134	884	924,902	(450,603)	42,136	1,729	518,164
Repairs and maintenance	48,939	4,881	12,782	48,073	945	-	115,620	296,872	12,260	2,476	427,228
Insurance	83,971	9,598	1,312	24,905	6,157	4	125,947	12,208	43,416	107	181,678
Meetings, events and training	80,601	9,164	394	762	10,774	-	101,695	1,404	13,052	20,573	136,724
Depreciation	79,670	18,502	391	23,390	4,328	-	126,281	-	70,500	-	196,781
Travel	19,408	1,677	-	989	1,689	-	23,763	(5,501)	587	30	18,879
Printing and postage	3,380	265	7,202	403	254	-	11,504	1,275	4,813	4,638	22,230
Equipment and computer	27,793	95,608	7,677	39,490	46,908	-	217,476	4,223	(82,364)	550	139,885
Interest expense	76,249	8,070	13,621	8,314	4,917	-	111,171	6,377	18,489	899	136,936
Other program support	38,823	50,206	454	5,635	-	-	95,118	(7,594)	19,273	3,215	110,012
Indirect costs	45,536	40,785					86,321		(86,321)		
Total expenses	\$ 5,251,539	\$ 2,036,906	\$ 2,459,441	\$ 10,714,923	\$ 2,483,701	\$ 3,793	\$ 22,950,303	<u>\$</u>	\$ 905,781	\$ 68,241	\$ 23,924,325

### CONSOLIDATED STATEMENTS OF CASH FLOWS FOR THE YEARS ENDED DECEMBER 31, 2022 AND 2021

CASH FLOWS FROM OPERATING ACTIVITIES		<u>2022</u>		<u>2021</u>
Change in net assets	\$	48,081	\$	997,083
Adjustment to reconcile change in net assets to	Ψ	40,001	Ψ	337,000
net cash provided by operating activities:				
Contribution of building improvements		-		(170,288)
Depreciation		239,035		196,781
Loss (gain) on disposal of property		(27,491)		51,681
Forgiveness of debt - Paycheck Protection Program		-		(97,500)
Decrease (increase) in assets:		(100.011)		400.000
Accounts receivable		(426,641)		138,692
Contributions receivable		(37,400)		25,800
Inventory Prepaid expenses		9,780 (15,380)		(285,299) (348)
Other current assets		1,334		(1,334)
Security deposits		42		(3,143)
Other noncurrent assets		_		1,997
Increase (decrease) in liabilities:				
Accounts payable		(475,081)		(576,646)
Accrued payroll and related taxes		(7,229)		47,565
Accrued compensated absences		60,294		14,126
Deferred revenue		-		(107,606)
Refundable advances		630,909		477,574
Other current liabilities Security deposits		73,462		(1,318) 3,201
Security deposits		<u>-</u>	_	3,201
NET CASH PROVIDED BY OPERATING ACTIVITIES		73,715		711,018
CASH FLOWS FROM INVESTING ACTIVITIES				
Purchase of property and equipment		(506,141)		(323,975)
Proceeds on sale of property		600,000		(020,010)
Acquisition of property from Dover Daycare Learning Center		-		(590,900)
Addition of property from Berral Bayeara Esanting Senter	_			(000,000)
NET CASH PROVIDED BY (USED IN) INVESTING ACTIVITIES	_	93,859		(914,875)
CASH FLOWS FROM FINANCING ACTIVITIES				
Borrowings of long-term debt		-		326,463
Payments made on long-term debt		(352,539)		(48,188)
Net repayments on demand note payable		-		(105,377)
Assumption of debt of Dover Daycare Learning Center				284,176
NET CASH PROVIDED BY (USED IN) FINANCING ACTIVITIES		(352,539)		457,074
NET GAGITI NOVIDED DT (GGED IN)T INANGING ACTIVITIES	_	(002,000)		401,014
NET INCREASE (DECREASE) IN CASH AND CASH EQUIVALENTS		(184,965)		253,217
CASH AND RESTRICTED CASH, BEGINNING OF YEAR	_	1,569,528		1,316,311
CASH AND RESTRICTED CASH, END OF YEAR	\$	1,384,563	\$	1,569,528
CASH AND RESTRICTED CASH				
Cash	\$	1,355,108	\$	1,550,537
Restricted cash:	Ψ.	.,000,.00	Ψ.	.,000,00.
Insurance escrow		9,193		5,493
Tax escrow		5,952		1,125
Replacement reserves		4,363		2,501
Operating reserve		9,947		9,872
Total cash and restricted cash	\$	1,384,563	\$	1,569,528
SUPPLEMENTAL DISCLOSURE OF CASH FLOW INFORMATION				
Cash paid during the year for interest	\$	121,765	\$	133,966
	<u>*</u>	,. 00	<u>~</u>	. 55,500
See Notes to Financial Statements				

### CONSOLIDATED NOTES TO FINANCIAL STATEMENTS FOR THE YEARS ENDED DECEMBER 31, 2022 AND 2021

### NOTE 1. ORGANIZATION AND SUMMARY OF SIGNIFICANT ACCOUNTING POLICIES

### Nature of Organization and Principles of Consolidation

Community Action Partnership of Strafford County (the Agency) is a 501(c)(3) private New Hampshire non-profit organization established under the provisions of the Equal Opportunity Act of 1964. Without services provided by the Agency, many local residents would be without a means to provide for their basic needs, including food, education, child care, utilities assistance, transportation, housing, emergency shelter and access to other services. The mission of the Agency is to educate, advocate and assist people in Strafford County to help meet their basic needs and promote self-sufficiency. The vision of the Agency is to eliminate poverty in Strafford County through compassion, education, self-sufficiency, transparency, accountability, team work, client focus and professionalism.

Academy Street Family Housing, LLC (Academy Street) is a limited liability company which is consolidated because the Agency controls 100% of the voting power of Academy Street. Academy Street leases property from the Agency under a lease agreement for an annual rent amount of \$1. The lease expires during April 2045. Unless either party serves the other with a 180 day written notice prior to the expiration of the initial term, at the end of the initial term, the lease shall be automatically extended for an additional 25 year term. All significant intercompany items and transactions have been eliminated from the consolidated financial statements.

In addition to the Agency's administrative office located in Dover, the Agency maintains its outreach capacity by operating program offices in Farmington, Milton, Rochester, Dover and Somersworth. The Agency is funded by Federal, state, county and local funds, as well as United Way grants, public utilities, foundation and charitable grant funds, fees for service, private business donations, and donations from individuals. The Agency is governed by a tripartite board of directors made up of elected officials, community leaders from for-profit and non-profit organizations and residents who are low income. The board is responsible for assuring that the Agency continues to assess and respond to the causes and conditions of poverty in its community, achieve anticipated family and community outcomes, and remain administratively and fiscally sound. The Agency administers a wide range of coordinated programs to more than 15,000 people annually, and the programs are designed to have a measurable impact on poverty and health status among the most vulnerable residents: those under the age of 6, the elderly and those living in poverty. This coordinated approach is accomplished by providing a broad array of services that are locally defined, planned and managed with community agencies.

## CONSOLIDATED NOTES TO FINANCIAL STATEMENTS FOR THE YEARS ENDED DECEMBER 31, 2022 AND 2021

### **Basis of Accounting**

The consolidated financial statements have been prepared using the accrual basis of accounting in accordance with Generally Accepted Accounting Principles (GAAP) of the United States.

### **Financial Statement Presentation**

The consolidated financial statements have been prepared in accordance with U.S. generally accepted accounting principles (US GAAP), which require the Agency to report information regarding its financial position and activities according to the following net asset classifications:

<u>Net assets without donor restrictions:</u> Net assets that are not subject to donor-imposed restrictions and may be expended for any purpose in performing the primary objectives of the Agency. These net assets may be used at the discretion of the Agency's management and board of directors.

<u>Net assets with donor restrictions:</u> Net assets subject to stipulations imposed by donors and grantors. Some donor restrictions are temporary in nature; those restrictions will be met by actions of the Agency or by passage of time. Other donor restrictions are perpetual in nature, whereby the donor has stipulated the funds be maintained in perpetuity.

Donor restricted contributions are reported as increases in net assets with donor restrictions. When restriction expires, net assets are reclassified from net assets with donor restrictions to net assets without donor restrictions in the statement of activities.

At December 31, 2022 and 2021, the Agency had net assets without donor and with donor restrictions.

### **Refundable Advances**

Grants received in advance are recorded as refundable advances and recognized as revenue in the period in which the related services are performed or expenditures are incurred.

### CONSOLIDATED NOTES TO FINANCIAL STATEMENTS FOR THE YEARS ENDED DECEMBER 31, 2022 AND 2021

### **Contributions**

All contributions are considered to be available for unrestricted use unless specifically restricted by the donor. Amounts received that are restricted by the donor for future periods or for specific purposes are reported as temporarily restricted or permanently restricted support, depending on the nature of the restriction. However, if a restriction is fulfilled in the same period in which the contribution is received, the Agency reports the support as unrestricted.

#### **Contributed Services**

Donated services are recognized as contributions in accordance with FASB ASC No. 958, *Accounting for Contributions Received and Contributions Made,* if the services (a) create or enhance non-financial assets or (b) require specialized skills and would otherwise be purchased by the Agency.

Volunteers provided various services throughout the year that are not recognized as contributions in the financial statements since the recognition criteria under FASB ASC No. 958 were not met.

### **Fair Value of Financial Instruments**

Unless otherwise indicated, fair values of all reported assets and liabilities that are financial instruments approximate the carrying values of such amounts.

#### Inventory

Inventory materials are fixtures for installation and recorded at cost or contributed value, using the first-in, first-out method.

### **Property and Depreciation**

Property and equipment, which have a cost greater than \$5,000, are capitalized at cost or, if donated, at the approximate fair value at the date of donation. Specific grants and awards may have a threshold lower than this amount and that program will abide by those guidelines. Assets are depreciated over their estimated useful lives using the straight-line method as follows:

Buildings and improvements	15 - 40 years
Furniture, equipment and machinery	3 - 10 years
Vehicles	5 - 7 years

Depreciation expense aggregated \$239,035 and \$196,781 for the years ended December 31, 2022 and 2021, respectively.

### **Accrued Earned Time**

The Agency has accrued a liability of \$205,528 and \$145,234 at December 31, 2022 and 2021, respectively, for future compensated leave time that its employees have earned and which is vested with the employee.

### CONSOLIDATED NOTES TO FINANCIAL STATEMENTS FOR THE YEARS ENDED DECEMBER 31, 2022 AND 2021

#### **Income Taxes**

The Agency is exempt from income taxes under Section 501(c)(3) of the Internal Revenue Code. The Internal Revenue Service has determined the Agency to be other than a private foundation. The Agency is also exempt from the New Hampshire Business Enterprise Tax.

Accounting Standard Codification No. 740, "Accounting for Income Taxes", establishes the minimum threshold for recognizing, and a system for measuring, the benefits of tax return positions in financial statements. Management has analyzed the Agency's tax position taken on its information returns for the previous three tax years and has concluded that no additional provision for income taxes is necessary in the Agency's financial statements.

### Cash and Cash Equivalents

The Agency considers all highly liquid financial instruments with original maturities of three months or less to be cash equivalents.

#### **Revenue Recognition Policy**

The Agency derives revenue from grants, fees for services, donations, public support, and fundraising. Revenues are recognized when control of these services are transferred to customers, in an amount that reflects the consideration the Agency expects to be entitled to in exchange for those services. Cost incurred to obtain a contract will be expensed as incurred when the amortization period is less than a year.

Academy Street derives revenue from the rental of apartment units. Revenues are recognized as income, monthly, when rents become due and control of the apartment units is transferred to the lessees. Control of the leased units is transferred to the lessee in an exchange for the leased units. The cost incurred to obtain a lease will be expensed as incurred.

### **Use of Estimates**

The presentation of financial statements in conformity with generally accepted accounting principles requires management to make estimates and assumptions that affect the reported amounts of assets and liabilities and disclosure of contingent assets and liabilities at the date of the financial statements and the reported amounts of revenues and expenses during the reporting period. Actual results could differ from those estimates.

#### Advertising Expenses

The Agency expenses advertising costs as they are incurred. Total advertising costs for the years ended December 31, 2022 and 2021 amounted to \$72,759 and \$32,082, respectively.

## CONSOLIDATED NOTES TO FINANCIAL STATEMENTS FOR THE YEARS ENDED DECEMBER 31, 2022 AND 2021

#### **Debt Issuance Costs**

As required under FASB Accounting Standards Update No. 2015-03, amortization expense for the years ended December 31, 2022 and 2021 amounted to \$3,376 and \$2,970 and has been included with interest expense in the consolidated statement of activities for each year. The unamortized deferred financing costs have been included as a reduction of the long term debt (see **Note 9**).

#### **In-kind Contributions**

The Agency pays below-market rent for the use of certain facilities. In accordance with generally accepted accounting principles, the difference between amounts paid for the use of the facilities and the fair value of the rental space has been recorded as an in-kind donation and as an in-kind expense in the accompanying financial statements. The estimated fair value of the donation was determined to be \$14,772 and \$185,979 for the years ended December 31, 2022 and 2021, respectively.

The Agency also receives contributed food commodities and other goods that are required to be recorded in accordance with FASB ASC No. 958. The estimated fair value of these food commodities and goods was determined to be \$968,268 and \$5,040, respectively, for the year ended December 31, 2022. For the year ended December 31, 2021, the estimated fair value of these food commodities and goods was determined to be \$594,404 and \$3,895, respectively.

The Agency also receives contributed professional services that are required to be recorded in accordance with FASB ASC No. 958. The estimated fair value of these services was determined to be \$113,778 for the year ended December 31, 2021. There were no contributed professional services for the year ended December 31, 2022.

#### **Functional Allocation of Expenses**

The costs of providing the various programs and other activities have been summarized on a functional basis. Accordingly, costs have been allocated among the program services and supporting activities benefited. Occupancy costs have been grouped and allocated to the programs as a line item. Such allocations have been determined by management on an equitable basis.

The expenses that are allocated include the following:

Expense	Method of allocation
Salaries and benefits	Time and effort
Occupancy	Square footage/revenues
Depreciation	Square footage
All other expenses	Approved indirect rate

### CONSOLIDATED NOTES TO FINANCIAL STATEMENTS FOR THE YEARS ENDED DECEMBER 31, 2022 AND 2021

### **New Accounting Pronouncements**

In February 2016, the FASB issued ASU 2016-02, Leases, to increase transparency and comparability among organizations by recognizing lease assets and lease liabilities on the statement of financial position and disclosing key information about leasing arrangements. In consideration of the most recent deferral of the ASU effective date as of the date of these financial statements, the ASU is effective for financial statements issued for fiscal years beginning after December 15, 2021 with early adoption permitted, using a modified retrospective approach. The Agency adopted the provisions of ASU 2016-02 during 2022.

In September 2020, the FASB issued Accounting Standards Update (ASU) No. 2020-07, Not-for-Profit Entities (Topic 958): Presentation and Disclosures by Not-for-Profit Entities for Contributed Nonfinancial Assets, intended to improve transparency in the reporting of contributed nonfinancial assets, also known as gifts-in-kind, for not-for-profit organizations. Examples of contributed nonfinancial assets include fixed assets such as land, buildings, and equipment; the use of fixed assets or utilities; materials and supplies, such as food or clothing; intangible assets; and recognized contributed services. The ASU requires a not-for-profit organization to present contributed nonfinancial assets as a separate line item in the statement of activities, apart from contributions of cash or other financial assets. It also requires certain disclosures for each category of contributed nonfinancial assets recognized. The Agency adopted the provisions of ASU 2020-07 during 2022.

### NOTE 2. PROPERTY

As of December 31, 2022 and 2021, property consisted of the following:

	<u>2022</u>	<u>2021</u>
Land, buildings and improvements	\$ 6,181,672	\$ 6,324,193
Furniture, equipment and machinery	398,645	340,883
Vehicles	<u>350,136</u>	350,136
Total	6,930,453	7,015,212
Less accumulated depreciation	<u>1,125,834</u>	905,190
Net property	<u>\$ 5,804,619</u>	<u>\$6,110,022</u>

## CONSOLIDATED NOTES TO FINANCIAL STATEMENTS FOR THE YEARS ENDED DECEMBER 31, 2022 AND 2021

### NOTE 3. RESTRICTED CASH BALANCES

Certain cash accounts have been established and are being funded in accordance with a regulatory agreement entered into between Academy Street and New Hampshire Housing as discussed below. All reserves are required to be held in qualified New Hampshire financial institutions that are insured by the FDIC.

### Operating Reserve

Under the regulatory agreement, Academy Street is required to establish an operating reserve. The operating reserve was established during the year ended December 31, 2021 and funded during the year ended December 31, 2022.

### Replacement Reserve

Under the regulatory agreement, Academy Street is required to set aside amounts for the replacement of property and other expenditures approved by New Hampshire Housing. Additionally, Academy Street is required to make monthly payments to the reserve. The reserve was properly funded during 2022 and 2021.

### **Insurance and Real Estate Tax Escrows**

Academy Street is required to establish a reserve to fund tax and insurance payments in the project. Amounts are to be deposited on a monthly basis to accrue a sufficient balance to pay future tax and insurance bills of the project. As of December 31, 2022 and 2021, the balance in the reserves for tax and insurance escrows was properly funded.

### NOTE 4. LIQUIDITY AND AVAILABILITY

The following represents the Agency's financial assets as of December 31, 2022 and 2021:

Financial assets at year end:	<u>2022</u>	<u>2021</u>
Cash and cash equivalents Accounts receivable Contributions receivable Restricted cash	\$ 1,355,108 2,556,852 50,000 29,455	\$ 1,550,537 2,130,211 12,600 18,991
Total financial assets	3,991,415	3,712,339
Less amounts not available to be used within one year: Restricted cash Board designated funds	29,455 307,315	18,991 307,315
Financial assets available to meet general expenditures over the next twelve months	<u>\$ 3,654,645</u>	<u>\$ 3,386,033</u>

## CONSOLIDATED NOTES TO FINANCIAL STATEMENTS FOR THE YEARS ENDED DECEMBER 31, 2022 AND 2021

The Agency's goal is generally to maintain financial assets to meet 30 days of operating expenses. As part of its liquidity plan, excess cash is invested in short-term investments, including money market accounts.

### NOTE 5. ACCOUNTS RECEIVABLE

Accounts receivable are stated at the amount management expects to collect from balances outstanding at year end. Balances that are still outstanding after management has used reasonable collection efforts are written off through a charge to the valuation allowance and a credit to accounts receivable. The allowance for uncollectible accounts was estimated to be zero at December 31, 2022 and 2021. The Agency has no policy for charging interest on overdue accounts.

### NOTE 6. CONTRIBUTIONS RECEIVABLE

Contributions receivable represent promises to give, which have been made by donors but have not yet been received by the Agency. The Agency considers contributions receivable to be fully collectible; accordingly, no allowance for contributions receivable has been recorded.

Total unconditional promises to give were as follows at December 31, 2022 and 2021:

		2022		<u>2021</u>
Within one year In two to five years	\$ —	30,000 20,000	\$	8,500 4,100
	<u>\$</u>	50,000	<u>\$</u>	12,600

#### NOTE 7. PLEDGED ASSETS

As described in **Note 8**, all assets of the Agency are pledged as collateral under the Agency's demand note payable agreement. As described in **Note 9**, the building of the Agency is pledged as collateral under the Agency's mortgage note payable agreement.

# CONSOLIDATED NOTES TO FINANCIAL STATEMENTS FOR THE YEARS ENDED DECEMBER 31, 2022 AND 2021

### NOTE 8. DEMAND NOTE PAYABLE

The Agency has available a revolving line of credit with a bank in the amount of \$250,000. The note is payable upon demand. Interest is stated at the prime rate plus 1% which resulted in an interest rate of 8.50% at December 31, 2022 and 4.25% at December 31, 2021. The note is collateralized by all the assets of the Agency. There was no outstanding balance on the demand note payable as of December 31, 2022 and 2021.

### NOTE 9. LONG TERM DEBT

The long term debt at December 31, 2022 and 2021 consisted of the following:

Mortgage payable to Kennebunk Savings Bank which had interest only payments for 36 months followed by principal and interest payments for 264 months. During the year ended December 31, 2022 the note was refinanced to a fixed interest rate of 4.25% for the first ten years resulting in monthly principal and interest payments of \$11,170. On April 26, 2032, and on that date every year thereafter, principal and interest payments will adjust to 1.50% above the highest U.S Prime Rate as published in the Wall Street Journal on the applicable change date, with a floor rate of 4%. The note matures in 2043. The mortgage payable	<u>2022</u>	<u>2021</u>
is secured by real estate.	\$ 1,846,509	\$ 1,909,874
5.00% notes payable to the New Hampshire Community Loan Fund with monthly principal and interest payments of \$3,251, maturing October 2037. The notes are secured by real estate.	406,854	668,143
5.75% note payable to First Seacoast Bank with monthly principal and interest payments of \$493. The note was secured by real estate and was paid off during 2022.	-	31,261
Non-interest bearing note payable to New Hampshire Housing deferred until April 21, 2060 or until the project is sold, refinanced or surplus cash is available. The note is secured by real	705.000	705.000
estate.	785,889	785,889

### CONSOLIDATED NOTES TO FINANCIAL STATEMENTS FOR THE YEARS ENDED DECEMBER 31, 2022 AND 2021

	2022	2021
Non-interest bearing note payable to New Hampshire Housing deferred until July 1, 2051 or until the project is sold, refinanced or surplus cash		<del></del>
is available. The note is secured by real estate.	<u>25,755</u>	<u>25,755</u>
Total long term debt before current portion of long term debt and unamortized debt issuance costs	3,065,007	3,420,922
Current portion of long term debt Unamortized debt issuance costs	(95,690) (60,833)	(134,868) <u>(64,209</u> )
Total long term debt	<u>\$ 2,908,484</u>	<u>\$3,221,845</u>

The schedule of maturities of long term debt at December 31, 2022 is as follows:

Year Ended December 31	<u>Amount</u>
2023	\$ 95,690
2024	79,218
2025	82,809
2026	86,562
2027	90,488
Thereafter	2,630,240
Total	\$ 3,065,007

### NOTE 10. NET ASSETS

At December 31, 2022 and 2021, net assets with donor restrictions consisted of the following:

-	<u>2022</u>	<u>2021</u>
Building campaign Whole family COVID related Homeless outreach Fuel assistance	\$ - 42,755 120,546 - 142,484	\$ 59,447 67,355 124,546 8,317 80,164
Weatherization		18,800
Total	<u>\$ 305,785</u>	<u>\$ 358,629</u>

### CONSOLIDATED NOTES TO FINANCIAL STATEMENTS FOR THE YEARS ENDED DECEMBER 31, 2022 AND 2021

At December 31, 2022 and 2021, net assets without donor restrictions consisted of the following:

	<u>2022</u>	<u>2021</u>
Undesignated Board designated	\$ 4,327,547 307,315	\$ 4,226,622 307,315
Total net assets without donor restrictions	<u>\$4,634,862</u>	\$4,533,937

#### NOTE 11. OPERATING LEASES

Facilities occupied by the Agency for its community service programs are rented under the terms of various leases. For the years ended December 31, 2022 and 2021, the annual lease/rent expense for the leased facilities was \$90,501 and \$250,736, respectively.

The Agency accounts for its operating leases under FASB ASC 842. As such, a right of use ("ROU") asset and corresponding lease liability are recorded in the statement of financial position. ROU assets represent the Agency's right to use an underlying asset for the lease term and the lease liabilities represent their obligation to make the lease payments arising from the lease.

Operating lease ROU assets and liabilities are recognized at commencement date based on the present value of lease payments over the lease term. The discount rate related to the Agency's lease liability as of December 31, 2022 was 3.75%, which is based upon the risk free borrowing rates commensurate with the lease term. At December 31, 2022, the right of use asset and liability is \$146,825.

Common expenses, classified as occupancy costs in the accompanying consolidated financial statements, are considered a non-lease component under FASB ASC 842 and are recognized as costs as incurred.

### CONSOLIDATED NOTES TO FINANCIAL STATEMENTS FOR THE YEARS ENDED DECEMBER 31, 2022 AND 2021

Lease liability maturities as of December 31, 2022 is as follows:

Year Ending <u>December 31</u>	<u>Amount</u>
2023 2024 2025 2026 2027 Thereafter	\$ 69,901 38,401 6,901 6,901 6,901 31,044
Total undiscounted lease liability	160,049
Less imputed interest	(13,224)
Total lease liability	<u>\$ 146,825</u>

#### NOTE 12. RETIREMENT PLAN

The Agency maintains a 403(b) Plan and Trust (the Plan) covering substantially all employees. Employee contributions to the Plan are made at predetermined rates elected by employees. Additionally, the Agency provides a matching contribution equal to 25% of the employee's contribution up to 5% of the employee's compensation. Effective April 1, 2016, the Agency instituted an auto enrollment feature mandating a minimum 1% employee contribution; however, employees reserve the right to decline the auto enrollment. Employer matching contributions for the years ended December 31, 2022 and 2021 totaled \$32,526 and \$17,696, respectively.

#### NOTE 13. CONCENTRATION OF RISK

The Agency receives a majority of its support from federal and state governments. For the years ended December 31, 2022 and 2021, approximately 96% and 91%, respectively, of the Agency's total revenue was received from federal and state governments. If a significant reduction in the level of support were to occur, it would have a significant effect on the Agency's programs and activities.

### CONSOLIDATED NOTES TO FINANCIAL STATEMENTS FOR THE YEARS ENDED DECEMBER 31, 2022 AND 2021

#### NOTE 14. CONCENTRATION OF CREDIT RISK

The Agency maintains its cash balances at several financial institutions in New Hampshire. The balances are insured by the Federal Deposit Insurance Corporation up to \$250,000. The Agency maintains an agreement with its primary financial institution to collateralize the balances in excess of \$250,000.

#### NOTE 15. CONTINGENCIES

The Agency receives grant funding from various sources. Under the terms of these agreements, the Agency is required to use the funds within a certain period and for purposes specified by the governing laws and regulations. If expenditures were found not to have been made in compliance with the laws and regulations, the Agency might be required to repay the funds. No provisions have been made for this contingency because specific amounts, if any, have not been determined or assessed as of December 31, 2022 and 2021.

#### NOTE 16. RENTAL INCOME RECEIVABLE

During the year ended December 31, 2022, and subsequent to year end, Academy Street entered into four separate rental agreements for use of their four apartments. The rental agreements have differing expirations ranging from April 2023 through April 2024. Monthly payments for the agreements ranged from \$1,168 to \$1,394 and are due the first day of each month.

The approximate future rental payments owed on the above leases are as follows:

Year Ended December 31	<u>Amount</u>	
2023 2024	\$ 36,67 11,15	
Total	<u>\$ 47,83</u>	0

#### NOTE 17. PAYCHECK PROTECTION PROGRAM

During 2020, the Agency received funds under the Payroll Protection Program (PPP). The PPP was established as part of the Coronavirus Aid, Relief and Economic Security Act (CARES ACT). The PPP provided loans for qualifying businesses for amounts up to 2.5 times the average monthly payroll expenses of the qualifying business. The loans and accrued interest are forgivable after twenty-four weeks as long as the borrower used the loan proceeds for eligible purposes, including payroll, benefits, rent and utilities, and maintained its payroll levels. The amount of the loan forgiveness may be reduced if the borrower terminates employees or reduces salaries during the twenty-four-week period.

### CONSOLIDATED NOTES TO FINANCIAL STATEMENTS FOR THE YEARS ENDED DECEMBER 31, 2022 AND 2021

During the year ended December 31, 2021, the Agency applied for and received full forgiveness and therefore, recognized \$97,500 as grant revenue in the accompanying consolidated statement of activities for the year ended December 31, 2021.

#### NOTE 18. DOVER DAYCARE LEARNING CENTER

During the year ended December 31, 2021, the Agency acquired all of the assets and liabilities of Dover Daycare Learning Center (the Center). Total assets and liabilities acquired were approximately \$591,000 and \$284,000, respectively. The Agency received \$391,856 in revenue as a result of the acquisition, which is included in other revenue in the accompanying consolidated statement of activities for the year ended December 31, 2021.

#### NOTE 19. BUILDING IMPROVEMENT CONTRIBUTION

During the year ended December 31, 2021, Academy Street received a contribution in the form of building improvements to the property from a weatherization program managed by the Agency. The improvements totaled \$170,288 and are recorded as property and other revenue in the December 31, 2021 financial statements.

#### NOTE 20. RECLASSIFCATIONS

Certain reclassifications have been made to the prior year's financial statements, which was taken from the December 31, 2021 financial statements, to conform to the current year presentation.

#### NOTE 21. SUBSEQUENT EVENTS

Subsequent events are events or transactions that occur after the statement of financial position date, but before financial statements are available to be issued. Recognized subsequent events are events or transactions that provide additional evidence about conditions that existed at the statement of financial position date, including the estimates inherent in the process of preparing financial statements. Nonrecognized subsequent events are events that provide evidence about conditions that did not exist at the statement of financial position date but arose after that date. Management has evaluated subsequent events through June 15, 2023, the date the consolidated financial statements were available for issuance.

### CONSOLIDATING STATEMENT OF FINANCIAL POSITION DECEMBER 31, 2022

	CAPSC	Academy Street Family Housing, LLC	<u>Total</u>	Consolidating Adjustments	Consolidated
	ASS	ETS			
CURRENT ASSETS Cash and cash equivalents Accounts receivable Contributions receivable	\$ 1,281,098 2,555,440 50,000	1,412	\$ 1,355,108 2,556,852 50,000	\$ -	\$ 1,355,108 2,556,852 50,000
Due from affiliate Inventory Prepaid expenses Current portion of right of use asset	9,123 501,752 52,046 65,513		9,123 501,752 52,046 65,513	(9,123) - - -	501,752 52,046 65,513
Total current assets	4,514,972	75,422	4,590,394	(9,123)	4,581,271
NONCURRENT ASSETS Restricted cash Security deposits	5,226	- 29,455 3,201	29,455 8,427	- -	29,455 8,427
Property, net of accumulated depreciation Other noncurrent assets Right of use asset, less current portion shown above	4,932,628 25,503 81,312	871,991 3 -	5,804,619 25,503 81,312	- - -	5,804,619 25,503 81,312
Total noncurrent assets	5,044,669	904,647	5,949,316		5,949,316
TOTAL ASSETS	\$ 9,559,641	\$ 980,069	\$ 10,539,710	<u>\$ (9,123)</u>	\$ 10,530,587
	<u>LIABILITIES AN</u>	D NET ASSETS			
CURRENT LIABILITIES					
Current portion of long term debt Accounts payable Accrued payroll and related taxes Accrued compensated absences	\$ 75,785 425,562 129,018 205,528	20,396	\$ 95,690 445,958 129,018 205,528	\$ - - -	\$ 95,690 445,958 129,018 205,528
Due to affiliate Refundable advances	1,581,774	- 9,123	9,123 1,581,774	(9,123)	1,581,774
Other current liabilities Current portion of right of use liability	72,704 65,513	758	73,462 65,513		73,462 65,513
Total current liabilities	2,555,884	50,182	2,606,066	(9,123)	2,596,943
NONCURRENT LIABILITIES  Long term debt, less current portion shown above Security deposits	2,133,018	- 3,201	2,908,484 3,201	-	2,908,484 3,201
Right of use liability, less current portion shown above	81,312		81,312		81,312
Total noncurrent liabilities	2,214,330	778,667	2,992,997	<del>-</del>	2,992,997
Total liabilities	4,770,214	828,849	5,599,063	(9,123)	5,589,940
NET ASSETS Without donor restrictions With donor restrictions	4,483,642 305,785	•	4,634,862 305,785		4,634,862 305,785
Total net assets	4,789,427	151,220	4,940,647		4,940,647
TOTAL LIABILITIES AND NET ASSETS	\$ 9,559,641	\$ 980,069	\$ 10,539,710	\$ (9,123)	\$ 10,530,587

### CONSOLIDATING STATEMENT OF ACTIVITIES FOR THE YEAR ENDED DECEMBER 31, 2022

	<u>CAPSC</u>	Academy Street Family Housing, LLC	<u>Consolidated</u>
CHANGE IN NET ASSETS REVENUES AND OTHER SUPPORT			
Grant revenue	\$ 42,329,510	\$ -	\$ 42,329,510
Fees for service	1,976,344	Φ -	1,976,344
Rent revenue	1,970,344	58,600	58,600
Public support	628,345	30,000	628,345
In-kind donations	988,080	-	988,080
Interest	199	203	402
Fundraising	167,764	203	167,764
Other revenue	1,216	-	1,216
Gain on disposal of property	27,491	<u>-</u>	27,491
Gain on disposal of property	27,491	<del>_</del>	27,491
Total revenues and other support	46,118,949	58,803	46,177,752
EXPENSES			
Program services			
Child services	5,120,775	-	5,120,775
Community services	2,123,402	_	2,123,402
Energy assistance	4,158,324	_	4,158,324
Housing	31,455,192	81,104	31,536,296
Weatherization	1,791,979		1,791,979
Total program services	44,649,672	81,104	44,730,776
Supporting activities			
Management and general	1,179,649	_	1,179,649
Fundraising	219,246	-	219,246
3	<u></u> _		
Total expenses	46,048,567	81,104	46,129,671
CHANGE IN NET ASSETS	70,382	(22,301)	48,081
NET ASSETS, BEGINNING OF YEAR	4,719,045	173,521	4,892,566
NET ASSETS, END OF YEAR	\$ 4,789,427	\$ 151,220	\$ 4,940,647

#### SCHEDULE OF EXPENDITURES OF FEDERAL AWARDS FOR THE YEAR ENDED DECEMBER 31, 2022

FEDERAL GRANTOR/ PASS-THROUGH GRANTOR/PROGRAM TITLE	ASSISTANCE LISTING <u>NUMBER</u>	PASS-THROUGH <u>GRANTOR'S NAME</u>	GRANTOR'S NUMBER		ERAL DITURES
U.S. Department of Agriculture Child and Adult Care Food Program	10.558	State of New Hampshire Department of Education	4300-ZZZ		\$ 88,020
Child Nutrition Cluster Summer Food Service Program for Children National School Lunch Program	10.559 10.555	State of New Hampshire Department of Education State of New Hampshire Department of Education	4300-ZZZ At-Risk After School Care Centers	\$ 130,720 71,833	202,553
Food Distribution Cluster Emergency Food Assistance Program Emergency Food Assistance Program (Food Commodities)	10.569 10.569	Belknap-Merrimack Community Action Partnership Belknap-Merrimack Community Action Partnership	None None	4,500 968,268	972,768
Total U.S. Department of Agriculture					\$ 1,263,341
<u>U.S. Department of Housing and Urban Development</u> Supportive Housing for the Elderly	14.157	Dover Housing Authority	Dover Housing Authority		\$ 29,936
Community Development Block Grants / Entitlement Grants	14.228	Strafford County, NH CDFA	20-409-CDPS-CV		259,235
CDBG Entitlement Grants Cluster Community Development Block Grants / Entitlement Grants Community Development Block Grants / Entitlement Grants	14.218 14.218	City of Dover, New Hampshire City of Rochester, New Hampshire	City of Dover City of Rochester	23,067 71,048	94,115
CV-Emergency Solutions Grant Program	14.231	State of New Hampshire Department of Health and Human Services	05-95-42-423010-7927		91,134
Continuum of Care Continuum of Care	14.267 14.267	State of New Hampshire Department of Health and Human Services State of New Hampshire Department of Health and Human Services		107,230 174,283	281,513
Supportive Housing Program	14.235	State of New Hampshire Department of Health and Human Services	010-092-7176-102-0415		20,670
Total U.S. Department of Housing and Urban Development					\$ 776,603
<u>U.S Department of Homeland Security</u> Emergency Food and Shelter National Program	97.024	United Way	593800-035		\$ 6,559
Total U.S. Department of Homeland Security					\$ 6,559
U.S. Department of Energy Weatherization Assistance for Low-Income Persons Total U.S. Department of Energy	81.042	State of New Hampshire Governor's Office of Energy & Community Services	01-02-02-024010-7706-074-500587		\$ 234,713 \$ 234,713
U.S. Department of the Treasury  Emergency Rental Assistance Program  Emergency Rental Assistance Program  Total U.S. Department of the Treasury	21.023 21.023	State of New Hampshire, NHHFA State of New Hampshire, NHHFA	Administration	30,468,126 223,074	\$ 30,691,200 \$ 30,691,200

### SCHEDULE OF EXPENDITURES OF FEDERAL AWARDS FOR THE YEAR ENDED DECEMBER 31, 2022

FEDERAL GRANTOR/ PASS-THROUGH GRANTOR/PROGRAM TITLE	ASSISTANCE LISTING NUMBER	PASS-THROUGH GRANTOR'S NAME	GRANTOR'S NUMBER	FEDERAL EXPENDITURES
PASS-THROUGH GRANTON/PROGRAM TITLE	NUMBER	GRANTOR S NAIME	GRANTOR'S NUMBER	EXPENDITURES
U.S. Department of Health & Human Services				
Aging Cluster				
Special Programs for the Aging - Title III, Part B Special Programs for the Aging - Title III, Part B	93.044 93.044	State of New Hampshire Division of Elderly and Adult Services State of New Hampshire Department of Health and Human Services, NTS	010-048-7872-512-0352 05-95-48-48010-78720000-512-500352	2,433 37,350 \$ 39,783
Special Frograms for the Aging - The III, Fart B	93.044	State of New Hampshire Department of Health and Human Services, N15	03-93-40-40010-70720000-312-300332	<u> </u>
Maternal, Infant, Early Childhood		State of New Hampshire Department of Health and Human Services, DPH,		
Homevisiting Program	93.870	BPHCS. Maternal & Health Section	05-95-90-902010-5896	253,955
Tonionaling Fragram	00.010	27 1100, Material a risalar cocier	00 00 00 0020 10 0000	200,000
Promoting Safe and Stable Families	93.556	State of New Hampshire, DHHS, Division for Children, Youth and Families	05-095-042-421010-29730000-102-500734-42107306	50,233
Temporary Assistance for Needy Families	93.558	State of New Hampshire, DHHS, Division for Children, Youth and Families	05-095-045-450010-61460000-502-500891-42106603	88,610
Low-Income Home Energy Assistance	93.568	State of New Hampshire Governor's Office of Energy & Planning	01-02-02-024010-77050000-074-500587	1,218,388
ARPA-Low-Income Home Energy Assistance	93.568	State of New Hampshire Governor's Office of Energy & Planning	01-02-02-024010-77050000-074-500587	2,812,510
Low-Income Home Energy Assistance	93.568	State of New Hampshire Governor's Office of Energy & Planning	01-02-02-024010-77050000-074-500587	<u>396,103</u> 4,427,001
Community Services Block Grant	93.569	State of New Hampshire, DHHS, DFA	010-045-7148-093-0415	408,788
CV-Community Services Block Grant	93.569	State of New Hampshire, DHHS, DFA	G-19B1NHCOSR	<u>120,513</u> 529,301
CCDF Cluster				
ARPA - Child Care and Development Block Grant	93.575	State of New Hampshire, DHHS	177200	99,483
Head Start Cluster				
Head Start	93.600	Direct Funding	01CH01149601 & 602, 01HP00025002	1,968,681
Early Head Start	93.600	Direct Funding	01CH01149601C3, 01HE00051501C6	<u>1,574,807</u> 3,543,488
Maternal and Child Health Services Block Grant to States	93.994	State of New Hampshire, DHHS, Division for Children, Youth and Families	05-095-090-51900000-102-500731-90004009	13,398
Stephanie Tubbs Jones Child Welfare Program	93.645	State of New Hampshire, DHHS, Division for Children, Youth and Families	05-095-042-421010-29680000-102-500734-42106802	1,987
Social Services Block Grant	93.667	State of New Hampshire, DHHS, Division for Children, Youth and Families	05-095-042-421010-29660000-102-500734-42106603	188,424
Total U.S. Department of Health & Human Services				\$ 9,235,663
TOTAL				\$ 42,208,079

See Notes to Schedule of Expenditures of Federal Awards

### NOTES TO SCHEDULE OF EXPENDITURES OF FEDERAL AWARDS FOR THE YEAR ENDED DECEMBER 31, 2022

#### NOTE 1. BASIS OF PRESENTATION

The accompanying schedule of expenditures of Federal Awards (the Schedule) includes the federal award activity of Community Action Partnership of Strafford County under programs of the federal government for the year ended December 31, 2022. The information in this Schedule is presented in accordance with the requirements of Title 2 U.S. Code of Federal Regulations Part 200, *Uniform Administrative Requirements, Cost Principles, and Audit Requirements for Federal Awards* (Uniform Guidance). Because the Schedule presents only a selected portion of the operations of Community Action Partnership of Strafford County, it is not intended to and does not present the financial position, changes in net assets, or cash flows of the Agency.

#### NOTE 2. SUMMARY OF SIGNIFICANT ACCOUNTING POLICIES

Expenditures reported on the Schedule are reported on the accrual basis of accounting. Such expenditures are recognized following the cost principles contained in the Uniform Guidance, wherein certain types of expenditures are not allowable or are limited as to reimbursement.

#### NOTE 3. INDIRECT COST RATE


Community Action Partnership of Strafford County has elected not to use the ten percent de minimis indirect cost rate allowed under the Uniform Guidance.

#### NOTE 4. FOOD DONATION

Nonmonetary assistance is reported in the Schedule at the fair value of the commodities received and disbursed.

#### NOTE 5. SUBRECIPIENTS

Community Action Partnership of Strafford County had no subrecipients for the year ended December 31, 2022.



# INDEPENDENT AUDITORS' REPORT ON INTERNAL CONTROL OVER FINANCIAL REPORTING AND ON COMPLIANCE AND OTHER MATTERS BASED ON AN AUDIT OF FINANCIAL STATEMENTS PERFORMED IN ACCORDANCE WITH GOVERNMENT AUDITING STANDARDS

To the Board of Directors of Community Action Partnership of Strafford County

We have audited, in accordance with the auditing standards generally accepted in the United States of America and the standards applicable to financial audits contained in *Government Auditing Standards* issued by the Comptroller General of the United States, the financial statements of Community Action Partnership of Strafford County (a New Hampshire nonprofit organization), which comprise the statements of financial position as of December 31, 2022 and 2021, and the related statements of activities, functional expenses, and cash flows, and the related notes to the financial statements, and have issued our report thereon dated June 15, 2023.

#### Internal Control Over Financial Reporting

In planning and performing our audit of the financial statements, we considered Community Action Partnership of Strafford County's internal control over financial reporting (internal control) to determine the audit procedures that are appropriate in the circumstances for the purpose of expressing our opinion on the financial statements, but not for the purpose of expressing an opinion on the effectiveness of Community Action Partnership of Strafford County's internal control. Accordingly, we do not express an opinion on the effectiveness of Community Action Partnership of Strafford County's internal control.

A *deficiency in internal control* exists when the design or operation of a control does not allow management or employees, in the normal course of performing their assigned functions, to prevent, or detect and correct, misstatements on a timely basis. A *material weakness* is a deficiency, or a combination of deficiencies, in internal control, such that there is a reasonable possibility that a material misstatement of the entity's financial statements will not be prevented, or detected and corrected, on a timely basis. A *significant deficiency* is a deficiency, or a combination of deficiencies, in internal control that is less severe than a material weakness, yet important enough to merit attention by those charged with governance.

Our consideration of internal control was for the limited purpose described in the first paragraph of this section and was not designed to identify all deficiencies in internal control that might be material weaknesses or significant deficiencies and therefore, material weaknesses or significant deficiencies may exist that have not been identified. Given these limitations, during our audit we did not identify any deficiencies in internal control that we consider to be material weaknesses. However, material weaknesses may exist that have not been identified.

#### **Compliance and Other Matters**

As part of obtaining reasonable assurance about whether Community Action Partnership of Strafford County's financial statements are free from material misstatement, we performed tests of its compliance with certain provisions of laws, regulations, contracts, and grant agreements, noncompliance with which could have a direct and material effect on the determination of financial statement amounts. However, providing an opinion on compliance with those provisions was not an objective of our audit, and accordingly, we do not express such an opinion. The results of our tests disclosed no instances of noncompliance or other matters that are required to be reported under *Government Auditing Standards*.

#### **Purpose of this Report**


The purpose of this report is solely to describe the scope of our testing of internal control and compliance and the results of that testing, and not to provide an opinion on the effectiveness of the organization's internal control or on compliance. This report is an integral part of an audit performed in accordance with *Government Auditing Standards* in considering the organization's internal control and compliance. Accordingly, this communication is not suitable for any other purpose.

Dover, New Hampshire

Leonl, McDonnella Roberts

Professional association

June 15, 2023



## INDEPENDENT AUDITORS' REPORT ON COMPLIANCE FOR EACH MAJOR PROGRAM AND ON INTERNAL CONTROL OVER COMPLIANCE REQUIRED BY THE UNIFORM GUIDANCE

To the Board of Directors of Community Action Partnership of Strafford County

#### Report on Compliance for Each Major Federal Program

#### **Opinion on Each Major Federal Program**

We have audited Community Action Partnership of Strafford County's compliance with the types of compliance requirements identified as subject to audit in the OMB *Compliance Supplement* that could have a direct and material effect on each of Community Action Partnership of Strafford County's major federal programs for the year ended December 31, 2022. Community Action Partnership of Strafford County's major federal programs are identified in the summary of auditor's results section of the accompanying schedule of findings and questioned costs.

In our opinion, Community Action Partnership of Strafford County complied, in all material respects, with the types of compliance requirements referred to above that could have a direct and material effect on each of its major federal programs for the year ended December 31, 2022.

#### **Basis for Opinion on Each Major Federal Program**

We conducted our audit of compliance in accordance with auditing standards generally accepted in the United States of America; the standards applicable to financial audits contained in *Government Auditing Standards*, issued by the Comptroller General of the United States; and the audit requirements of Title 2 U.S. *Code of Federal Regulations* Part 200, *Uniform Administrative Requirements, Cost Principles, and Audit Requirements for Federal Awards* (Uniform Guidance). Our responsibilities under those standards and the Uniform Guidance are further described in the Auditors' Responsibilities for the Audit of Compliance section of our report.

We are required to be independent of Community Action Partnership of Strafford County and to meet our other ethical responsibilities, in accordance with relevant ethical requirements relating to our audit. We believe that the audit evidence we have obtained is sufficient and appropriate to provide a basis for our opinion on compliance for each major federal program. Our audit does not provide a legal determination of Community Action Partnership of Strafford County's compliance with the compliance requirements referred to above.

#### Responsibilities of Management for Compliance

Management is responsible for compliance with the requirements referred to above and for the design, implementation, and maintenance of effective internal control over compliance with the requirements of laws, statutes, regulations, rules, and provisions of contracts or grant agreements applicable to Community Action Partnership of Strafford County's federal programs.

#### Auditors' Responsibilities for the Audit of Compliance

Our objectives are to obtain reasonable assurance about whether material noncompliance with the compliance requirements referred to above occurred, whether due to fraud or error, and express an opinion on Community Action Partnership of Strafford County's compliance based on our audit. Reasonable assurance is a high level of assurance but is not absolute assurance and therefore is not a guarantee that an audit conducted in accordance with generally accepted auditing standards, *Government Auditing Standards*, and the Uniform Guidance will always detect material noncompliance when it exists. The risk of not detecting material noncompliance resulting from fraud is higher than for that resulting from error, as fraud may involve collusion, forgery, intentional omissions, misrepresentations, or the override of internal control. Noncompliance with the compliance requirements referred to above is considered material if there is a substantial likelihood that, individually or in the aggregate, it would influence the judgment made by a reasonable user of the report on compliance about Community Action Partnership of Strafford County's compliance with the requirements of each major federal program as a whole.

In performing an audit in accordance with generally accepted auditing standards, *Government Auditing Standards*, and the Uniform Guidance, we:

- Exercise professional judgment and maintain professional skepticism throughout the audit.
- Identify and assess the risks of material noncompliance, whether due to fraud or error, and design and perform audit procedures responsive to those risks. Such procedures include examining, on a test basis, evidence regarding Community Action Partnership of Strafford County's compliance with the compliance requirements referred to above and performing such other procedures as we considered necessary in the circumstances.
- Obtain an understanding of Community Action Partnership of Strafford County's internal
  control over compliance relevant to the audit in order to design audit procedures that
  are appropriate in the circumstances and to test and report on internal control over
  compliance in accordance with the Uniform Guidance, but not for the purpose of
  expressing an opinion on the effectiveness of Community Action Partnership of
  Strafford County's internal control over compliance. Accordingly, no such opinion is
  expressed.

We are required to communicate with those charged with governance regarding, among other matters, the planned scope and timing of the audit and any significant deficiencies and material weaknesses in internal control over compliance that we identified during the audit.

#### Report on Internal Control over Compliance

A deficiency in internal control over compliance exists when the design or operation of a control over compliance does not allow management or employees, in the normal course of performing their assigned functions, to prevent, or detect and correct, noncompliance with a type of compliance requirement of a federal program on a timely basis. A material weakness in internal control over compliance is a deficiency, or a combination of deficiencies, in internal control over compliance, such that there is a reasonable possibility that material noncompliance with a type of compliance requirement of a federal program will not be prevented, or detected and corrected, on a timely basis. A significant deficiency in internal control over compliance is a deficiency, or a combination of deficiencies, in internal control over compliance with a type of compliance requirement of a federal program that is less severe than a material weakness in internal control over compliance, yet important enough to merit attention by those charged with governance.

Our consideration of internal control over compliance was for the limited purpose described in the Auditors' Responsibilities for the Audit of Compliance section above and was not designed to identify all deficiencies in internal control over compliance that might be material weaknesses or significant deficiencies in internal control over compliance. Given these limitations, during our audit we did not identify any deficiencies in internal control over compliance that we consider to be material weaknesses, as defined above. However, material weaknesses or significant deficiencies in internal control over compliance may exist that were not identified.

Our audit was not designed for the purpose of expressing an opinion on the effectiveness of internal control over compliance. Accordingly, no such opinion is expressed.

The purpose of this report on internal control over compliance is solely to describe the scope of our testing of internal control over compliance and the results of that testing based on the requirements of the Uniform Guidance. Accordingly, this report is not suitable for any other purpose.

Dover, New Hampshire

bloom, McDonnell & Roberts Professional association

June 15, 2023

### SCHEDULE OF FINDINGS AND QUESTIONED COSTS FOR THE YEAR ENDED DECEMBER 31, 2022

#### A. SUMMARY OF AUDITORS' RESULTS

- 1. The auditors' report expresses an unmodified opinion on whether the financial statements of Community Action Partnership of Strafford County were prepared in accordance with GAAP.
- 2. No significant deficiencies relating to the audit of the financial statements are reported in the *Independent Auditors' Report on Internal Control Over Financial Reporting and on Compliance and other Matters Based on an Audit of Financial Statements Performed in Accordance with Government Auditing Standards*. No material weaknesses are reported.
- 3. No instances of noncompliance material to the financial statements of Community Action Partnership of Strafford County, which would be required to be reported in accordance with *Government Auditing Standards*, were disclosed during the audit.
- 4. No significant deficiencies in internal control over major federal award programs are reported in the *Independent Auditors' Report on Compliance for Each Major Program and on Internal Control Over Compliance Required by the Uniform Guidance.* No material weaknesses are reported.
- 5. The auditors' report on compliance for the major federal award programs for Community Action Partnership of Strafford County expresses an unmodified opinion on all major federal programs.
- 6. There were no audit findings that would be required to be reported in accordance with 2 CFR section 200.516(a).
- 7. The programs tested as major were: U.S. Department of Agriculture, Emergency Food Assistance Program (Food Commodities), ALN 10.569 and U.S. Department of the Treasury, Emergency Rental Assistance Program, ALN 21.023.
- 8. The threshold used for distinguishing between Type A and B programs was \$750,000.
- 9. Community Action Partnership of Strafford County was determined to not be a low-risk auditee.

#### **B. FINDINGS – FINANCIAL STATEMENTS AUDIT**

None

### C. FINDINGS AND QUESTIONED COSTS - MAJOR FEDERAL AWARD PROGRAMS AUDIT

None

#### **APPLICATION: DOVER CDBG FY25**

	APPLICANT IN	FORMATION	
Organization My Friend's Place		Tax ID 02-0407497	
Name of Program or Project Emergen	ncy Shelter and transitional H	ousing	
Name of Executive Director Susan For	rd .		
Mailing Address 368 Washington Stre	et, Dover, NH 03820		
Physical Address SAA			
Contact Person Susan Ford		Phone 603-749-3017	
E-Mail sford@myfriendsplacenh.org		Website www.myfriendsplacenh.org	
Please Identify the Type of Organization	on Applying for Funds (Note:	More than one may apply)	
☑ 501(c)(3) For-profit authorized		ed under 570.201(o)	Unit of Government
Faith-based Organization	ation Institution of Higher Education		
Other (Explain):			
Tax ID # 02-0407497			
UEI # (DUNS REPLACEMENT) NHTBI	K7J56F76	*SAM Expiration Date 2/28/	/24

#### <u>ACTIVITY or PROJECT INFORMATION</u>

#### **ACTIVITY OR PROJECT INFORMATION**

Amount of Dover CDBG funds requested for activity/project: \$ 30,625

Total amount Required to fund activity/project: \$ 60,625

Provide a <u>very brief</u> summary of the <u>activity</u> or <u>project</u> for which the funds are requested. Keep responses to one or two sentences (i.e. After School Care for K-4<sup>th</sup> grade students. Repair of homeless shelter roof.) New roof and siding of the existing barn storage building

#### **PROJECT LOCATION**

Location(s) where services will be provided or physical improvements will be made. 368 Washington Street, Dover, NH 03820

#### BENEFICIARIES

Beneficiary type: (e.g. Homeless Individuals, Low-Income Households, etc.) Homeless Men, Women and Families

#### **Beneficiaries:**

For <u>FY 2025</u> (7/1/2024 – 6/30/2025) please provide the *estimated* number of unduplicated Dover beneficiaries that will benefit from this CDBG funded activity or project, not necessarily your entire client population (Note: these numbers will be monitored during the funding year): 25

For <u>FY 2023</u> (7/1/2022 – 6/30/2023) please provide the number of unduplicated Dover beneficiaries that benefited from this activity or program, not necessarily your entire client population: 17 \* the shelters numbers are low due to closure in May to replace our sprinkler system

Were Dover CDBG funds used to fund this activity or project in FY 2024 (7/1/2023 – 6/30/2024): No If so, how much?

		CLIENT P	POPULATION
Does your organization have criteria/protocol	ls in p	lace th	at are used to determine when clients will or will not receive
assistance for this program or activity?:	ХХ	_ Yes	No
If yes, are the criteria/protocols in writing?:	XX	_ Yes	No

#### NARRATIVE - PUBLIC SERVICE ACTIVITY OR PROGRAM ONLY

Please provide a detailed description for the proposed <u>activity</u> (not the organization). This section should describe the use of funds, why the funds are needed and how the funds will ultimately benefit Dover low-moderate income individuals. Please provide a detailed description for the proposed <u>activity</u> (not the organization). This section should describe the use of funds, why the funds are needed and how the funds will ultimately benefit Rochester low-moderate income individuals.

The barn storage building is critical to how we serve our clients. We use the barn to store 3 things. 1. Donations of furniture, mattresses, bed frame, small and large kitchen appliances, washer and dryers, dishes, pots, pans, lamps, etc. We use these items for clients that are moving out of the shelter and into permanent housing as well as to restock the shelter when needs arise as well as our 4 transitional housing units. The second thing we use the barn to store is resident belongings that are either not allowed in the shelter, are over the number of items they are allowed or will not fit. For example, we will often get people that have a storage shed but not that much in it and we want them to save their funds so we will bring that over to the barn to store until they move on at no charge, or when they come with a car full of things like coolers, storage bins small appliances, game stations or the like that are not allowed in the shelter. The third thing we need the barn for is to store all our maintenance equipment such as large tools, lawn mower, compressor, paint sprayer, paint, lawn equipment, rakes, shovels, salt and sand, etc. We are in despite need this year for this rehab to be done as our insurance company will no longer ensure the barn until we replace the roof and fix the rotten facia boards and missing side shingles. See picture of barn included in the estimate. You will see moss growing on a large portion of the roof and the amount of wood rot.

Please indicate who prepared the overall cost estimate for the activity. Paragon Roofing for both roof and siding.

#### NARRATIVE - PUBLIC FACILITY ACTIVITY OR PROJECT ONLY

Please provide the following information for the proposed project (not the organization):

**Describe the nature of the project:** Rehab of the outside of the barn. This includes removal of all shingles on the roof and sides of the barn, replacing the plywood on the roof and shingles. Removal of any rotten wood from the sides of the barn and window frames and then siding all 4 walls of the barn including wrapping the window and door frames.

Describe how the project will ultimately benefit Rochester low/moderate income individuals or Rochester presumed benefit populations: Most residents who come to us need us to store some amount of their belongings in the barn, we will not be able to do this without rehabbing the barn. Most clients that come to us also need assistance with items when they move to housing, again we will not be able to do this without rehabbing the barn.

Describe how the project addresses natural hazards such as the prevention of flooding, mitigation of winter storms, potential soil erosion, etc. (if applicable) N/A

**Proposed project starting date:** As soon as funds are available, the project goes out to bid and schedules of contractors allow.

**Proposed project completion date:** Spring 2025 (This is because of the CDBG process of environment review etc., bid process and funds availability.

Provide a total project cost broken down by major phases of the project (purchase property, clearing & grading, foundation, building construction, etc.):

Note: Written estimates, <u>based upon the information provided above</u>, are required and must be submitted with this application. Estimates must be prepared by qualified individuals/companies. Please include three estimates.

We were only able to acquire one estimate in time for this grant. Most companies are not interested in writing an estimate when they know the funding will not be available for an additional year.

PERFORMANCE O	UTCOME MEASURES			
Provide the <u>outcomes</u> proposed & the <u>method of measurement</u> . You may list multiple outcomes.				
Outcome	Measurement			
Example 1: Decrease in number of "latch-key kids" Example 2: Decreased dependence on emergency care facilities for non-emergency care of low/mod adults	Example 1: # of children who participate in afterschool program  Example 2: Increase in number of low/mod income residents that seek care from health program.			
We will be able to store items from residents in the barn and save them the cost of storage fees	How much funds the residents waste on storage fees			
We will be able to keep the insurance on the barn structure	If anything is damaged in the barn it will not be covered by insurance			

#### **DESCRIPTION OF ORGANIZATION**

Please provide a description for the <u>organization or agency</u> that is undertaking the activity or project. My Friend's Place Emergency Shelter and Transitional Housing program. MFP has been serving single men, woman and families experiencing homelessness for over 30 years.

#### **AUDIT AND EVALUATION**

Does your organization have an annual CPA audit or other financial statement? Yes

If yes, please submit most recent audit or financial statements as an attachment to this application.

Is your organization evaluated by outside agencies or programs? No

If yes, please note the agency/program and how often the evaluation occurs.

BOARD OF DIRECTORS			
Name	Residence (city/town)		
FX Bruton, Esq., President	Dover, NH		
Stan Robbins, Vice President	Dover, NH		
Robert Fuller, CPA, Treasurer	Dover, NH		
Janet Insolia, Secretary	Dover, NH		
Phyllis LaPointe, Member	Barrington, NH		
John Lewis, Esq., Member	Durham, NH		
Vicki Roundy, Esq., Member	Barrington, NH		
Jacqueline Williams, Member	Dover, NH		
Brad Gould, Member	Dover, NH		
Debra Hackett, Member	Dover, NH		
Erica Johnson, Member	Dover, NH		
John Doane, Member	Barrington, NH		

Mark Bowen, Member	Greenland, NH

#### **BUDGET: ACTIVITY or PROJECT**

Use box 1 or 2 below to provide a budget for the proposed <u>activity or project</u>. Include all proposed expenses. Note: Documentation must be kept that clearly tracks the use of the CDBG funds for the requested activities.

	Α	В	A + B Total Proposed Budget	
	Dover CDBG Funds Requested	Other Funding*		
Hard Costs Note: Federal wage rates may a	apply for some projects. Appli	icants are encouraged to obta	in estimates that	
reflect Davis Bacon wage rates estimates.				
Construction				
Other (list) Barn roof	\$10,825	\$7,000	\$17,825	
Barn siding	\$19,800	\$22,000	\$42,800	
Total Hard Costs	\$30,625	\$30,000	\$60,625	
Soft Costs				
Acquisition				
Appraisals				
Design/Engineering				
Other(list):				
Total Soft Costs				
TOTAL PROPOSED BUDGET:				

<sup>\*</sup> Use the following table (*Activity or Project Funding Sources*) to identify other funding sources that will be used for this specific activity or project.

#### **ACTIVITY OR PROJECT FUNDING SOURCES**

Other Funding Sources - please indicate the source and amount of other funding committed, pending or proposed that will

be used *for this activity or project*. Do not include Dover CDBG amount requested.

Funding Source (Name(s) of funding source(s))	Committed, Pending or Proposed Amount (\$):		Total Amount (\$)	Explanation
	Committed:			
Federal:	Pending:		\$0	
	Proposed:			
	Committed:			
State:	Pending:		\$0	
	Proposed:			
	Committed:			
Local:	Pending:		\$0	
	Proposed:			
	Committed:			
Private:	Pending:		\$0	
	Proposed:			
	Committed:			
Portsmouth CDBG:	Pending:		\$0	
	Proposed:			

Rochester CDBG:	Committed: Pending: Proposed:	\$30,300	\$30,000	We propose that Dover share the cost with Rochester for the total of this project
Other:	Committed: Pending: Proposed:		\$0	
Total:	Committed: Pending: Proposed:		\$30,000	

Organizational Commitment: For public facility projects (building addition, new roof, replacement windows, etc.) – indicate

the amount of funds that the organization will be contributing to the project.

Funding Source (Name of Parent Organization)	Committed, Pending or Proposed Amount (\$)		Explanation
	Committed: Pending: Proposed:	\$0 \$0 \$0	MFP unfortunately does not have the wiggle room in our budget to afford this type of project.
Total:		\$0	

#### **BUDGET: ORGANIZATION**

Please provide a breakdown of your organization's overall annual budget. Please indicate the dates of your budget period, i.e. July 1 to June 30 or January 1 to December 31.

Budget Period: from July 1, 23 to June 30, 23	Current Year	Next Year (projected)
REVENUES		
Federal Funds	\$14,000	\$10,000
State Funds	\$112,100	\$110,000
Foundations/Private Contributions	\$77,205	\$80,000
United Way	\$19,000	\$10,000
Fundraising or other income	\$195,200	\$220,000
Other (describe) Direct Public Grants	\$20,500	\$25,000
Community Dev. Block Grant (include anticipated request)	\$37,000	\$40,000
TOTAL REVENUE	475,005	\$495,000
EXPENSES		
Salaries	\$286,612	\$293,000
Fringe Benefits	\$21,287	\$23,000
Supplies (include printing/copying)	\$15,300	\$16,500
Travel	\$1,050	\$1,300
Training & Audit	\$0	\$0
Communications	\$6,000	\$6,500
Utilities (Heat, Elec, Water, Alarm Monitoring, Dumpster etc.)	\$42,660	\$45,000
Property Repairs & Maintenance	\$29,500	\$33,000
Contract Services	\$9,420	\$10,000
Resident Support Services and Volunteer Expenses	\$1,300	\$1,400

NET (Income - Expenses)	27,207	23,800
TOTAL EXPENSES	\$447,798	\$471,200
Misc Expenses (Bank Service Fees, Association dues, permits, Resident Support Services, Volunteer Expenses, Fundraising expenses, Advertisement)	\$5,050	\$6,500
Insurance (Liability, Workers Comp, D & O	\$29,619	\$35,000

ORGANIZATION: SCHEDULE OF EXPENDITURES OF FEDERAL AWARDS

	Federal Grantor/Pass- Through Grantor/Program or Cluster Title	Federal CDFA Number	Pass-Through Entity's Identifying Number	Passed Through to Subrecipient	Total Federal Expenditures
U.S. Dept. of	FEMA			\$14,000	\$14,000
Direct Program	EFSP				
Passed Through	United Way			\$	\$
Total Expenditure of Federal Awards				\$14,000	\$14,000
NH Dept. of	DHHS			\$112,100	\$112,100
	SGIA				
Total State and Local Awards				\$112,100	\$112,100
TOTAL FEDERAL, STATE, & LOCAL ASSISTANCE				\$126,100	\$126,000

I CERTIFY THAT THE INFORMATION CONTAINED IN THIS APPLICATION IS TRUE AND CORRECT AND THAT IT CONTAINS NO FALSIFICATIONS, MISREPRESENTATIONS, INTENTIONAL OMISSIONS, OR CONCEALMENT OF MATERIAL FACTS.

SIGNATURE

DRINTED NAME

DATE

TITLE

#### FFATA Checklist (contracts \$30,000 and over)

The Federal Funding Accountability and Transparency Act (FFATA) require the Office of Management and Budget (OMB) to maintain a single, searchable website that contains information on all Federal spending awards. As part of this, the City of Dover's CDBG program requires all agencies that meet the following thresholds to report when the agencies:

- had a gross income, from all sources, over \$300,000 in the agency's previous tax year, and
- have been awarded \$30,000 and over.

Please check box, sign and date below and return form if your agency does not meet the above thresholds.

To	Be Filled Out By Dover CDBG Staff		
Award title descriptive of the funding action			
CFDA program number for grant	14.218		
Program source	CDBG		
Amount of award			
	To Be Filled Out By Agency		
Name of agency receiving award	My Friend's Place		
Address of the entity including:	368 Washington Street, Dover, NH 03820		
Place of performance including:	SAA		
Congressional district	First		
	1. Susan Ford, 60,800 Salary (\$71,624 with Fringe)		
	2.		
Total compensation and names of top five	3.		
executives*	4.		
	5.		
DUNS number	Sams Number NHTBK7J56F76 expires 2/28/24		
Central Contractors Registration (CCR) number**	Cage Code 37NQ5		

\*Must give total compensation and names of top five executives if:

(1) More than 80% of annual gross revenues are from the federal government, and those revenues are greater than \$25M annually, <u>and</u> (2) Compensation information is not already available through reporting to the SEC. \*\*Note: Because CCR registration expires annually, grantees are required to update their CCR information annually.

How do you get a DUNS number?

The unique identifier used in reporting to FFATA is the entity's Dun & Bradstreet (D&B) Data Universal Numbering System (DUNS) Number. For subgrantees, OMB has issued interim final guidance requiring such recipients to obtain a valid DUNS number.

DUNS numbers may be requested via the web at: http://fedgov.dnb.com/webform

\*\*What is a CCR and how do you register?

CCR stands for Central Contractor Registration, which is the primary registrant database for the U.S. Federal Government. CCR collects, validates, stores, and disseminates data in support of agency acquisition missions. The link to information needed to register and become familiar with CCR is provided below.

Registration information: http://www.ccr.gov/startregistration.aspx

Signature of Authorized Person

secutive

Title



#### Paragon Roofing Co. 128 Frank C Gilman Highway , Alton. NH

Phone: 603-581-4334

## Shingles and Sheathing

#### **Company Representative**

Megan Stanley Phone: (603) 581-4334 paragonroofingnh@gmail.com

Susan Ford 368 Washington Street Dover, NH 03820 (603) 534-7528 Job: Susan Ford

#### **Roofing Section**

- Remove existing shingles down to roof decking.
- Replace all new 5/8 sheathing roof deck at a price of \$135 per sheet.
- Install 6' of GAF Weatherwatch or equivalent ice and water shield at all roof eaves, valleys and roof penetrations.
- Install GAF FeltBuster or equivalent Synthetic underlayment to keep roof dry.
- Install GAF ProStart Starter Shingles along all leading edges and rake edges.
- Install GAF Timberline HD Lifetime Dimensional Shingles per specifications using 1 1/4" roofing nails.
- Install GAF Seal-A-Ridge Hip & Ridge Shingles.
- Install new ridge vent.
- Install all new aluminum drip edge.
- Install new pipe and chimney flashings as needed.
- Install all materials per manufactures specifications.
- Clean up all job related debris.
- Shingle Color: TBDDrip edge color: TBD
- Our Crews are fully insured.
- Crews will maintain safety requirement at all times during the construction process
- Satellite removal and re-installation are the responsibility of the homeowner.

\$17,825.00

#### **Siding Section**

- Remove existing siding down to wall sheathing.
- Re-Fasten any loose wood, If bad or rotten wood is discovered it will be replaced at a price of \$105 per sheet
- Install new synthetic House Wrap.
- Install all new Certainteed- (Mainstreet) / Alside Coventry Double 4" Vinyl siding
- Install all new vented soffit in eves and new solid soffit at rake edges.
- Install all new bent aluminum coil trim on all facia, rake, and perimeter trim board.
- Install 4 new exterior composite doors to match existing.
- Replace all exterior light fixtures a list of approved light fixtures will be provided for you to choose from.
- Price does not include any type of Rot repair. Any additional work will be charged on a time and material basis which is as follows \$75.00 per man Hr. and material cost plus %10.
- Install all materials per manufactures specifications
- Clean up all job-related debris.
- Install all new PVC trim on all fascia at a price of \$30 a lineal foot.

siding color: White


- Our Crews are fully insured.
- Crews will maintain safety requirement at all times during the construction process
- Paragon Roofing will NOT be responsible for reinstallation of any satellite dishes.
- This is an estimated cost and prices are subject to change.
- This quote is good for a period of 30 days if you wish to proceed with this project after the 30-day time period the quote may need to be adjusted due to fluctuation in material costs.

	TOTAL	\$60,625.00
	Starting at \$	606/month with   Acorn • APPL  APPL
Included in this contract: Please read thoroughly and understand all aspects	of this contract.	
I,, understand that this start/completion of circumstances may delay or escalate the project start and completion date. I I,, understand that the total roof cost is a profesestimate. If unforeseen issues arise additional charges may apply to comple approval of the property owner. Initials  Signs will be left on the property for the duration of the project and be remove property owner they are to be stored for pick up by an authorized representative. A 50% non-refundable deposit is due at the signing of this contract to secure	nitials ssional estimate to the best of the the job. No additional change of the properties of th	of our companies ability at the time of writter rges will be assessed without notice and
<ol> <li>Shall any leaks occur after completion of the roofing system, inspection matters, as applicable, and such circumstances shall not be grounds for membrane is installed over an existing system, contractor shall have reare a result of moisture contained from the previous roofing system.</li> <li>Paragon Roofing Co. does herby certify that the roofing work to be perfall requirements of the plans and specifications and in accordance with best interest of the customer.</li> <li>Paragon Roofing Co. agrees to provide all materials, labor, tools, and performed between the hours of 7:30am and 7:00pm Monday through agreements have been made.</li> <li>All notices, requests, demands or other communications required or performed to the parties by the email (Paragonroofingnh@gmail.com) of to the client at the address listed above or to such other address deem for the address deem and the summer of the parties or an authorication to this agreement or additional obligation by inding if evidenced in writing and signed by both parties or an authorication in the parties agree that this document is legally binding and will be gown Hampshire.</li> <li>Please NOTE: It is the responsibility of the CUSTOMER to notify all occupant for equipment by moving vehicles, trailers, boats, etc. away from the building</li> </ol>	for withholding payment of the no responsibility for water per formed, according to this conth approved manufactures spayment of the supervision required to perform Saturday or in accordance wermitted by the terms of this perform that the supervision of the su	e contract price; Provided, however, if the rochetration or mold growth which may occur as tract, will be installed in strict accordance wit pecifications and recommendations in the arm the work described above. Work will be with town ordinances unless other agreement will be given in writing and a Frank C. Gilman Hwy. Alton NH 03809 and within a timely manner.  If y in connection with this agreement will be arties.  \$25.00 per month or at the maximum rate accordance with the laws of the state of New ect start date. In addition please leave space
Company Authorized Signature		
Customer Signature	Date	

Customer Signature

Date

## HOVER Roof Measurements



### **APPLICATION: DOVER CDBG FY25**

	APPLICANT	Information	
Organization	DOVER HOUSING AUTHORITY		
Name of Program or Project	JACK BUCKLEY C	OMMONS	S ELEVATOR MODERNIZATION
Name of Executive Director	RYAN M. CROSBY		·
Mailing Address	62 WHITTIER STR	EET, DO	VER, NH 03820
Physical Address	62 WHITTIER STR	EET, DO	VER, NH 03820
Contact Person RYAN M. CI	ROSBY		Phone 603-742-5804
E-Mail RYAN@DOVE	ERHOUSINGAUTHOR	ITY.ORG	Website www.doverhousingauthority.org
Please Identify the Type of Orga	nization Applying for Funds	(Note: More	e than one may apply)
<b>⊠</b> 501(c)(3)	For-profit au	thorized und	der 570.201(o) 🔲 Unit of Government
Faith-based Organization	Faith-based Organization Institution of Higher Education		
Other (Explain):			
Tax ID# 02-6001129			
SAM UEI # P55LVAMB3DJ	5	SAM Expira	ation Date FEBRUARY 15, 2024
ACTIVITY or PROJECT INFOR	RMATION		

A CTIL (IT)	DOLECT INFORMA	TION	
ACTIVITY OF P	ROJECT INFORMA	ACTIVITY OR PROJECT INFORMATION	
Amount of Dov	er CDBG funds reques	sted for activity/project: \$	
Provide a <u>very</u> two sentences	<u>brief</u> summary of the (i.e. After School Care	activity or project for which the funds are reques for K-4 <sup>th</sup> grade students. Repair of homeless she	sted. Keep responses to one or elter roof.)
Modernizati	on of elevator in	elderly/disabled low-income residentia	l building
		PROJECT LOCATION	
Location(s) who	ere services will be pr	ovided, or physical improvements will be made.	
lack Buckle	ov Commons - 1	8 Chanel Street Dover NH 03820	

BENEFICIARIES
eneficiary type: (e.g. Homeless Individuals, Low-Income Households, etc.)
ow-income elderly, disabled individuals
eneficiaries:
or FY 2025 (7/1/2024 – 6/30/2025) please provide the estimated number of unduplicated Dover beneficiaries that whenefit from this CDBG funded activity or project, not necessarily your entire client population (Note: these numbers ill be monitored during the funding year): $32$
or FY 2023 (7/1/2022 – 6/30/2023) please provide the number of unduplicated Dover beneficiaries that benefited om this activity or program, not necessarily your entire client population: $N/A$
ere Dover CDBG funds used to fund this activity or project in FY 2024 (7/1/2023 – 6/30/2024): NO
If so, how much? N/A
CLIENT POPULATION
oes your organization have criteria/protocols in place that are used to determine when clients will or will not recei ssistance for this program or activity?:XYesNo
yes, are the criteria/protocols in writing?:X Yes No
NARRATIVE — <u>PUBLIC SERVICE</u> ACTIVITY OR PROGRAM <u>ONLY</u>
lease provide a detailed description for the proposed <u>activity</u> (not the organization). This section should describe t se of funds, why the funds are needed and how the funds will ultimately benefit Dover low-moderate incor adividuals.

#### NARRATIVE - PUBLIC FACILITY ACTIVITY OR PROJECT ONLY

Please provide the following information for the proposed project (not the organization):

Describe the nature of the project:

The building at 18 Chapel Street was built by St. John's Methodist Episcopal Church in 1875. In 1981, Dover Housing Authority purchased the Chapel Street church building and converted it into housing for the elderly and the disabled, at which time the current elevator was installed (1982). In 2021, Dover Housing Authority renamed St. John's Apartments to Jack Buckley Commons. DHA seeks CDBG funds to complete modernization of the one (1) passenger elevator located in Jack Buckley Commons, 18 Chapel St., Dover, NH.

CDBG funds are being sought for this project due to the chronic underfunding of the Federal Public Housing program over many years and decades, resulting in deferred capital needs and old, outdated equipment. Over the years the capital fund program has been chronically underfunded each year. Nationwide, the backlog of unfunded capital projects has ballooned to an estimated \$80 billion. These types of projects include repairing damaged roofs, replacing broken heating and air conditioning systems and replacing antiquated, broken

elevators — projects that directly affect the health and safety of the 1.2 million families living in public housing units across the country. DHA is not eligible to apply for CDBG funds through the CDFA because the City of Dover is a federally designated entitlement community that receives CDBG funds directly from the U.S. Department of Housing and Urban Development. However, we are an eligible recipient of these funds, and will utilize these funds to benefit residents living in Federally-subsidized housing.

During the modernization, a detailed list of parts to be replaced includes but is not limited to:

- Remove existing and install new Solid State Soft Start
- Install new hoistway tape steel selector.
- Remove existing and install new conduit, hoistway & machine room.
- Install all new wiring.
- Replace gib assemblies with new two (2) Per Panel
- Install new handicap raised character adhesive backed braille plates.
- Remove existing and install new GAL MOVFR II Closed Loop Solid State Door Operator
- Remove existing and install new Solid State Detector Screen System
- Remove existing and install new formed steel car hangers and tracks.
- Remove existing and install new door clutch assembly.

Describe how the project will ultimately benefit Dover low/moderate income individuals or Dover presumed benefit populations:

Access to an elevator is an important intervention for elderly, disabled people to remain in their homes longer. A safe, reliable elevator results in increased quality of life and financial savings (including, but not limited to home nursing care, primary healthcare services, specialized healthcare services and institutions). Increased accessibility can result in continued/longer living in own home, increased independence, safety, social participation, a decrease in falls (in stairs) and decreased social isolation and physical isolation caused by the characteristics of the building in which they live.

This project directly addresses multiple Goals and Objectives of the FY21-FY25 Consolidated Plan:

- 1. Access to Services: the modernization of the elevator at JBC will provide increased opportunities to residents of JBC by providing accessible means to safely exit their residential units for educational, health, recreational, transportation and related human services.
- 2. Renter and Homeowner Assistance: the modernization of the elevator at JBC is building rehabilitation that will allow the residents to remain in safe, secure, affordable and accessible housing.
- 3. Public Improvements: the modernization of the elevator at JBC is an emergent need and accessibility requirement of the low-income elderly and disabled population that resides in the building.
- 4. Accessibility and Transportation: the modernization of the elevator at JBC removes the architectural barrier the current 41-year-old elevator creates, allowing access to social services and employment.

Proposed project starting date: September 2024

Proposed project completion date: 28 weeks from start date; based on recent supply chain delivery and timing issues, all lead times are subject to review and change upon contract award.

Provide a total project cost broken down by major phases of the project (purchase property, clearing & grading, foundation, building construction, etc.): \$200,740

Elevator Modernization: \$111,240
Booking Process: 2 Week(s)
Survey Job Site: 2 Week(s)

• Release Orders: 1 Week(s)

• Submittal Preparation: 4 Week(s)

• Approval Process: 2 Week(s)

• Material Fabrication: 12 Week(s)

• Installation (Phase 1): 4 Week(s)

Final System Test/Punch List: 1 Week(s)

Install New Wall Panels and Aluminum Frame Ceiling with LED Light Strips: \$29,500

Additional Communication/Monitoring required by State of NH: \$10,000

Work By Other Trades: \$50,000

- Electrical
- Alarm
- HVAC
- General Builders Work

Note: Written estimates, <u>based upon the information provided above</u>, are required and must be submitted with this application. Estimates must be prepared by qualified individuals/companies. Please include three estimates.

Performance (	OUTCOME MEASURES				
Provide the <u>outcomes</u> proposed & the <u>method of measurement</u> . You may list multiple outcomes.					
Outcome	Measurement				
Example 1: Decrease in number of "latch-key kids"  Example 2: Decreased dependence on emergency care facilities for non-emergency care of low/mod adults	Example 1: # of children who participate in afterschool program Example 2: Increase in number of low/mod income residents that seek care from health program.				
Decrease in service calls by residents	Number of calls received by residents				
Decrease in costs for elevator maintenance/service calls	Total amount spent on service calls in fiscal year after elevator modernization				

DESCRIPTION OF ORGANIZATION
-----------------------------

Please provide a description for the <u>organization or agency</u> that is undertaking the activity or project.

Dover Housing Authority provides low to moderate income families, including the elderly, disabled and handicapped, the opportunity to live in decent, safe and sanitary housing within the community. DHA strives to create strong, sustainable, accessible, and inclusive communities and quality affordable homes.

#### **AUDIT AND EVALUATION**

Does your organization have an annual CPA audit or other financial statement? Yes

If yes, please submit most recent audit or financial statements as an attachment to this application. *Attached*Is your organization evaluated by outside agencies or programs? Yes

If yes, please note the agency/program and how often the evaluation occurs. Fee Accountant - At least annually

BOARD OF DIRECTORS				
Name	Residence (city/town)			
TIMOTHY GRANFIELD	Dover, NH			
MARK S. MOELLER	Dover, NH			
NOREEN BIEHL	Dover, NH			
PATRICIA SILBERBLATT	Dover, NH			
LAURIE SMITH-YOUNG	Dover, NH			

#### **BUDGET: ACTIVITY or PROJECT**

Use box 1 or 2 below to provide a budget for the proposed activity or project. Include all proposed expenses. Note: Documentation must be kept that clearly tracks the use of the CDBG funds for the requested activities.

1, Public Services			
	Α	В	A + B
	Dover CDBG Funds Requested	Other Funding*	Total Proposed Budget
Office Supplies			
Utilities			
Repairs/Maintenance			
Travel			
Salaries (List relevant positions)			
Other:			
TOTAL PROPOSED BUDGET:			

2. <u>Public Facilities</u>			
	Α	В	A + B
	Dover CDBG Funds Requested	Other Funding*	Total Proposed Budget
Hard Costs Note: Federal wage rates may reflect Davis Bacon wage rates estimates.	apply for some projects. App	olicants are encouraged to obta	in estimates that
Construction	\$200,740	\$0	\$200,740
Other (list)			· · · · · · · · · · · · · · · · · · ·
Total Hard Costs	\$200,740	\$0	\$200,740
Soft Costs			
Acquisition			
Appraisals			
Design/Engineering			
Other(list):			
Total Soft Costs			
TOTAL PROPOSED BUDGET:	\$200,740	\$0	\$200,740

<sup>\*</sup> Use the following table (Activity or Project Funding Sources) to identify other funding sources that will be used for this specific activity or project.

#### **ACTIVITY OR PROJECT FUNDING SOURCES**

Other Funding Sources - please indicate the source and amount of other funding committed, pending or proposed that will be used *for this activity or project*. Do not include Dover CDBG amount requested.

Funding Source (Name(s)) of funding source(s)).		ed, Pending or I Amount (\$):	Total Amount (\$)	Explanation
	Committed:	·		
Federal:	Pending:		\$0.00	
	Proposed:			
	Committed:			
State:	Pending:		\$0.00	
	Proposed:			
	Committed:			
Local:	Pending:		\$0.00	
	Proposed:			
	Committed:			
Private:	Pending:		\$0.00	
	Proposed:			
	Committed:			
Portsmouth CDBG:	Pending:		\$0.00	
	Proposed:			
Rochester CDBG:	Committed:		\$0.00	

	Pending:	
	Proposed:	
	Committed:	
Other:	Pending:	\$0.00
	Proposed:	
	Committed:	
Total:	Pending:	\$0.00
	Proposed:	

**Organizational Commitment:** For <u>public facility projects</u> (building addition, new roof, replacement windows, etc.) – indicate the amount of funds that the organization will be contributing <u>to the project</u>.

Funding Source (Name of Parent Organization)	Committed, Pending Amount (	3	Explanation
Dover Housing Authority	Committed: Pending: Proposed:	\$50,000	Capital Funds received from HUD are divided up between three properties (AMP 3) at a \$2,570 per unit funding calculation. DHA is proposing to obligate \$50,000 from Capital Funds to cover unforeseen costs that will be encountered during this modernization as special considerations may have to be made due to the building's historic status.
Total:		\$50,000	

#### **BUDGET: ORGANIZATION**

Please provide a breakdown of your <u>organization's</u> overall annual budget. Please indicate the dates of your budget period, i.e. July 1 to June 30 or January 1 to December 31.

Budget Period: from Jul 1 to June 30	Current Year	Next Year (projected)
REVENUES		
Federal Funds	\$1,036,387	\$1,005,851
State Funds	\$0	\$0
Foundations/Private Contributions	\$0	\$0
United Way	\$0	\$0
Fundraising or other income	\$0	\$0
Other (describe) Dwelling Rent, Interest, Misc Charges, Reserves	\$1,577,732	\$1,700,027
Community Dev. Block Grant (include anticipated request)	\$0	\$200,740
TOTAL REVENUE	\$2,614,119	\$2,906,618
EXPENSES		
Salaries	\$212,713	\$229,143

Fringe Benefits	\$105,295	\$111,472
Supplies (include printing/copying)	\$25,574	\$29,301
Travel	\$6,148	\$4,006
Training	\$9,222	\$6181
Communications	\$27,292	\$31,500
Audit	\$5,901	\$5,952
Property Maintenance	\$852,782	\$1,037,023
Service Contracts		
Construction Supplies/Materials		
Other (describe)		
TOTAL OPERATING EXPENSE — SEE ATTACHED BUDGET FOR LINE ITEMS TOTAL EXPENSES	\$2,260,313	\$2,506,321
NET (Income - Expenses)	\$78,506	\$233,297

### ORGANIZATION: SCHEDULE OF EXPENDITURES OF FEDERAL AWARDS

	Federal Grantor/Pass- Through Grantor/Program or Cluster Title	Federal CDFA Number	Pass-Through Entity's Identifying Number	Passed Through to Subreciplent	Total Federal Expenditures
U.S. Dept. of	HUD			\$472,790	\$472,790
Direct Program	Capital Funds	NH01P00350123			
Passed Through				\$	\$
Total U.S. Dept. of	HUD			\$472,790	\$472,790
U.S. Dept. of	[Agency Name]			\$	\$
Direct Program	[Program Name]				
Passed Through	[Entity Name] [Program Name]			\$	\$
Total U.S. Dept. of	[Agency Name]			\$	\$
Total Expenditure of Federal Awards				\$472,790	\$472,790
NH Dept. of	[Agency Name]			\$	\$
Total NH Dept. of	[Program Name] [Agency Name]			\$	\$
NH Dept. of	[Agency Name]			\$	\$
Total NH Dept. of	[Program Name]  [Agency Name]			\$	\$
NH Dept. of	[Agency Name]			\$	\$
NH Dept. of	[Program Name]				
Total NH Dept. of	[Agency Name]			\$	\$
Local Assistance:	[Agency Name] [Program Name]			\$	\$
Total Local Assistance:	[Agency Name]		<u> </u>	\$	\$

Total State and Local Awards		\$ \$
TOTAL FEDERAL,		\$ \$
STATE, & LOCAL		
ASSISTANCE		

I CERTIFY THAT THE INFORMATION CONTAINED IN THIS APPLICATION IS TRUE AND CORRECT AND THAT IT CONTAINS NO FALSIFICATIONS, MISREPRESENTATIONS, INTENTIONAL OMISSIONS, OR CONCEALMENT OF MATERIAL FACTS.

TITLE

11/17/2023

DATE

11/17/2023

DATE

EXECUTIVE DIRECTOR
TITLE

#### FFATA Checklist (contracts \$30,000 and over)

The Federal Funding Accountability and Transparency Act (FFATA) require the Office of Management and Budget (OMB) to maintain a single, searchable website that contains information on all Federal spending awards. As part of this, the City of Dover's CDBG program requires all agencies that meet the following thresholds to report when the agencies:

- had a gross income, from all sources, over \$300,000 in the agency's previous tax year, and
- have been awarded \$30,000 and over.

Please check box, sign and date below and return form if your agency does not meet the above thresholds.

То	Be Filled Out By Dover CDBG Staff
Award title descriptive of the funding action	
CFDA program number for grant	14.218
Program source	CDBG
Amount of award	
	To Be Filled Out By Agency
Name of agency receiving award	Dover Housing Authority
Address of the entity including:	62 Whittier Street, Dover, NH 03820
Place of performance including:	62 Whittier Street, Dover, NH 03820
Congressional district	New Hampshire 01
	1.
	2.
Total compensation and names of top five executives*	3.
executives.	4.
	5.
DUNS number	035939487
Central Contractors Registration (CCR) number**	39PC8

### How do you get a DUNS number?

The unique identifier used in reporting to FFATA is the entity's Dun & Bradstreet (D&B) Data Universal Numbering System (DUNS) Number. For subgrantees, OMB has issued interim final guidance requiring such recipients to obtain a valid DUNS number. DUNS numbers may be requested via the web at: http://fedgov.dnb.com/webform

\*\*What is a CCR and how do you register?

CCR stands for Central Contractor Registration, which is the primary registrant database for the U.S. Federal Government. CCR collects, validates, stores, and disseminates data in support of agency acquisition missions. The link to information needed to register and become familiar with CCR is provided below.

<sup>\*</sup>Must give total compensation and names of top five executives if:

<sup>(1)</sup> More than 80% of annual gross revenues are from the federal government, and those revenues are greater than \$25M annually, <u>and</u> (2) Compensation information is not already available through reporting to the SEC. \*\*Note: Because CCR registration expires annually, grantees are required to update their CCR information annually.

# HYDRAULIC PASSENGER ELEVATOR MODERNIZATION PROPOSAL

### **Dover Housing Authority**

**Jack Buckley Commons** 

18 Chapel Street Dover, NH

**Proposal Number: 10061** 

Date: 7/24/2023

### **Prepared For:**

Dover Housing Authority 62 Whittier Street Dover, NH 03820-2994

### Prepared By:

Kelly Ray

Cell: (603) 204-8900

Stanley Elevator Company, Inc.

9 Henry Clay Drive, Merrimack, NH 03054

Email: kray@stanleyelevator.com FOR SERVICE DIAL: 1-800-258-1016





Stanley Elevator Company, Inc. is pleased to offer you our proposal to furnish all labor and material required to complete the modernization of one (1) passenger elevator located in Jack Buckley Commons, 18 Chapel St., Dover, NH. The modernization work will be based on the following detail of work:

### **SCHEDULE OF EXISTING EQUIPMENT:**

	EXISTING	PROPOSED
A. ELEVATOR I.D #:	ID: NHE 1737 CAR# 1	Retain Existing
B. ELEVATOR TYPE:	Hydraulic	Retain Existing
C. CLASSIFICATION:	Passenger	Retain Existing
D. OPERATION:	Simplex	Retain Existing
E. FUNCTION:	General Public Use	Retain Existing
F. SPEED:	140 FPM	Retain Existing
G. CAPACITY:	2500 LBS.	Retain Existing
H. STOPS:	4	Retain Existing
I. OPENINGS:	Front 4 / Rear 0	Retain Existing
J. LANDINGS SERVED:	1,2,3,4	Retain Existing
K. ENTRANCE TYPE:	Single Speed / Center Opening / Power	Retain Existing
L. ENTRANCE SIZE:	42" X 84"	Retain Existing
M. MAIN LINE Voltage:	208 Volts – 3 Phase – 60 cycle	Retain Existing
N. OEM:	ESCO	
O. YEAR INSTALLED:	1982	



### MAJOR HYDRAULIC PASSENGER ELEVATOR COMPONENTS

### **MACHINE ROOM EQUIPMENT:**

1. Elevator Control: Remove Existing and Install New Non-proprietary, Microprocessor Controls

Manufactured by: Virginia Controls Inc. (VCI), Model: MH-3000 Series

2. Operation Mode: Simplex Selective Collective

3. Key Features:

Fire Service Operation

**Emergency Battery Lowering Operation** 

Inspection Service Independent Service Nudging Feature

Card Reader Provisions
Car and Hall Serial Pre-Wire

4. Motor Control: Remove Existing and Install New Solid State Soft Start

5. Selector: Install New Hoistway Tape Steel Selector

6. Electrical Conduit: Remove Existing and Install New Conduit, Hoistway & Machine Room

7. Electrical Wiring: Install All New Wiring

8. Pump / Tank: Retain Existing Pump / Tank Unit

9. Pump Motor: Retain 3 Phase AC Pump Motor

10. Valve Assembly: Retain Existing Valve Unit

11. Muffler: Retain Existing Noise Isolation Muffler

12. Oil Line / Fittings: Retain Existing

### **HOISTWAY EQUIPMENT:**

13. Manual Shut-Off: Retain Existing Shut-Off Ball Valve

14. Rupture Valve: Not Required

15. Jack/Packing: Retain Existing Jack Assembly and Packing

16. Hydraulic Fluid: Filter and Reuse Existing Hydraulic Oil

17. Car Sling: Retain Existing

Proposal # 10061

Ref Id: Mod-23941 - 7/24/2023



18. Platform: Retain Existing Platform Assembly

19. Sub Floor: Retain Existing Wood Sub Floor

20. Toe Guard: Retain Existing Toe Guard

21. Car Guide Shoes: Retain Existing Guide Shoes

22. Main Guide Rails: Retain Existing Guide Rails

23. Rail Brackets: Retain Existing Rail Brackets, Tighten Mounting Hardware

24. Buffers: Retain Existing Spring Type Buffers

25. Buffer Supports: Retain Existing Buffer Support Steel

26. Limit Switches: Remove Existing-Install New Top/Bottom Limit Switches

27. Limit Cams: Retain Existing Limit Cam Assembly

28. Stop Switch: Remove Existing and Install New Pit Stop Switch

29. Pit Ladder: Retain Existing Pit Ladder

#### LANDING ENTRANCES:

30. Frames: Retain Existing Entrance Frames

31. Door Panels: Retain Existing Door Panels

32. Header & Struts: Retain Existing Headers and Struts

33. Sills: Retain Existing Sills and Clean

34. Gibs: Replace Gib Assemblies With New, Two (2) Per Panel

35. Fascia: Retain Existing Fascia and Mounting Hardware

36. Dust Covers: Retain Existing Dust Covers

37. Handicap Plates: Install New Raised Character Adhesive Backed Braille Plates



### **CAR DOOR EQUIPMENT:**

38. Door Operator: Remove Existing and Install New GAL MOVFR II Closed Loop Solid State

**Door Operator** 

39. Door Protection: Remove Existing and Install New Solid State Detector Screen System

40. Car Hangers/Track: Remove Existing and Install New Formed Steel Car Hangers and Tracks

41. Clutch: Remove Existing and Install New Door Clutch Assembly

#### LANDING DOOR EQUIPMENT:

42. Hangers/Track: Remove Existing and Install New Formed Steel Landing Hangers and

**Tracks** 

43. Interlocks: Remove Existing and Install New Electromechanical Hoistway Door

Interlocks

44. Door Closers: Remove Existing Closers and Install New Landing Door Closers

### CAB ENCLOSURE EQUIPMENT: THE EXISTING CAB WILL BE Retained As Is

45. Shell: Retain Existing Cab Shell

46. Car Doors: Remove Existing and Install New #4 Satin Stainless Steel, Car Door

Panels - Reinforced, Drilled & Tapped

47. Car Front: Reskin Existing Car Front, Modify for New Fixtures.

48. Car Sill: Retain Existing Car Sill

49. Wall Panels: ALTERNATE NO. 1 – Install New SnapCab® Plastic Laminate Interlock

Panel System on Two Side and One Rear Wall

50. Cab Base: ALTERNATE NO. 1 - Install New Satin Stainless Steel Toe Kicks

51. Ceiling: ALTERNATE NO. 1 – Install New .Aluminum Frame with Translucent

Diffusers

52. Car Lighting: ALTERNATE NO. 1 – Install New LED Lights Strips

53. Handrails: ALTERNATE NO. 1 – Install New 2" Flat Satin Stainless Steel Handrail

with Returned Ends on New Rear Wall Panel

54. Ventilation: New Two (2) Speed Exhaust Fan

Proposal # 10061 Ref Id: Mod-23941 - 7/24/2023



55. Finished Floor: Retain Existing Finished Floor

56. Car Top Safety Rail: None Required

ALTERNATE NO. 1 - RENDERING



#### **CAR OPERATING FIXTURES:**

57. Main Car Operating Panel: Replace With New

a. Cover Plate Material: Stainless Steelb. Cover Plate Finish: #4 Satin Finish

58. Fixture Button Style: Vandal Resistant, ADA Compliant

59. Auxiliary Car Operating Panel: None Required

60. Car Position Indicator: New Digital Position Indicator to be included in the New Car

Operating Panel

61. Car Direction Indicator: Replace With New

62. Phone: Remove Existing and Install New ADA Compliant Auto Dial

Phone

63. Emergency Lighting: Remove Existing and Install New Battery Operated Emergency

Lighting in Car Operating Panel

64. Car Top Inspection Controls: Replace With New

### LANDING OPERATING FIXTURES:

65. Hall Call Station: Replace With New

a. Cover Plate Material: Stainless Steelb. Cover Plate Finish: #4 Satin Finish

66. Fixture Style: Vandal Resistant, ADA Compliant With Surface Mounted

Coverplate Reusing Existing Back Boxes, ADA Compliant

67. Digital Position Indicator: Replace With New @ Floor Level 1 Only

68. Direction Indicator Lanterns: None

69. Hoistway Access Stations: Replace With New

70. Phase I Firefighter's Service Key Switch: Replace With New



### **MISCELLANEOUS:**

71. Barricading: Standard Sectional Barricades at Active Location

72. Hoistway Protection: Not Required

73. Cleaning: Final Clean Down at Project Completion

74. Painting: Machine Room Floor

### SCHEDULE:

•	Booking Process:	2	Week(s)
•	Survey Job Site:	2	Week(s)
•	Release Orders:	1	Week(s)
•	Submittal Preparation:	4	Week(s)
•	Approval Process:	2	Week(s)
•	Material Fabrication:	12	Week(s)
•	Installation (Phase 1):	4	Week(s)
•	Final System Test/Punch List:	11	Week(s)
	TOTAL:	28	Week(s)

<sup>\*</sup>Based on recent supply chain delivery and timing issues, all lead times defined above are subject to review and change upon contract award.

**QUALIFICATIONS:** The following qualifications and clarifications apply to this proposal and the prices quoted herein:

- 1. Pricing will be held firm for Sixty (60) days from date of proposal.
- 2. Pricing includes applicable state sales tax.
- 3. Pricing does not include cost of performance / payments bond.
- 4. Pricing includes permit fees associated with elevator trades work.
- 5. Pricing includes required testing with local authorities for certification.
- 6. All passenger elevator installation work to be performed during normal hours.
- 7. All safety testing of elevator to be performed during normal hours of the trade.
- 8. Pricing includes cutting and patching of finished wall surfaces associated with our work.
- 9. All material associated with this project to be delivered to your loading dock facilities and distributed to storage space within the building during normal hours of the trade.
- 10. Stanley Elevator to have uninterrupted use of the elevator.
- 11. Stanley Elevator will not be responsible for removal or disposal of hazardous material.
- 12. Stanley Elevator will not agree to act in the capacity of a General Contractor.
- 13. Stanley Elevator will provide a twelve (12) month warranty on parts and workmanship.
- 14. Stanley Elevator Company, Inc. reserves the right to negotiate contract terms and conditions.
- 15. Costs for certification of elevator shop drawings by a registered professional engineer shall be by others.



- 16. Stanley Elevator will furnish and install standard OSHA barricades for hoistway protection. Costs for any full-height barricades, screening, and temporary protection of interior finishes in addition to standard barricades shall be by others.
- 17. Unless specifically noted above, there are no costs included in this proposal for platform running time or temporary use of the elevator during the modernization. If temporary use is required, Stanley Elevator Company, Inc. can provide additional pricing for an elevator operator, maintenance, cleanup, and testing of the equipment during the temporary use period.
- 18. Unless specifically identified above, we have not included costs for security features such as CCTV, lockouts, card readers, keypads, etc. If these features are required, additional costs may apply for Stanley Elevator Company, Inc. to provide controller provisions, traveling cable, and any additional labor to assist with final connections. Security equipment is to be provided and installed by others while we are onsite during the modernization. We must be informed of any security requirements before the elevator equipment is released for fabrication.
- 19. Any other trades work requiring the assistance of a licensed elevator mechanic will be billed on an hourly basis at \$258.00 straight time and \$478.00 overtime. If Stanley is not actively working onsite there is a 4-hour minimum.

### WORK BY OTHER TRADES – NOT INCLUDED IN THE PRICE HEREIN: Hydraulic Elevator(s)

The following represents an outline of work by other trades that <u>may</u> be required, is not included, and must be considered in support of this project:

### **Electrical:**

- 1. Provide 208 Volts 3 Phase 60 cycle AC grounded power supply, through fused, lockable safety switches in the machine room. The service/disconnect switch to be sized based on the characteristics of current elevator pump motor. The disconnect switch must be located within 18" of the strike side of the machine room door. The existing line side feeds may be reused and extended if properly configured, sized and in suitable condition.
- 2. Provide a dedicated, earth ground for high and low voltage elevator services.
- 3. Provide a 120vac 1ph 60cy 15amp branch circuit for each elevator with an enclosed externally operable fused, lockable disconnect for car lighting and accessories. Low voltage service switches to be located adjacent to the high voltage service switches.
- 4. Provide feed wires in pipe from the load side of the high and low voltage service, disconnect switches to the new elevator controls using properly sized copper conductors. Final connection at elevator controllers to be completed by Stanley Elevator, IUEC field employees.
- 5. Provide 120vac grounded service with means of disconnect for machine room power ventilation equipment as required.
- 6. Provide feed wires in pipe from the load side of an enclosed externally operable fused, lockable disconnect switch to the ventilation equipment using properly sized copper conductors.
- 7. Provide a 120vac 1ph 60cy 15amp AC grounded branch circuit with means of disconnect for elevator security cameras if they are being installed. Note: Others are to provide all wire and conduit associated with this feature.
- 8. Provide sufficient machine room lighting (min. 10' candles at the floor) with switch located inside on the strike side of the machine room door. Light fixtures to be permanently fastened to the ceiling or support surface with protective guards over bulbs.
- 9. Remove any temporary or permanent, non-elevator electrical services and associated equipment from the elevator machine rooms.

Page **9** of **13** 



- 10. Install GFI type outlets in the elevator machine room and pit. Pit outlet should be mounted at least 24" off the pit floor and properly piped to avoid potential water damage.
- 11. Provide a telephone line to the elevator machine room for communication to the elevator cab enclosures.
- 12. When Emergency Battery Lowering is installed: Per the National Electrical Code 620-91C this power source requires an isolated switch in the fused disconnect switch in the machine room that allows the disconnect switch to be placed in the "off" position without having the elevator move unexpectedly. This auxiliary dry contact switch is to be provided by others. The necessary operation of the disconnect switch auxiliary contact is that when the disconnect switch is in the normal power position, the auxiliary contact must be closed. The minimum rating of the auxiliary contact is 1 ampere @ 48 VDC. dry and isolated with a contact configuration of SPST. A sealed contact set or a contact set with generous wiping action is preferred to allow switch operations to clean the contacts. Please note (in States other than Massachusetts) when a shunt trip breaker is required a normally closed auxiliary contact must be installed on the shunt breaker to ensure that the power provided by a battery lowering device is also disconnected per National Elevator Code 2.8.3.3.2.

### Alarm:

- 1. Furnish and install smoke detector units in each lobby and in the elevator machine room as required by ANSI A17.1 2016 code.
- 2. Furnish and install a signal control module that automatically activates the machine room power vent in case of fire alarm condition if a mechanical vent system is installed.
- 3. Furnish and install signal feeds from the smoke detector panel or zone modules to the elevator machine room to facilitate fire service recall function.

### **HVAC:**

- 1. The elevator machine room temperature must be maintained between 50 and 90 degrees F with maximum 80% relative humidity, non-condensing. A passive and / or powered means of climate control may be used for this purpose. Estimated BTU output for elevator equipment will be provided for your use.
- 2. Provide hoistway and machine room ventilation to allow removal of smoke and hot gases. Hoistway may be vented directly to outside air or indirectly, through the machine room slab. The area of hoistway and machine room vents shall not be less than 3 ½% of the area of the hoistway nor less than 3 sq. ft., whichever is greater. Venting may be either passive or mechanical. If a mechanical system is installed, a normally closed damper actuated by a signal from the alarm panel will be required.

Proposal # 10061 Ref Id: Mod-23941 - 7/24/2023



### **General Builders Work:**

- 1. Provide machine room access door of pre-hung design, steel construction with 1.5 hr. fire rating. Door must be self-closing, self-locking "store room" operation.
- 2. Provide 2 hour fire rated machine room. Patch voids or cover existing walls, ceiling and exposed wood as necessary to establish the required rating.
- 3. Identify, remove and dispose of any hazardous material in the machine room and hoistway prior to commencement of our work.
- 4. If equipment requires the use of a crane to hoist material into or from the machine room, roof/machine room hatches or doors sized adequately to allow proper access are to be furnished and installed by others.
- 5. Waterproof pit as necessary.

DISCLAIMER: THE STATE OF NH WILL SOON BE FORWARDING A MANDATE TO ALL ELEVATOR COMPANIES ADVISING OF ADDITIONAL COMMUNICATION/MONITORING UPGRADES FOR ALL MODERNIZATIONS. MONITORING SERVICES AND RELATED COSTS WILL BE THE RESPONSIBILITY OF THE OWNER. WE HAVE YET TO RECEIVE THE OFFICIAL DOCUMENTATION TO THAT MANDATE; IF RECEIVED PRIOR TO THE AUTHORIZATION OF THIS QUOTE, TAKE NOTE THIS COULD RESULT IN ADDITIONAL COSTS UP TO \$10,000 WHICH ARE NOT INCLUDED IN OUR QUOTED PRICE.

Proposal # 10061 Ref Id: Mod-23941 - 7/24/2023



PRICE: Stanley Elevator Co., Inc. will perform the work as detailed above for the sum of

# BASE PRICE: <u>One Hundred Eleven Thousand Two Hundred Forty and 00/100 Dollars</u> (\$ 111,240.00)

ALTERNATE ONE: Light Strips	Install New SnapCab® Wall Panels and Aluminum Frame Ceiling with LED Add \$29,500.00 to Base Price
	Signature to Accept ALTERNATE ONE

A returned copy of this proposal and/or your purchase order referencing this proposal properly signed and dated accompanied by your down payment will be our authorization to order appropriate materials.

This proposal and acceptance when signed by the Customer and approved by an authorized representative of the Company, including the terms and conditions set forth in detail on the last page hereof, which terms and conditions are incorporated herein and expressly made a part hereof, constitutes the entire agreement between the parties. There are no representations or agreements, written or verbal between the parties other than those contained herein. This Agreement is not binding upon Stanley Elevator Company, Inc. until approved by one of its authorized representatives.

Dover Housing Authority  BY:	Stanley Elevator Company, Inc. BY: Laylı. Ray
Authorized Customer Signature	Kelly Ray Account Manager kray@stanleyelevator.com
Print Name Title	APPROVED for Stanley Elevator Company, Inc.:
	BY:
Date:	Date:



#### **TERMS AND CONDITIONS**

**Tax Payments:** In addition to the amount set forth herein, the Customer agrees to pay any tax based upon the transfer, use, ownership or possession of the Elevator or accessory equipment, whether such tax is imposed by existing law or take effect during the terms of this proposal and acceptance.

**Company Performance and Overtime:** The Company will do all work on the Elevator in a good and workmanlike manner and will perform it during its regular working hours of regular working days unless otherwise agreed to in writing; In the absence of such an agreement, all work done at overtime at the Customer's request shall be billed to the Customer at the overtime rate then and there existing.

**Exclusive Control:** The Company shall not be responsible for any damage, malfunction, or failure of any of the component parts of the Elevator or accessory equipment as a result of the repair work done under this agreement unless such parts or service shall have been supplied exclusively by the Company.

**Safe Place:** It is understood that the workman of the Company shall be given a safe place in which to work. The Company reserves the right to discontinue all work in the building whenever, in its opinion, this provision is violated. The elevator pit or any area of the elevator work, under normal conditions, does not contain hazards rendering it a permit required confined space. Should the pit be determined to require a permit, all costs involved will be billed in addition to this contract.

**Title to Repair Part:** The machinery, implements and apparatus furnished under this proposal and acceptance shall remain personal property, and the Company shall retain title thereto until final payment is made. The Company further retains the right to retake possession of the same or any part thereof at the cost of the customer if default is made in any of the payments, without regard to the manner of attachment to the realty, the acceptance of notes or the sale, mortgage or lease of the premises. It shall be the duty of the Customer to inform any party in interest of this provision.

**Payments:** Progress Payments. Based upon applications for payments submitted by Stanley, the Customer shall make progress payments to Stanley in accordance with Stanley's Standard Schedule of Values. Any deposits required for material by suppliers will be progressed accordingly.

**Background Check:** Project or site specific security requirements for background checks or drug testing must comply with Stanley Elevator's collective bargaining agreement. Unless specifically noted above, the General Contractor shall compensate Stanley Elevator for any fees or costs related to these requirements.

Salvage: All salvage material becomes the property of the Company on its removal from its existing place.

**Testing:** The Customer agrees that when Stanley is employed in the performance of required or authorized inspections and tests, such tests may impose substantially greater strains on the equipment than those experienced during normal operation and, therefore, it is agreed that Stanley shall not be liable for loss or damage to persons or property resulting from or arising out of the performance of these tests.

Accident Responsibility: The Company assumes no liability for injuries or damage to persons or property except those caused by its negligent acts or omissions. This proposal and acceptance shall not serve to relieve the Customer of his or its liability for any injuries or damages to persons or property in, on or about the Elevator. The Company shall not be liable for any loss, damage, or delay caused by strikes, lockouts, fire, explosion, theft, floods, riot, civil commotion, war, malicious mischief, act of God, or by any cause beyond its reasonable control, and in any event shall not be liable for consequential damages.

**Acceptance:** This proposal is submitted for acceptance within thirty days from date noted on page 1 and thereafter subject to change without notice.

**Recovery:** In the event Stanley retains a third party to enforce, construe or defend any of the terms and conditions of this Agreement or to collect monies due hereunder, either with or without litigation, the Customer agrees to pay all collection costs and/or attorney's fees incurred by Stanley Elevator Company, Inc.





# Otis HydroAccel™ Hydraulic Control System

11/16/2023

**CUSTOMER NAME** 

Jack Buckley Commons

**Otis Elevator Company** 

**PROJECT LOCATION** 

18 Chapel St Dover, New Hampshire **PROPOSAL NUMBER** 

F7SC7315/01

We propose to furnish labor and material to provide a microprocessor based HydroAccel control system. It is a digital closed-loop microprocessor-based control system specifically designed to meet the particular needs of modernizing hydraulic elevators.



### **Section 1**



### **DUTY**

The present capacity and speed of the elevators will be retained.

### **TRAVEL, STOPS & OPENINGS**

The present travel, stops and openings of the elevators will be retained.



### **Section 2**



### **NEW AUTOMATIC SELF-LEVELING**

The elevator shall be provided with automatic self-leveling that shall typically bring the elevator car level with the floor landings + 1/4" regardless of direction of travel. The automatic self-leveling shall correct for over travel or under travel and rope stretch.

### **NEW SPECIAL EMERGENCY SERVICE**

Special Emergency Service operation shall be provided in compliance with the latest applicable revision of the ASME/ANSI A17.1 Code.

Special Emergency Service Phase I to return the elevator(s) non-stop to a designated floor shall be initiated by an elevator smoke detector system or a keyswitch provided in a lobby fixture.

The smoke detector system, if required, is to be furnished by others. The elevator contractor shall provide contacts on the elevator controller to receive signals from the smoke detector system.

A keyswitch in the car shall be provided for in-car control of each elevator when on Phase II of Special Emergency Service.

If an elevator is on independent service when the elevators are recalled on Phase I operation, a buzzer shall sound in the car and a jewel shall be illuminated, subject to applicable codes.

### **NEW INDEPENDENT SERVICE**

When the Independent Service switch in the car operating panel is actuated; it shall cancel previously registered car calls, disconnect the elevator from the hall buttons, and allow operation from the car buttons only. Door operation shall occur only after actuation of the "DOOR CLOSE" button.

### **NEW INSPECTION OPERATION**

For inspection purposes, an enabling keyswitch shall be provided in the car operating panel to permit operation of the elevator from on top of the car and to make car and hall buttons inoperative.

### HOISTWAY ACCESS SWITCHES

An enabling keyswitch shall be provided in the car operating panel to render all car and hall buttons inoperative and to permit operation of the elevator by means of an access keyswitch adjacent to the hoistway entrance at the access landing.

### OTIS ONE PLATFORM CAPABILITY

Otis ONE is an internet of things (IoT) platform that enables advanced monitoring, big data analytics, and predictive maintenance to address potential issues before they occur, increasing elevator uptime and reducing service disruptions. Activation of these features is subject to execution of a separate Otis ONE license and subscription agreement and additional annual subscription fee of the Otis ONE Contract,



which is not included in this Contract. Further, the Otis One hardware / equipment shall remain the property of Otis.

### **Optional Otis ONE Subscription**

Otis ONE Prime Subscription Features

- IoT connection with continuous elevator data collection
- Monitoring by mechanics and OTISLINE
- Automated performance diagnostics and data analytics
- Over-the-air IoT software updates
- Otis Customer Portal access
- Real-time elevator status
- Performance & usage dashboards
- Service activity detail

### Section 3



### **POWER SUPPLY**

The power supply of 208V\_60HZ, alternating current will be retained with the new equipment arranged for this power supply.

### **NEW CONTROLLER**

A microprocessor based HydroAccel control system shall be provided to perform all the functions of safe elevator motion and elevator door control. This shall include all the hardware required to connect, transfer and interrupt power, and protect the motor against overloading. The system shall also perform group operational control.

### **NEW SOFT STARTER**

A new solid-state starter will be provided. It will be of the same power requirement and starting configuration as presently exists.

### **RETAIN PUMP MOTOR**

The existing motor shall be retained. It will be thoroughly inspected. Any components requiring replacement will be of the original manufacture or its equivalent.



### **RETAIN POWER UNIT**

The existing power unit will retained along with the existing pump, motor, valve, oil, packing, and oil line.

### **RETAIN VALVE**

Your existing valve will be retained. It will be inspected and adjusted for proper operation. Existing coil voltage of 120VAC required for retention of existing valve.

### RETAIN CYLINDER

The existing cylinder, packing, buffers, and pit steel will be retained.

### **Section 4**



### NEW CLOSED LOOP DOOR OPERATOR

Install a new closed loop door operator. Car and hoist way doors shall be power operated by means of a closed loop door operator mounted on top of the car designed to give consistent door performance with changes in temperature, wind or minor obstruction in the door track. The system continually monitors door speed and position and adjusts it accordingly to match the predetermined profile.

### **NEW DOOR-PROTECTION DEVICE**

Install a new solid state, infrared passenger protection device on the car door. Elevator doors shall be provided with a reopening device that will stop and reopen the car door(s) and hoistway door(s) automatically should the door(s) become obstructed by an object or person.

### **RETAIN AND REFURBISH INTERLOCKS**

The present interlocks will be retained, refurbished as necessary, and adjusted as necessary. A thorough examination will be made of the interlocks. All replacement components will be the original manufacture replacement parts or equal.

### RETAIN AND REFURBISH CAR DOOR TRACKS AND HANGERS

The present car door tracks and hangers shall be retained, refurbished as necessary, and inspected for proper alignment. Any adjustment required will be accomplished.

### **RETAIN HOISTWAY ENTRANCES**

The present hoistway entrances will be retained.

### RETAIN AND REFURBISH HOISTWAY DOOR TRACKS AND HANGERS

The present hoistway door tracks and hangers shall be retained refurbished as necessary, and adjusted as necessary.

### **NEW HOISTWAY DOOR RESTRICTORS**

Folding hoistway door restrictors shall be installed as necessary.



### **Section 5**



### **RETAIN HOISTWAY OPERATING DEVICES**

The existing hoistway operating devices shall be retained.

### RETAIN CAR GUIDES

The existing car guides shall be retained.

### **RETAIN CAR INTERIOR**

The present car interior shall be retained.

### **RETAIN FLOORING**

The present flooring will be retained.

#### **NEW PIT SWITCH**

An emergency stop switch shall be located in the pit accessible from the pit access door.

### RETAIN SPRING BUFFERS

The existing spring buffers shall be retained.

### **NEW ACCESS ALERT HOISTWAY SAFETY DEVICE**

We will furnish and install all the necessary components, circuitry and wiring for a new Access Alert system, which will operate on the elevator car top and pit.

Access Alert will be installed so the elevator can be controlled in a safe manner when an authorized person accesses the elevator hoistway. The Access Alert system meets all applicable safety codes.

This groundbreaking new product, Access Alert, is specifically designed to:

- Prevent work on top of the elevator without the top of car inspection station engaged properly.
- Prevents moving the elevator on inspection while personnel are in a potentially unsafe position.
- Prevent working in the elevator pit, while the pit stop switch is not engaged properly.
- Meet applicable building and elevator codes.

Similar to the seatbelt alarm in your car, Access Alert provides a constant, noticeable reminder to anyone accessing the hoistway that they need to engage the stop switch before starting work. We believe the simplicity, ease of installation, and cost-effectiveness of this product will be an important way for you to invest in improving safety inside your facility.



### Section 6



### **NEW APPLIED CAR OPERATING PANEL**

An applied car operating panel shall be furnished. The panel shall contain a bank of mechanical illuminated buttons marked to correspond with the landings served, an emergency call button, emergency stop button, door open and door close buttons and a light switch. All buttons, when applicable, to be long life LED illumination. This panel shall be equipped with a button that shall initiate two-way communication between the car and a location inside the building, switching over to another location if call is unanswered.

### **NEW EMERGENCY CAR LIGHTING**

An emergency power unit employing a 6-volt sealed rechargeable battery and totally static circuit shall be provided. The power unit shall illuminate the elevator car and provide current to the alarm bell in the event of normal power failure. The equipment shall comply with the requirements of the latest applicable revision of the ASME/ANSI A17.1 Code.

### **NEW CAR POSITION INDICATOR**

A car position indicator shall be installed. The position of the car in the hoistway shall be shown by illumination of the indication corresponding to the landing at which the car is stopped or passing.

### **Section 7**



### HALL FIXTURES

### **NEW HALL BUTTONS**

New hall buttons shall be installed at each landing. An up button and a down button at each intermediate landing and a single button at each terminal landing shall be installed. All buttons, when applicable, shall be long-life LED illumination.

### **NEW COMBINATION HALL LANTERN/POSITION INDICATOR**

Combination hall lantern/position indicators shall be installed at the main landing.



### Section 8



The following items must be performed by others and you agree to provide this work in accordance with the applicable codes and enforcing authorities:

### **WORK BY OTHERS SCHEDULING**

All "Work by Others" must either be completed prior to our manning the job or be properly scheduled as to not obstruct the progress of the project.

### AIR CONDITIONING

Provide suitable ventilation and cooling equipment, if required, to maintain the machine-room temperature between 60°F and 100°F. The relative humidity should not exceed 95 percent non-condensing.

### **BUILDING POWER**

Provide electrical power for light, tools, hoists, etc. during installation as well as electric current for starting, testing, and adjusting the elevator. Power of permanent characteristics to be provided to properly operate all the elevators concurrently scheduled to be modernized. Power must be a 3-phase 4 wire system with ground and bonded disconnects. Grounded leg delta systems are not acceptable.

### **SMOKE AND HEAT SYSTEM**

Provide elevator lobby, machine room and hoistway smoke detecting devices located as required and wired from the fire control center to a controller in the machine room. Hoistway devices are required to be made accessible from outside the elevator hoistway. Coordinate signal connections and necessary testing with the Elevator Contractor. Provide the following zones and locate signal circuits in a properly labeled junction box in the machine room:

Main Floor Recall: Provide one set of normally closed contacts that will open when any smoke sensor related to the elevators at the designated main landing senses smoke. This excludes other devices located in the machine room, hoistway or main egress floor.

Alternate Floor Recall: Provide one set of normally closed contacts that will open when the smoke sensor at the main egress floor senses smoke.

Machine Room/Hoistway Recall: Provide one set of normally closed contacts that will open when any smoke sensor located in the machine room or hoistway/pit senses smoke.

### **SPRINKLERS**

Provide code compliant sprinkler system, as required, in the hoistway, pit and machine room. If sprinklers are being installed or altered in the hoistway(s), pit or the machine rooms, a means must be provided to disconnect three-phase power before water is applied. This is usually accomplished with a shunt trip breaker that must be located outside the elevator machine room. The shunt trip breaker may be activated by heat detectors located within 24" of the sprinkler heads and arranged to trip at a lower temperature than the sprinkler heads. A heat detector is not required in the pit if the sprinkler head is within



24" of the pit floor. Heat and smoke devices in elevator hoistways must be installed with UL rated and lockable panels that are accessible for servicing from outside the hoistway. The panel interiors are to be guarded using a minimum 13 gauge metal with a pattern of maximum ¾ inch holes.

### **CUTTING AND PATCHING**

Do any cutting, (including cutouts to accommodate hall signal fixtures, entrances and/or machine room access) patching and painting of walls, floors or partitions.

### MAIN DISCONNECT

Provide a fused lockable disconnect switch or circuit breaker for each elevator per the National Electrical Code with feeder or branch wiring to the transformer. Size to suit elevator contractor. Provide a SHUNT TRIP disconnect, as required, if sprinklers are being provided. Provide suitable connections from the main disconnect to the elevator control equipment.

Electrical Feeder system to limit available short circuit to not more than 10k amps at the load side of the elevator main line disconnect.

### **GROUND WIRE**

Provide a properly sized ground wire from the elevator controller(s) to the primary building ground.

### **EMERGENCY COMMUNICATIONS – Phone Only**

Provide a continuously monitored phone line terminating at Otis controller.

### EMERGENCY COMMUNICATIONS - Voice / Video / Text

Provide a dedicated 125 volt, 15 ampere single-phase power supply with a fused SPST disconnect switch or circuit breaker, per group of elevators in the same location as the 3-phase elevator disconnect. This disconnect or breaker shall be capable of being locked in the open position per National Electrical Code or Canadian Electrical Code, as applicable. If Emergency (standby) power system is supplied this disconnect must be arranged to be feed from the same emergency (standby) power transfer switch as the elevator group. Provide a dedicated RJ45 internet network connection in each control room, minimum download speed 5Mbps per elevator, minimum upload speed 1Mbps per elevator.

Number of Elevators	Min. Download Bandwidth (Mbps)	Min. Upload Bandwidth (Mbps)
1 - 3	5	1
4	10	2

### **EMERGENCY COMMUNICATIONS - Intercom**

Provide a 120VAC 15A single phase power supply with fused disconnect switch (or circuit breaker) with GFCI outlet in machine room located as required for communications system.

### **ELEVATOR MANAGEMENT SYSTEM (EMS)**

Provide a 120VAC 15A single phase power supply with two duplex GFCI outlet and fused disconnect switch (or circuit breaker) located in areas containing EMS equipment (typically machine room, fire command center, and/or building security station). Where Web based EMS supplied, provide CAT-5 cable from elevator machine room to EMS terminal locations.

### TEMPORARY CROSS DISPATCHING (CDT)

For each group provide a 120VAC 15A single phase power supply with fused disconnect switch (or circuit breaker) with GFCI outlet located in elevator machine room.



### COMPASS

For each group provide a 120 volt AC, 15 amp, single-phase power with GFCI outlet in the machine room with fused disconnect switch (or circuit breaker) capable of being locked in the open (off) position.

### **GFCI OUTLETS**

Provide 120volt GFCI type convenience outlets in the machine room and in each pit. Provide additional non-GFCI outlet in each pit for use by sump pump. Pits subject to sprinklers shall have NEMA 4 rated fixtures if located below 48" above pit floor.

### CAR LIGHT POWER SUPPLY AND DISCONNECT

For each car provide a 120 volt AC, 15 amp, single-phase power supply with fused disconnect switch (or circuit breaker) capable of being locked in the open (off) position with feeder wiring to each controller located in the machine room.

### VIDEO DISPLAY POWER SUPPLY AND DISCONNECT

For each car provide a 120 volt AC, 15 amp, single-phase power supply with fused disconnect switch (or circuit breaker) capable of being locked in the open (off) position and with GFCI outlet located in the machine room.

### **REMOTE PANELS**

Provide required conduit, with adequate pull boxes and ells from the elevator hoistway(s) to the location or locations required to facilitate the installation of Lobby Panels, Fire Control Room Panels or Elevator Monitoring Systems. Size and number as specified by Otis. Leave a measured pull tape in the conduit. Otis to furnish and pull required conductors.

### **EMERGENCY (STANDBY) POWER**

If emergency power is available, verify and provide the following:

- a. Power that meets the load characteristic requirements of the new control system. Power that is capable of operating and providing sufficient power to non-linear elevator loads and that is capable of absorbing regenerated power resulting from running elevators with overhauling loads.
- b. Two conductors to the machine room from a normally closed auxiliary contact on the Owner's EP transfer switch. Contacts to open when power transfers to the emergency source.
- c. Two additional conductors to the machine room from an adjustable timed relay on the Owner's EP transfer switch to indicate "request to transfer" from standby to normal power.
- d. Power for 115VAC circuits that supply elevator cab lights, cab fan, communication means, EMS, Lobby Panels, and Compass dispatching systems (if applicable).
- e. Power for machine room lighting, ventilation and cooling means.

#### **ROOF LIGHTING**

Lighting is required to illuminate machine room access paths on the roof.

#### LIGHTING

Provide sufficient lighting in the buildings common areas to facilitate a safe working environment. Provide new or modify machine room lighting to provide a minimum of 19 ft. candles of illumination and new pit



lighting to provide a minimum of 10ft. candles of illumination. The machine room light switch shall be located within 18" of the lock-set side of the entry door. Pit light switches shall be adjacent to the pit ladder and a minimum of 24" above the threshold level. Lighting must have code compliant guards of either grounded metal, plastic or comparable. Pits subject to sprinklers shall have NEMA 4 rated fixtures.

### PROJECT BEING "DRIED-IN"

Work, as required, to keep the elevator lobbies, hoistway, machine room and storage area "dried-in" for the entire length of the project.

### **MACHINE ROOM ACCESS**

Provide a self-locking and self-closing door for the elevator machine room. Access door to be adequately sized to accept our equipment. Modify machine room access, as required, to comply with code and facilitate safe egress of all equipment.

### FIRE EXTINGUISHER

Provide fire extinguisher in elevator machine room.

#### NON-ELEVATOR MATERIAL IN HOISTWAY

Remove or encapsulate, as required, any non-elevator related pipes or wiring located in the elevator machine room or hoistway.

### **HOISTWAY VENTILATION**

Provide code compliant hoistway ventilation. Code requires a means to prevent the accumulation of hot air and gasses at the top of the hoistway. Pressurizing the hoistways, or providing vents from the top of the hoistway to the outside of the building usually accomplishes this. Vents shall not be less than 3 1/2% of the area of the hoistway nor less than 3 sq. ft. for each elevator car, whichever is greater. You may not vent the hoistway to the machine room. If the hoistway vents must run through the machine room, they must be enclosed in a fire rated structure and not violate clearances around our equipment.

### **HOISTWAY LEDGES**

Provide a 750 angle constructed of a non-combustible material on all ledges that are 2" greater in the hoistway, excluding multi-hatch divider beams.

### SUMP HOLE GRATING

Provide a flush grating over the sump hole located in the elevator pit.

### **STORAGE**

Provide dry, protected and secure storage space adjacent to the hoistway(s). Otis shall be compensated for material delivered that is stolen or removed from the jobsite.

### DISPOSAL

The disposal of removed elevator components; machines, controllers, ropes, hydraulic fluid, oils, buffers and packing materials from the new equipment and any and all related materials shall be the sole responsibility of the Customer or owner. If a dumpster is provided on site, we will deposit waste materials in the dumpster or at an agreed upon on-site location for removal by the Customer or owner.

### **PIT LADDERS**

Provide a pit ladder, as required, in each pit that does not have walk-in access doors. Ladder shall extend 48" above first landing access door.

### **OPERATING ELEVATORS FOR OTHER TRADES**



If we are required to operate an elevator to facilitate the work of other trades (e.g., sprinklers, smoke sensors, ledges, etc.) then we shall be compensated for this lost time and the project schedule shall also be modified.

### **EMERGENCY RETURN UNIT (ERU)**

If an ERU battery-operated lowering device is being provided with your hydraulic elevator modernization than others are to provide an auxiliary contact in either the existing lockable disconnect (if currently code compliant) or in a new code compliant lockable disconnect.

### **ASBESTOS**

Should any asbestos be found to be present in the building which is related to any of our work, it shall be the responsibility of others to monitor, abate, contain or prepare the workplace as safe for our employees to work within or about. Otis will not be responsible for working with asbestos which may be disturbed or uncontained. Otis will not be responsible for any costs associated with delay of the job should asbestos be detected or require addressing by others for us to proceed. This includes but is not limited to remobilization charges which may be applied.

### HAZARDOUS MATERIALS

You agree to notify Otis if you are aware or become aware prior to the completion of the work of the existence of asbestos or other hazardous material in any elevator hoistway, machine room, hallway or other place in the building where Otis' personnel are or may be required to perform their work. In the event it should become necessary to abate, encapsulate or remove asbestos or other hazardous material from the building, you agree to be responsible for such abatement, encapsulation or removal, and any governmental reporting, and in such event Otis shall be entitled to (i) delay its work until it is determined to Otis' satisfaction that no hazard exists and (ii) compensation for delays encountered.

### MATERIAL RESPONSIBILITY

Otis maintains no responsibility for material delivered to the jobsite. The Customer is financially responsible for all cost to replace any damaged, stolen or missing material or equipment. Otis will not be responsible for deductibles on "Builder's Risk" insurance policies. Otis will provide a change order, police report and affidavits as needed to substantiate the claim. Otis will not procure replacement equipment until a signed change order is received.

### **LOCKOUT TAG OUT**

In furtherance of OSHA's directive contained in 29 C.F.R. § 1910.147(f)(2)(i), which requires that a service provider (an "outside employer") and its customer (an "on-site employer") must inform each other of their respective lock out/tag out ("LOTO") procedures whenever outside servicing personnel are to be engaged in control of hazardous energy activities on the customer's site, Otis incorporates by reference its mechanical LOTO procedures and its electrical LOTO procedures. These procedures can be obtained at WWW.Otis.com by (1) clicking on "The Americas" tab on the left side of the website; (2) choosing "US/English" to take you to the "USA" web page; (3) clicking on the "Otis Safety" link on the left side of the page; and (4) downloading the "Lockout Tagout Policy Otis 6.0" and "Mechanical Energy Policy Otis 7.0,", or the then most current version, both of which are in .pdf format on the right side of the website page. Customer agrees that it will disseminate these procedures throughout its organization to the appropriate personnel who may interact with Otis personnel while Otis personnel are working on site at Customer's facility.

### **CONFINED SPACES**

The machine room, hoistway, pit and mezzanine ("Elevator Spaces") may be considered Permit-Required Confined Spaces as defined by the Occupational Safety and Health Organization ("OSHA"), 29 C.F.R. § 1910.146(b) and § 1926 Subpart AA. Otis has a documented process to control or eliminate hazards and



classify such Elevator Spaces as non-permit required confined spaces. In the event that the Customer, others, or unique site conditions or hazards (such as chemical manufacturing sites) require Otis to handle such Elevator Spaces as Permit-Required Confined Spaces, the Customer or owner will be responsible for supplying, at its expense, all resources, including monitoring, permitting, attendants and rescue planning associated with handling such Elevator Spaces as Permit-Required Confined Spaces. The Customer or owner is required to inform Otis of all known or potential hazards related to Elevator Spaces that Otis may be required to access prior to Otis performing any work in such spaces. Further, the Customer or owner is required to communicate any changes in the conditions associated with such Elevator Spaces or activities in or around such spaces that could introduce a hazard into such spaces.

### **Section 9**



### GENERAL REQUIREMENTS

### **EXAMINATION OF EQUIPMENT**

Except insofar as your equipment may be covered by an Otis maintenance or service contract, it is agreed that we will make no examination of your equipment other than that necessary to do the work described in this Contract and assume no responsibility for any part of your equipment except that upon which work has been done under this contract.

### **RE-MOBILIZATION**

You agree to pursue and schedule the work by other trades in a timely manner so as to not interrupt our work. Should our crew(s) have to suspend work on the job to await the conclusion of work by others not party to this contract, we shall be entitled to a re-mobilization charge of \$2,500.00. We shall also extend the stated durations to the extent that we are delayed.

### **INSURANCE**

#### **OTIS**

Otis agrees to maintain General Liability coverage in the amount of \$1,000,000 per occurrence and \$2,000,000 in the aggregate, Automobile Liability in the amount of \$1,000,000 Combined Single Limit for Bodily Injury and Property Damage, Worker's Compensation in statutory limits. Employer's Liability in the amount of \$1,000,000 for Each Accident, Each Employee – Disease. We shall maintain worker's compensation and employers' liability insurance covering our liability for injury or death sustained by our employees, and comprehensive general liability insurance.

#### **CUSTOMER**

You shall insure that all risk insurance upon the full value of the Work and material delivered to the job site is maintained at no cost to us.

### **CERTIFICATES**

If either party so requires, in writing, the other party shall furnish a copy of the certificates of insurance evidencing the above insurance coverages.



### PRE-EXISTING CONDITIONS HYDRAULIC

We have not included for any additional costs associated with identifying or correcting car weights previously increased or decreased more than the ASME code allowance of 5% of original design.

### PAYMENT AND SCHEDULE OF VALUES

You agree to be bound and pay in accordance with the supplied schedule of values. We shall be paid for our material delivery invoice prior to starting installation work. We shall be paid in full for all change orders and the base Contract amount (no less than 95%) prior to scheduling an inspection and/or turnover of the elevators to you for use. Otis reserves the right at its absolute discretion to discontinue work or not turn over elevators unless payments are current.

- Our quoted price is based on the "Initial Payment" equaling fifty percent (50%) of Contract award. This amount PLUS a fully executed subcontract must be received prior to releasing equipment for manufacturing or scheduling any other work. Refer to the "Schedule of Values" below.
- Otis will mobilize after the "Material Delivery Payment" is received. See "Schedule of Values" below.
- If Otis is directed by you to furnish any labor, service, or material that is outside of the mutually agreed upon scope of work of this Contract ("Out of Scope Work"), Otis may agree to perform such Out of Scope Work (1) subject to receipt of a written notice to proceed prior to commencement of any such Out of Scope Work; and (2) contingent upon receipt of a mutually agreed upon and executed change order within thirty (30) calendar days of such written notice to proceed. If the parties are unable to agree to terms that lead to the issuance of a mutually agreed upon and executed change order within such thirty (30) day period, Otis may suspend the Out of Scope Work. Notwithstanding any other provision, language, term or condition to the contrary, Otis shall not be liable for any project delays and/or damages, including but not limited to liquidated damages, associated with a delay in the issuance of a mutually agreed upon and executed change order.

### SUBSTANTIAL COMPLETION/"LABOR PROGRESS PAYMENTS"

- This payment is due upon substantial completion of each modernized elevator. The "Labor Progress Payment" amount shown on the SOV is divided by the total number of elevators being modernized as a part of this Contract. Substantial completion is defined as a functional elevator that is acceptable by the authority having jurisdiction as useable for temporary or general use. Any agreed upon punch-list items will be corrected within a mutually agreeable timeframe. This payment, however, is still due upon substantial completion of each elevator.
- Final retention payment shall be due within thirty (30) days after acceptance of each elevator installation. Otherwise, warranties shall be suspended or terminated at Otis' absolute discretion.
- All change orders must be executed and paid prior to scheduling a final inspection and turnover of each elevator to customer.
- Otis will not agree to any language referencing or implying "pay when paid." This Contract
  is between Otis Elevator and referenced entity. The attached payment schedule
  ("Schedule of Values") is not contingent upon said entity's ability to be paid by others or
  any other factor or event not described above.



Otis does not accept credit cards as a form of payment.

### **SCHEDULE OF VALUES:**

SCHEDULE OF VALUES			
Base Contract Amount	: \$119,478		
DUE DATE	DESCRIPTION	%	VALUE
Due within 30 days from date of invoice or prior to release of factory orders, whichever occurs first.	Engineering/Drawings/Mobilization "Initial Payment"	50	\$59,739
Due within 30 days from date of invoice or prior to installation, whichever occurs first. Installation will not commence until this material payment is made.	Materials for project "Material Delivery Payment"	25	\$29,870
Due within 30 Days from substantial completion of each elevator.	Installation labor "Labor Progress Payments"	25	\$29,869

Otis may add a surcharge to the Purchase Price to compensate for changes to import tariffs implemented **after the date hereof** by the United States government. The surcharge will be in an amount as determined by Otis that either approximates the increase in cost to the actual products imported hereunder due to such tariff increases, or in an amount that allocates the overall increases in import tariffs across Otis' United States business to this project in proportion to the amount of imported materials allocated to this project.

### LEAD TIME AND DURATION

We anticipate approximately four to six weeks engineering and procurement from receipt of approvals and down payment.

We anticipate a twelve-to-fourteen-week lead time for material manufacturing from the time the order is placed to the time material is received. This is subject to adjustment based on alternatives selected and current market conditions.

Thereafter, we expect the modernization to take approximately seven to eight weeks per car. All work will be performed during our regular working hours of our regular working days.



### **SCHEDULE**

Our proposal is based on a delivery date of December 15, 2023. If the delivery date is delayed 90 calendar days or greater, customer agrees to pay applicable factory material price increases. A fully executed change order and full payment of the price increase, in addition to full payment of the required down payment by Customer is required <u>prior to</u> the factory material being ordered and released. Additionally, if your project schedule changes and extends installation or completion of labor into a future year or year(s), Customer agrees to pay applicable labor escalation price increases. A fully executed change order regarding the labor escalation price increase must be executed prior to mobilization and the start of any work.

Due to current market conditions the availability of elevator installation labor is limited. If this proposal is not accepted within 30 days, prior to acceptance of any award Otis reserves the unilateral right to decline the award based on a review of the project schedule and our labor availability/commitments.

### **CODE CLARIFICATIONS**

**ASME A17.1 / CSA B44 (2019):** Otis' proposal meets the requirements included in the ASME A17.1 / CSA B44 2019 code, including an emergency communication system that conforms to, Requirement 2.27.1.1 for two-way voice, video & text emergency communication.

### **Work By Others**

Customer or owner will provide a dedicated RJ45 internet network connection to each elevator controller. Additional internet network details and requirements will be provided by Otis later.

#### OR

**ASME A17.1 / CSA B44 (2016 or earlier):** It is our understanding the International Building Code (IBC), 2018 Edition is NOT applicable to this project. Otis has included an emergency communication system that conforms to ASME A17.1 / CSA B44 (2016 or earlier), Requirement 2.27.1.1. It should be noted that at the present time there is a potential conflict concerning the emergency communication system requirements between IBC 2018 and ASME A17.1 / CSA B44 (Safety Code for Elevators and Escalators) and you agree to to hold Otis harmless for any claim, loss, cost, or damage in connection with any such conflict.

### **Work By Others**

Customer or owner will provide one (1) dedicated outside telephone line to the elevator machine room as described in the "Work by Others" section.

### **Clarifications:**

- Otis has not priced in any asbestos abatement in this proposal. Any asbestos training or abatement will be billed at the hourly rate stated herein.
- This proposal cost and scope is based on a final survey of the elevator with intention of moving forward with this proposal.
- There will be standby required for other trades to complete required work by other trades to meet code. Otis will work in their best efforts to coordinate with the site the required standby in the machine room, hoistway, and elevator pit. The hourly rates will be \$250.00 per mechanic per hour for additional standby and time tickets will be provided upon completion.



### Section 10



### ALTERNATE # 1 - PRE-PAYMENT DISCOUNT

- Otis will offer the below discount schedule for larger pre-payment amounts:
  - o 75% Pre-Payment 2% discount off base bid
    - Initial To Accept: X
  - o 90% Pre-Payment 3% discount off base bid
    - Initial To Accept: X

### ALTERNATE # 2 - NEW CAB INTERIOR

Otis shall provide a new cab interior that consists of new cab interior panels, ceiling, cab protection pads and handrail from a preselected option. Options will be provided upon acceptance of this option. If a selection is made outside the base selections presented that fit within this budget, a change order with an updated cost of the cab interior will be provided. Added installation time to modernization: Three (3) days

ADD: Thirty Thousand and 00/100 Dollars (\$30,000.00)

Please indicate	your intention to choose t	his option b	v initialina here:
-----------------	----------------------------	--------------	--------------------

The extent of the work to be performed is either described above or in the attached specification which is incorporated into and made a part of this document.

PRICE	\$119,478 Cost w/o Tax
	One Hundred Nineteen Thousand Four Hundred Seventy
	Eight Dollars

This price is based on a fifty percent (50%) downpayment in the amount of \$59,739.00

This proposal, including the provisions printed on the pages following, shall be a binding contract between you, or the party identified below for whom you are authorized to contract, and us when accepted by you and our authorized representative through execution of this proposal; or by your authorizing us to perform work for the project and our commencing such work. The purchase price in this proposal is subject to increase in the event commodity, fuel, and/or shipping transportation costs increase. This quotation is valid for thirty (30) days from the date of submission unless changed by us prior to a fully executed contract.

Accepted in Duplicated	Submitted by:	
		Nicole Damboise

**CUSTOMER** 

**OTIS ELEVATOR COMPANY** 



Approved by Authorized Representative	Approved by Authorized Representative
Date:	Date:
Signed: X	Signed: X
Print Name:	Print Name:
Title:	Title:
Name of Company:	



#### **TERMS AND CONDITIONS**

This Contract constitutes the entire understanding between the parties regarding the subject matter hereof and may not be modified by any terms on your order form or any other document and supersedes any prior written or oral communication relating to the same subject. Any amendment or modifications to this Contract shall not be binding upon either party unless agreed to in writing by an authorized representative of each party. Both parties agree that any form issued by you that contains any terms that are inconsistent with those contained herein shall not modify this Contract, nor shall it constitute an acceptance of any additional terms.

The work shall be performed for the agreed price plus any applicable sales, excise or similar taxes as required by law. In addition to the agreed price, you shall pay to us any future applicable tax imposed on us, our suppliers or you in connection with the performance of the work described.

This quotation is subject to change or withdrawal by us prior to written acceptance.

We warrant to you that the work performed by us hereunder shall be free from defects, not inherent in the quality required or permitted, in material and workmanship for one (1) year from the date of substantial completion. Our duty and your remedy under this warranty are limited to our correcting any such defect you report to us within the warranty period by, at our opinion, repair or replacement, provided all payments due under the terms of this Contract have been made in full. All parts used for repair or replacement under this warranty shall be good quality and furnished on an exchange basis. Printed circuit boards used for replacement parts under this warranty may be refurbished boards. Exchanged parts become our property. This warranty excludes any damage due to ordinary wear and tear and any damage due to any reason beyond our reasonable control including but not limited to vandalism, abuse, misuse, neglect, modifications not performed by us, or improper or insufficient maintenance by others. THE EXPRESS WARRANTIES SET FORTH IN THIS CONTRACT ARE THE EXCLUSIVE WARRANTIES GIVEN: WE MAKE NO OTHER WARRANTIES EXPRESS OR IMPLIED, AND SPECIFICALLY MAKE NO WARRANTY OF MERCHANTABILITY OR OF FITNESS FOR ANY PARTICULAR PURPOSE; AND THE EXPRESS WARRANTIES SET FORTH IN THIS CONTRACT ARE IN LIEU OF ANY SUCH WARRANTIES AND ANY OTHER OBLIGATION OR LIABILITY ON OUR PART.

We shall perform the work during our regular working hours of our regular working days unless otherwise agreed in writing. You shall be responsible for providing suitable storage space at the site for our material.

You shall obtain title to the equipment furnished hereunder when final payment for such equipment is received by us. In addition, you shall be granted a license to use software incorporated into such equipment solely for operating such equipment and in accordance with the terms regarding licensing further below. Further, Customer shall not have the right to take title or possession of any of Otis' tools or machinery used by Otis in providing its services or work.

Any drawings, illustrations or descriptive matter furnished with the proposal are submitted only to show the general style, arrangement and dimensions of the equipment.

Payments shall be made pursuant to the payment schedule above and on the following terms: If the work is not completed within a thirty day period, monthly progress payments shall be made based on the value of any equipment ready or delivered, if any, and labor performed through the end of the month less the agreed upon retainage and the aggregate of previous payments. We shall be paid in full for all change orders and no less than the percentage base contract amount stated above prior to scheduling an inspection and/or turnover of the elevators to you for use. The retainage shall be paid when the work is completed. We reserve the right to discontinue our work at any time until payments shall have been made as agreed and we have assurance satisfactory to us that subsequent payments will be made when due. Payments not received within thirty (30) days of the date of invoice shall be subject to interest accrued at the rate of eighteen percent (18%) per annum or at the maximum rate allowed by applicable law, whichever is less. We shall also be entitled to reimbursement from you of the expenses, including attorney's fees, incurred in collecting any overdue payments.

Any material removed by us in the performance of the work shall become our property.

Our performance is conditioned upon your securing any required governmental approvals for the installation of any equipment provided hereunder and your providing our workmen with adequate electrical power at no cost to us with a safe place in which to work, and we reserve the right to discontinue our work in the building whenever in our opinion working conditions are unsafe. If overtime work is mutually agreed upon and performed, an additional charge thereof, at our usual rates for such work, shall be added to the Contract price. The performance of our work hereunder is conditioned on your performing the preparatory work and supplying the necessary data specified on the front of this proposal or in the attached specification, if any. Should we be required to make an unscheduled return to your site to begin or complete the work due to your request, acts or omissions, then such return visits shall be subject to additional charges at our current labor rates. We disclaim any responsibility for claims or damages associated with elevator service interruptions caused by or resulting from work performed by you or others retained by you to perform work.

We shall retain a security interest in all material furnished hereunder and not paid for in full. You agree that a copy of this Contract may be used by us as a financing statement for the purpose of placing upon public record our interest in any material furnished hereunder, and you agree to execute a UCC-1 form or any other document reasonably requested by us for that purpose.

Except insofar as your equipment may be covered by an Otis maintenance or service contract, it is agreed that we will make no examination of your equipment other than that necessary to do the work described in this Contract and assume no responsibility for any part of your equipment except that upon which work has been done under this Contract.



We do not agree under our warranty to bear the cost of repairs or replacements due to vandalism, abuse, misuse, neglect, normal wear and tear, modifications not performed by us, improper or insufficient maintenance by others, or any cause beyond our control.

We shall conduct, at our own expense, the defense of any claim, suit or action alleging that, without further combination, the use by you of any equipment provided hereunder directly infringes any patent, but only on the conditions that (a) we receive prompt written notice of such claim, suit or action and full opportunity to assume the sole defense thereof, including settlement and appeals, and all information available to you for such defense; (b) said equipment is made according to a specification or design furnished by us; and (c) the claim, suit or action is brought against you. Provided all of the foregoing conditions have been met, we shall, at our own expense, either settle said claim, suit or action or shall pay all damages excluding consequential damages and costs awarded by the court therein and, if the use or resale of such equipment is finally enjoined, we shall at our option, (i) procure for you the right use of the equipment, (ii) replace the equipment with equivalent noninfringing equipment, (iii) modify the equipment so it becomes noninfringing but equivalent, or (iv) remove the equipment and refund the purchase price (if any) less a reasonable allowance for use, damage or obsolescence.

Under no circumstances shall either party be liable for special, indirect, liquidated, or consequential damages or losses of any kind including, but not limited to, loss of revenues, loss of profits, loss of rents, loss of good will, loss to business opportunity, or harm to business reputation, in contract, tort, including negligence, warranty or otherwise, notwithstanding any indemnity provision to the contrary. We will use commercially reasonable efforts to complete the work set forth herein with minimal disruption to elevator service for you and your tenants (as applicable). Notwithstanding the foregoing, the parties acknowledge that delays and disruptions in service are a normal result of the type of work described herein, and notwithstanding any other representations, warranties or indemnity obligations hereunder, we will have no liability for any direct or indirect damages resulting from interruptions in elevator service during the performance of our obligations. Neither party's liability to the other for any reason arising from this Contract shall exceed the value of the Contract

Otis shall not be liable for any loss, damage, or delay nor be found to be in default or breach due to any cause beyond it's reasonable control including, but not limited to acts of God or nature: fire: explosion; theft; floods; water; weather; traffic conditions; epidemic, pandemic, quarantine or other local, state, or federal government action in response thereto; sabotage; national emergency; act of terrorism; earthquake; riot; civil commotion; war; vandalism; national or local labor strikes, lockouts, other labor disputes; misuse, abuse, neglect, mischief, or work by others (collectively "Causes Beyond Otis' Reasonable Control"). Otis shall be allowed a reasonable amount of additional time for the performance of the Work due to Causes Beyond Otis' Reasonable Control. Otis' ability to maintain scheduled job progress is further conditioned upon the timely furnishing to Otis by Customer of completed and code compliant hoistway(s) (wellway) and machine rooms, necessary approvals and power of proper characteristics for Otis' uninterrupted use.

The products and/or services being provided may result in the collection of Personal Information. The Parties will comply with applicable Data Privacy Laws as they pertain to personal information processed in connection with activity under this Contract. "Personal Information" shall mean information and data exchanged under this Contract related to an identifiable natural person. "Processing" of Personal Information shall mean the operation or set of operations whether automated or not, performed on Personal Information such as collecting, recording, organizing, structuring, storing, adapting, altering, retrieving, consulting, using, disclosing, sharing or erasing. "Controller" shall mean the party that determines the purposes and means of processing Personal Information. With respect to any Personal Information provided by you to Otis, you shall be the Controller and you warrant that you have the legal right to share such Personal Information with Otis and you shall be responsible for all obligations relating to that data, including without limitation providing notice or obtaining consent as may be required by law. Once you have lawfully provided Personal Information to Otis, you and Otis shall become co-Controllers. Otis may share such Personal Information internally, across borders and with service providers in accordance with applicable Data Privacy Laws. Otis transfers information subject to the corporate rules of its parent company. Otis may store Personal Information provided by you on servers located and accessible globally by Otis and its parent and their services providers. The parties agree to cooperate and to take reasonable commercial and legal steps to protect Personal Information against undue disclosure. In this regard each party shall notify the other in the event of a data breach, which shall include the actual or unauthorized access to or possession of, or the loss or destruction of, Personal Information, whether intentional or accidental. The party whose system was compromised in the data breach incident shall be responsible for any notifications and associated costs. Should either party receive in any form, (i) a complaint or allegation indicating a violation of applicable data privacy law, (ii) a request seeking access to correct or delete Personal Information or (iii) an inquiry or complaint related to the processing of personal information, said party shall take reasonable commercial steps to immediately notify the other party.

Your remedies set forth herein are exclusive and our liability with respect to any contract, or anything done in connection therewith such as performance or breach thereof, or from the manufacture, sale, delivery, installation, repair or use of any equipment furnished under this contract, whether in contract, in tort, in warranty or otherwise, shall not exceed the price for the equipment or services rendered.

It is agreed that after completion of our work, you shall be responsible for ensuring that the operation of any equipment furnished hereunder is periodically inspected.

By accepting delivery of parts incorporating software you agree that the transaction is not a sale of such software but merely a license to use such software solely for operating the unit(s) for which the part was provided, not to copy or let others copy such software for any purpose whatsoever, to keep such software in confidence as a trade secret, and not to transfer possession of such part to others



except as a part of a transfer of ownership of the equipment in which such part is installed, provided that you inform us in writing about such ownership transfer and the transferee agrees in writing to abide by the above license terms prior to any such transfer.

Our work shall not include the identification, detection, abatement, encapsulation or removal of asbestos, polychlorinated biphenyl (PCB), or products or materials containing asbestos, PCB's or other hazardous substances. In the event we encounter any such product or materials in the course of performing work, we shall have the right to discontinue our work and remove our employees from the project until you have taken the appropriate action to abate, encapsulate or remove such products or materials, and any hazards connected therewith, or until it is determined that no hazard exists (as the case may require). We shall receive an extension of time to complete the work hereunder and compensation for delays encountered as a result of such situation.

This Contract constitutes the entire understanding between the parties regarding the subject matter hereof and may not be modified by any terms on your order form or any other document and supersedes any prior written or oral communication relating to the same subject. Any amendment or modifications to this Contract shall not be binding upon either party unless agreed to in writing by an authorized representative of each party. Both parties agree that any form issued by you that contains any terms that are inconsistent with those contained herein shall not modify this Contract, nor shall it constitute an acceptance of any additional terms.



November 17, 2023

Purchaser: Dover Housing Authority Location: Jack Buckley Commons

Address: 62 Whittier Street Address: 18 Chapel Street

**Dover, NH 03820-2992** Dover, NH 03820

TK Elevator Corporation (hereinafter "TK Elevator") is dedicated to delivering (hereinafter "Purchaser") the safest, highest quality vertical transportation solutions. I am pleased to present this customized Proposal (the "Proposal") in the amount of \$244,000.00 inclusive of all applicable sales and use taxes to modernize the elevator equipment described in the pages that follow at the above-referenced location.

Our modernization package is engineered specifically for your elevator system and will include the elevator mechanical and electrical components being replaced, refurbished or retained.

#### Benefits of Modernization include:

- · Increased durability and reliability
- · Improved fire and life safety features
- · Decreased waiting times
- · Reduced energy consumption
- · Reduced operational cost
- · Reduced troubleshooting time

This Proposal shall remain in effect for the next thirty (30) days unless it is revoked earlier by TK Elevator in writing. The price above is subject to escalation - even after Purchaser's acceptance of this Proposal – under certain circumstances including TK Elevator being subjected to increased charges by its suppliers for any of the applicable materials and/or components due to supply chain issues; the imposition of new or increased taxes, tariffs, or other charges imposed by applicable governmental authorities; TK Elevator being subjected to increased charges from its shippers and/or freight forwarders; any material called for in this Proposal being released into production more than 6 months following the written acceptance of this Proposal; or any work described in this Proposal is not completed by December 31, 2023.

In the event you have any questions regarding the content of this Proposal, please do not hesitate to contact me. We appreciate your consideration.

Sincerely,

Patrick Bergin Sr Account Manager patrick.bergin@tkelevator.com +1 207 3037809



#### SCOPE OF WORK

Grouping Name: Elevator 1, Elevator 2

Equipment Type: Hydraulic Speed: 60 fpm 6 Stops (6 Front /0 Rear) Capacity: 2000 lbs.

#### **Units Included**

Building Address	Nickname	TKE Serial #
18 Chapel Street	Elevator 1	

#### **Description of Work**

#### Controller

- MAX V2 Kit
- TAC 32 Controller (Includes Options listed below)
  - · 24 VDC Signal Voltage
  - · Auto Light and Fan Feature
  - · Car Independent Service
  - Car Traveling Lantern Circuitry
  - Door Bypass Operation
  - Electronic Door Detector Interface
  - Hoistway Access and Enable
  - THY Board
- Solid State Starters (6 or 12 leads) 230 VAC
- Battery Lowering in Controller
- eMax Monitoring Device Provisions

#### **Power Unit**

- 5 gallon drum of Biodegradable oil (Citgo NZ)
- 55 gallon drum of Biodegradable oil (Citgo NZ)
- EP-60 Power Unit (Submersible)

#### Jack

- Pipe Stands

#### Car

- Crosshead data tag (for existing car slings)
- 21" Toe guard
- Fan: Two Speed
- Car Top Exit Switch
- 2019 Two-way Communication Camera (dome), Ethernet Extender (kit), & Battery Backup
- Cab Wiring Material (200MK1)



#### Hoistway

- HN Boxes (per each 2 cars, grouped)
- Base Wiring Package for 2019 Code
- Steel Tape with Mounting hardware, Selector and magnets (terminal limits included)
- TAC 32 Field Friendly Wiring Package Includes single traveling cable, hoistway wiring, interlock wiring, interlock connectors, and serial wiring.

#### Pit - Reuse

#### Cab - Alternate

#### **Door Equipment**

- Micro Light 3D 2019 (Front)
- LD-16 Plus Drive Only (FRONT)
  - includes Car Top Inspection station (w/ alarm signal)
- 3D Cabsafe Components Package (Front)

#### **Car Fixtures**

- Main Car Station Includes Options Below
- Applied Panel
- Vandal Resistant Floor Buttons
- Panel Screws
- Debranded Car Station (No Logo)
- Cast Braille Plates for Car Features
- Standard Key Switch Package
  - Fan
  - Light
  - Independent
  - Stop
  - Inspection/Hoistway Enable)
- Emergency Light mounted in COP
- 2004 and later Fire Service Phase II Features (includes instructions signage)
- Handicap Signal (Passing signal)
- Two-way Communication Position Indicator
- ADA Phone System integral with COP (Rath)
- Speaker Pattern for Intercom System/ADA Phone
- Locked Service Cabinet
- Certificate Window
- Default Engravings
- GFI Outlet
- #4 Stainless Steel Finish (441)
- Emergency Light Test Button/Keyswitch
- TAC Serial Boards (Main)
- Two-way Communication Machine Room Equipment (Primary Box)
- Car Riding Lantern (Standard) #4 S/S (441)

#### **Hall Fixtures**



- Serial Boards for Hoistway Access
- Serial Boards for Hall Lanterns/PI's
- Fire Service Phase I Key Switch
- Fire Service Phase I Engraved Instructions
- Hoistway Access Switch (in Hall Station)
- Fusion Hall Lanterns (Standard) White Up/Down LED's #4 S/S (304)
- Terminal Hall Stations (Surface Mounted) with
  - Appendix O (Polycarbonate insert flame)
  - Fusion (#4 S/S (304))
- 2009 & 2010 Elevator Communications Failure add
- TAC Serial Boards, Base Charge
- Serial Boards for Front Risers
- Terminal Hall Stations (Surface Mounted) with
  - Appendix O (Polycarbonate insert flame)
  - Fusion (#4 S/S (304))
- Intermediate Hall Stations (Surface Mounted) with
  - Appendix O (Polycarbonate insert flame)
  - Fusion (#4 S/S (304))

MAX Link - Included

ADD: CAB Interior Upgrade: Interior Walls, Ceiling, and Lighting Upgrade

Add \$ 52,150.00 to Base Price If selecting ALTERNATE please initial \_\_\_\_\_

#### 1. Key Tasks and Approximate Lead Times

Key Tasks to be performed to be performed by Purchaser prior to equipment fabrication:

- a. Execution of this Proposal
- b. Payment for pre-production and engineering
- c. Approval of layout (if applicable)
- d. Execution of TK Elevator's Material Release Form

#### **Approximate Durations/Lead Times**

Contract execution (can run concurrently with layout drawing package preparation and approval)	Varies
Survey and Order of Materials (additional time required for cab, signal, entrance preparation and approval, if applicable)	4 - 6 Weeks
Fabrication time (from receipt of all approvals, fully executed contract, Material Release Form and initial progress payment)	11 Weeks
Modernization of elevator system (Per Unit): (Upon completion of all required preparatory work by others)	5 - 7 Weeks



The durations or lead times listed above are strictly approximations that can vary due to factors both within and outside of TK Elevator's control, are subject to change without notice to Purchaser and shall not be binding on TK Elevator.

#### 2. Payment Terms

50% of the price set forth in this Proposal as modified by options selected from the section entitled "Value Engineering Opportunities & Alternates" (if applicable) will be due and payable as an initial progress payment within 30 days from TK Elevator's receipt of a fully executed copy of this Proposal. This initial progress payment will be applied to project management, permits, engineering and shop drawings, submittals, and drilling mobilizations (if required). The material will not be ordered until this payment is received, and the parties have both executed this Proposal and the Material Release Form.

25% of the price set forth in this Proposal as modified by options selected from the section entitled "Value Engineering Opportunities & Alternates" (if applicable) shall be due and payable when the material described above has been furnished. Material is considered furnished when it has been received at the jobsite or TK Elevator staging facility. Supporting documentation of materials stored shall be limited to stored materials certificates of insurance and bills of lading. Receipt of this payment is required prior to mobilization of labor.

25% of the price set forth in this Proposal shall be made as progress payments throughout the life of the project. In the event TK Elevator fails to receive payment within thirty (30) days of the date of a corresponding invoice, TK Elevator reserves the right to demobilize until such a time that the payments have been brought up to date, and TK Elevator has the available manpower.

It is agreed that there will be no withholding of retainage from any billing and by the customer from any payment.

The payment terms breakdown above shall be considered the Schedule of Values for the project as written. Billing shall be submitted on or before the 25th day of the month according to the payment schedule above and accompanied by a form of G702-703 pay application/schedule of values and a conditional waiver, the format of which is hereby acknowledged and accepted.

The use of online Portals for the submission of billing shall follow the terms of the Proposal and Customer agrees to permit billing in accordance with the executed contract terms. Portal access and usage is to be provided free of additional charge to TK Elevator and any additional cost for such use is to be reimbursed to TK Elevator via a reimbursable change order immediately upon acceptance.

Purchaser agrees that TK Elevator shall have no obligation to complete any steps necessary to provide Purchaser with full use and operation of the installed equipment until such time as TK Elevator has been paid 100% both of the price reflected in this Proposal and for any other work performed by TK Elevator or its subcontractors in furtherance of this Proposal. Purchaser agrees to waive any and all claims to the turnover and/or use of that equipment until such time as those amounts are paid in full.

Proposal price:		\$244,000.00
Initial progress payment:	(50%)	\$122,000.00
Material furnished:	(25%)	\$61,000.00



Total of remaining progress (25%) \$61,000.00 payments:

Any work that Purchaser may require prior to turnover of the equipment that is outside of the scope described in this Proposal - other than Temporary Use as described below - will be performed only after the full execution of a mutually agreeable change order and only at the following rates:

Mechanic (Standard) per hour	\$400.00
Mechanic (OT) per hour	\$681.00
Team (Standard) per hour	\$720.00
Team (OT) per hour	\$1,226.00

Rates are not inclusive of any per diem, mileage or other expenses which may be dependent on jobsite location.

#### 3. Warranty

TK Elevator warrants any equipment it installs as described in this Proposal against defects in material and workmanship for a period of one (1) year from the date of Purchaser's execution of TK Elevator's "Final Acceptance Form" on the express conditions that all payments made under this Proposal and any mutually agreed-to change orders have been made in full and that such equipment is currently being serviced by TK Elevator. In the event that TK Elevator's work is delayed for a period greater than six (6) months, the warranty shall be reduced by the amount of the delay. This warranty is in lieu of any other warranty or liability for defects. TK Elevator makes no warranty of merchantability and no warranties which extend beyond the description in this Proposal, nor are there any other warranties, expressed or implied, by operation of law or otherwise. Like any piece of fine machinery, the equipment described in this Proposal should be periodically inspected, lubricated, and adjusted by competent personnel. This warranty is not intended to supplant normal maintenance service and shall not be construed to mean that TK Elevator will provide free service for periodic examination, lubrication, or adjustment, nor will TK Elevator correct, without a charge, breakage, maladjustments, or other trouble arising from normal wear and tear or abuse, misuse, improper or inadequate maintenance, or any other causes other than defective material or workmanship. In order to make a warranty claim, Purchaser must give TK Elevator prompt written notice at the address listed on the cover page of this Proposal and provided all payments due under the terms of this Proposal and any mutually agreed to written change orders have been made in full, TK Elevator shall, at its own expense, correct any proven defect by repair or replacement. TK Elevator will not, under any circumstances, reimburse Purchaser for cost of work done by others, nor shall TK Elevator be responsible for the performance of any equipment that has been the subject of service, repair, replacement, revisions or alterations by others. If there is more than one (1) unit which is the subject of work described in this Proposal, this section shall apply separately to each unit as accepted.

#### 4. Preventative Maintenance Program

This Proposal does not include any maintenance, service, repair or replacement of the equipment or any other work not expressly described herein. TK Elevator may submit a separate proposal to Purchaser covering the maintenance and repair of this equipment to be supplied to Purchaser at an additional cost. In the event the Purchaser and TK Elevator have a new or existing maintenance Agreement in effect at the time of the acceptance of this proposal and/or during



the scope of this work, the terms of the Agreement shall remain in full force and effect throughout the performance of this scope of work and continue throughout the duration of the stated term in that Agreement.

#### 5. Work Not Included

There are certain items that are not included in this Proposal, many of which must be completed by Purchaser prior to and as a condition precedent to TK Elevator's performance of its work as described in this Proposal. In order to ensure a successful completion of this project, it shall be solely Purchaser's responsibility to coordinate its own completion of those items with TK Elevator. The following is a list of those items that are not included in this Proposal:

#### A. Hoistways and Equipment Rooms

- 1. Purchaser shall provide the following:
  - a. A dry legal hoistway, properly framed and enclosed, and including a pit of proper depth and overhead. This is to include steel safety beam, inspection or access platforms, access doors, sump pump, lights, waterproofing and venting as required; dewatering of pit(s) and required permanent screening/
  - b. A dry legal machine/control room, with clear rollable access adequate for the elevator equipment, including floors, trap doors, properly sized legal machine room doors, gratings, machine room or roof access platforms, roof/loading protection, ladders, railings, foundations, all hoist beams, lighting, ventilation sized per the TK Elevator shop drawings and/or code requirements. Purchaser must maintain machine/control room (or machine/control space within the shaft for MRL equipment) temperature between 55 and 90 degrees Fahrenheit, with relative humidity less than 95% non-condensing at all times.
  - c. Adequate bracing of entrance frames to prevent distortion during wall construction.
  - d. All grouting, fire caulking, cutting, x-ray and removal of walls and floors, patching, coring, setting of sleeves/knockouts, penetrations and painting (except as specified) and removal of obstructions required for elevator work; along with all proper trenching and backfilling for any underground piping and/or conduit.
  - e. All labor and materials necessary to support the full width of the hoistway at each landing for anchoring or welding TK Elevator sill supports, steel angles, sill recesses;
  - f. The furnishing, installing and maintaining of the required fire rating of elevator hoistway walls, including the penetration of firewall by elevator fixture boxes;
  - g. Ensuring that the elevator hoistways and pits are dewatered, cleaned and properly waterproofed;

#### B. Electrical and Life Safety:

- 1. Purchaser shall provide a dedicated, analog telephone or data line to the elevator telephone or communication device; one additional data line per group of elevators for diagnostic capability wired to designated controller; This Proposal includes the installation of an in-car emergency elevator communication system for the benefit of the deaf, hard of hearing and speech impaired (the "Multimedia Equipment") in accordance with the current applicable requirements of both the International Building Code and ASME A17.1. Purchaser shall provide one permanent 110V 20 amp circuit with all piping and wiring to controller for the emergency elevator communication system. This Proposal does not, however, include the monitoring of any communications to and from that Multimedia Equipment and Purchaser (and any end user of the units) expressly acknowledge that it is solely their responsibility to ensure that any and all such communications are appropriately monitored in accordance with all applicable rules, codes, statutes and/or laws as a condition precedent to turnover of the units including but not limited to a modem and internet connection and a minimum of four (4) hours of battery backup for all communications.
- 2. Purchaser shall provide the following:



a. suitable connections from the power main to each controller and signal equipment feeders as required, including necessary circuit breakers and fused mainline disconnect switches per N.E.C. prior to installation. Suitable power supply capable of operating the new elevator equipment under all conditions;

b. piping and wiring to controller for mainline power, car lighting, and any other building systems that interface with the elevator controls per N.E.C. Articles 620-22 and 620-51;

- c. any required hoistway / wellway, machine room, pit lighting and/or 110v service outlets;
- d. conduit and wiring for remote panels to the elevator machine room(s) and between panels. Remote panels required by local jurisdictions are not included in this proposal;
- e. a bonded ground wire, properly sized, from the elevator controller(s) to the primary building ground; and all remote wiring to the outside alarm bell as requested by all applicable code provisions;
- f. installed sprinklers, smoke/heat detectors on each floor, machine room and hoistways / wellways, shunt trip devices (not self-resetting) and access panels as may be required as well as normally open dry contacts for smoke/heat sensors, which shall be terminated by Purchaser at a properly marked terminal in the elevator controller:
- g. a means to automatically disconnect the main line and the emergency power supply to the elevator prior to the application of water in the elevator machine room that shall not be self-resetting;
- h. emergency power supply including automatic time delay transfer switch and auxiliary contacts with wiring to the designated elevator controller and along with electrical cross connections between elevator machine rooms for emergency power purposes;
- i. the following emergency power provisions are not included: interface in controller, pre-testing and testing, emergency power keyswitches;
- j. emergency power operation is included as part of the design of the elevator control system and based on each car in the group only, to properly sequence, one at a time to the programmed landing, and park. The design requires that the generator, transfer switch, and related circuitry are sufficient to run this function or any other function for any building other system that is associated with this project. In the event that the generator, transfer switch, and related circuitry are not sufficient, TK Elevator will provide Purchaser with a written change order for Purchaser's execution.
- k. a dry set of contacts which close 20 seconds prior to the transfer from normal power to emergency power or from emergency power to normal power whether in test mode or normal operating conditions in the event that an emergency power supply will be provided for the elevator;
- I. confirmation that the emergency standby power generator and/or building can accept the power generated to and from the elevator during both Hi-Speed and Deceleration. In cases where the generator and/or building load is not electrically sized to handle the power return from the regen drive, additional separate chopper and resistor units are available for purchase but not included in this proposal. The additional chopper and resistor units allow regenerated power to be dissipated in the resistor bank and not sent back into the building grid.

#### C. Miscellaneous:

- 1. Purchaser shall provide all work relating to the finished cab flooring including, but not limited to, the provision of materials and its installation to comply with all applicable codes;
- 2. Hydraulic jack replacement:
  - a. the excavation of the elevator cylinder well hole in the event drilling is necessary through soil that is not free from rock, sand, water, building construction members and obstructions. Should obstructions be encountered, TK Elevator will proceed only after written authorization has been received from the Purchaser. The contract price shall be increased by the amount of additional labor at TK Elevator's standard labor rates as per the local office along with any additional expenses and materials required;
  - b. adequate ingress and egress, including ramping, for rail-mounted or truck-mounted drill rig;



- c. Purchaser is responsible for pumping truck contractor to remove and dispose of spoils from the site. In the event that unforeseen and unfavorable below ground conditions are encountered, including but not limited to concrete around the cylinder, construction debris, adverse water and/or soil conditions, erosion, cavitations, oil contamination, or circumstances necessitating increased hole depth, etc., which require the employment of specialized contractors, TK Elevator shall immediately advise the Purchaser and costs will be extra to the contract;
- d. in ground protection systems other than TK Elevator's standard HDPE or PVC protection system with bottomless corrugated steel casing;
- e. any required trenching and backfilling for underground piping or casings, and conduit as well as any compaction, grouting, and waterproofing of block-out;
- f. engineering, provision and installation of methane barriers or coordination/access;
- g. access to 2" pressurized water supply within 100'-0" of the jack hole location;
- h. a safe, accessible storage area for placement of D.O.T. 55 gallon containers for the purpose of spoils containment; obtaining of local environmental or disposal permits
- i. any spoils or water testing;

#### 6. Working Hours, Logistics and Mobilization

- a. All work described in this Proposal shall be performed during TK Elevator's regular working days defined as Monday thru Friday and excluding IUEC recognized holidays and regular working hours defined as those hours regularly worked by TK Elevator modernization mechanics at the TK Elevator branch office that will provide labor associated with the performance of the work described in this Proposal unless otherwise specified and agreed to in writing by both TK Elevator and Purchaser (hereinafter TK Elevator's regular working days and regular working hours shall be collectively defined as "normal working hours"). TK Elevator shall be provided with uninterrupted access to the elevator hoistway and machine room areas to perform work during normal working hours.
- b. Purchaser shall provide on-site parking to all TK Elevator personnel at no additional cost to TK Elevator.
- c. Purchaser shall provide traffic control, lane closures, permits and flagmen to allow suitable access/unload of tractor trailer(s).
- d. Purchaser agrees to provide unobstructed tractor-trailer access and roll-able access from the unloading area to the elevator or escalator hoistways or wellways (as applicable).
- e. Purchaser will be required to sign off on the Material Release Form, which will indicate the requested delivery date of equipment to the site. If Purchaser is not ready to accept delivery of the equipment within ten (10) business days of the agreed upon date, Purchaser will immediately make payments due for equipment and designate an area adjacent to the elevator shaft where Purchaser will accept delivery. If Purchaser fails to provide this location or a mutually agreeable alternative, TK Elevator is authorized to warehouse the equipment at the TK Elevator warehouse or designated distribution facility at Purchaser's risk and expense. Purchaser shall reimburse TK Elevator for all costs due to extra handling and warehousing. Storage beyond ten (10) business days will be assessed at a rate of \$100.00 per calendar day for each unit listed in this Proposal, which covers storage and insurance of the elevator equipment and is payable prior to delivery.
- f. Purchaser agrees to provide a dry and secure area adjacent to the hoistway(s) at the ground level for storage of the elevator equipment and tools within ten (10) business days from receipt at the local TK Elevator warehouse. Any warranties provided by TK Elevator for vertical transportation equipment will become null and void if equipment is stored in any manner other than a dry, enclosed building structure. Any relocation of the equipment as directed by Purchaser after initial delivery will be at Purchaser's expense.



- g. TK Elevator includes one mobilization to the jobsite. A mobilization fee of \$5,000.00 per crew per occurrence will be charged for pulling off the job or for any delays caused by others once material has been delivered and TK Elevator's work has commenced.
- h. Access for this project shall be free and clear of any obstructions. A forklift for unloading and staging material shall also be provided by Purchaser at no additional cost.
- i. Purchaser shall provide an on-site dumpster. TK Elevator will be responsible for cleanup of elevator/ escalator packaging material; however, composite cleanup participation is not included in this Proposal.
- j. The hiring of a disposal company which MUST be discussed prior to any material being ordered or work being scheduled. TK Elevator will provide environmental services ONLY if this is specifically included under the "Scope of Work" section above. TK Elevator assumes no responsibility and/or liability in any way whatsoever for spoils or other contamination that may be present as a result of the cylinder breach and/or other conditions present on the work site.
- k. One or more of the units described in this Proposal will be out of service and unavailable to move passengers and/or property during entire duration of the performance of the work described in this Proposal until re-certified by the applicable authority(ies) having jurisdiction and in good standing with payment schedules.
- I. If site specific rules and regulations classify the elevator pit as confined space, elevator pits will need to reclassify a permit-required space to a non-permit required space prior to mobilization.

#### 7. Temporary Use, Inspection and Turnover

- a. Unless required by specification, TK Elevator will not provide for "temporary use" of the elevator(s) described in this Proposal prior to completion and acceptance of the complete installation. Temporary use shall be agreed to via a change order to this Proposal which shall require Purchaser's execution of TK Elevator's standard Temporary Use Agreement. Cost for temporary use of an elevator shall be \$200.00 per calendar day per hydraulic elevator and \$250.00 per calendar day for each traction elevator for rental use only, excluding personnel to operate. All labor and parts, including callbacks required during the temporary use period will be billed at TK Elevator's standard local billing rates. In the event that an elevator must be provided for temporary use, TK Elevator will require 30 days to perform final adjustments and re-inspection after the elevator has been returned to TK Elevator with all protection, intercoms and temporary signage removed. This duration does not include any provisions for finish work or for repairs of same, which shall be addressed on a project-by-project basis. Cost for preparation of controls for temporary use, refurbishment due to normal wear and tear, readjustment and reinspection is \$5,000.00 per elevator up to 10 floors. For projects above 10 stops, an additional cost of \$1,500.00 / 10 floors shall apply. These costs are based on work performed during normal working hours. Temporary use excludes vandalism or misuse. Any required signage, communication devices, elevator operators, and protection are not included while temporary use is being provided. All overtime premiums for repairs during the temporary use period will be billed at TK Elevator's local service billing rates.
- b. The Proposal price set forth above includes one (1) inspection per unit by the applicable authority having jurisdiction if required by the government of the locality where the equipment is located. In the event the equipment fails that inspection due to no fault of TK Elevator, TK Elevator will charge Purchaser for both the cost of each re-inspection which shall be \$1,500.00 and a remobilization fee which shall be \$5,000.00 via change order prior to scheduling a re-inspection.
- c. Upon notice from TK Elevator that the installation and/or modernization of the equipment is complete, Purchaser will arrange to have present at the jobsite a person authorized to make the final inspection and to execute TK Elevator's "Final Acceptance Form." The date and time that such person will be present at the site shall be mutually agreed upon but shall not be more than ten (10) business days after the date of TK Elevator's notice of completion to Purchaser unless both TK Elevator and Purchaser agree to an extension of that



ten (10) day period in writing. Such final inspection and execution of TK Elevator's "Final Acceptance Form" shall not be unreasonably delayed or withheld.

- d. Should the Purchaser or the local authority having jurisdiction require TK Elevator's presence at the inspection of equipment installed by others in conjunction with the work described in this Proposal, Purchaser agrees to compensate TK Elevator for its time at TK Elevator's current billing rate as posted at its local office.
- e. At the conclusion of its work, TK Elevator will remove all equipment and unused or removed materials from the project site and leave its work area in a condition that, in TK Elevator's sole opinion, is neat and clean.
- f. Purchaser agrees to accept a live demonstration of equipment's owner-controlled features in lieu of any maintenance training required in the bid specifications.
- g. Purchaser agrees to accept TK Elevator's standard owner's manual in lieu of any maintenance, or any other, manual(s) required in the bid specifications.

#### 8. MAX

MAX is a cloud based Internet of Things (IoT) platform that we, at our election, may connect to your elevators and escalators by means of installation of a remote-monitoring device or modem (each a "device"). MAX will analyze the unique signal output of your equipment 24/7 and when existing or potential outages are identified, MAX will automatically communicate with our dispatch centers. When appropriate, the dispatch center will alert our technicians during normal working hours. These MAX alerts provide the technician with precise diagnostics detail, which greatly enhances our ability to fix your equipment right the first time, MAXimizing the equipment uptime.

- a. Purchaser authorizes TK Elevator and its employees to access purchaser's premises to install, maintain and/or repair the devices and, upon termination of the service agreement, to remove the same from the premises if we elect to remove.
- b. TK Elevator is and shall remain the sole owner of the devices and the data communicated to us by the devices. The devices shall not become fixtures and are intended to reside where they are installed. TK Elevator may remove the devices and cease all data collection and analysis at any time.
- c. If the service agreement between TK Elevator and Purchaser is terminated for any reason, TK Elevator will automatically deactivate the data collection, terminate the device software and all raw data previously received from the device will be removed and/or expunged or destroyed.
- d. Purchaser consents to the installation of the devices in your elevators and to the collection, maintenance, use, expungement and destruction of the daily elevator data as set forth in this agreement.
- e. The devices installed by TK Elevator contain trade secrets belonging to us and are installed for the use and benefit of our personnel only.
- f. Purchaser agrees not to permit purchaser personnel or any third parties to use, access, tamper with, relocate, copy, disclose, alter, destroy, disassemble or reverse engineer the device while it is located on purchaser's premises.
- g. The installation of this equipment shall not confer any rights or operate as an assignment or license to you of any patents, copyrights or trade secrets with respect to the equipment and/or any software contained or imbedded therein or utilized in connection with the collection, monitoring and/or analysis of data.

#### 9. Additional Terms and Conditions

- a. In no event shall TK Elevator be responsible for liquidated, consequential, indirect, incidental, exemplary, and special damages associated with the work described in this Proposal.
- b. This Proposal is made without regard to compliance with any special purchasing, manufacturing or construction/installation requirements including, but not limited to, any socio-economic programs, such as small



business programs, minority or woman owned business enterprise programs, or local preferences, any restrictive sourcing programs, such as Buy American Act, or any other similar local, state or federal procurement regulations or laws that would affect the cost of performance. Should any such requirements be applicable to the work described in this Proposal, TK Elevator reserves the right to modify this Proposal or rescind it altogether. c. TK Elevator is an equal opportunity employer.

d. TK Elevator's performance of the work described in this Proposal is contingent upon Purchaser furnishing TK Elevator with any and all necessary permission or priority required under the terms and conditions of government regulations affecting the acceptance of this Proposal or the manufacture, delivery or installation of the equipment. All applicable sales and use taxes, permit fees and licenses imposed upon TK Elevator as of the date of the Proposal are included in the price of the Proposal. Purchaser is responsible for any additional applicable sales and use taxes, permit fees and licenses imposed upon TK Elevator after the date of the Proposal or as a result of any law enacted after the date of the Proposal.

e. All taxes, tariffs, duties, permit and/or license fees imposed upon TK Elevator as of the date of the execution of this Proposal are included in the price of the Proposal. After the date of acceptance of this Proposal and in addition to the Proposal price, Purchaser is also responsible to pay TK Elevator for any new (or any increase in): (1) applicable taxes, tariffs, duties, permit and/or license fees; (2) charges from its suppliers for any of the applicable materials and/or components: (A) due to supply chain issues, the imposition of new or increased taxes, tariffs, or other charges by applicable governmental authorities; (B) if the release of materials called for in this Proposal occurs after the mileston mentioned earlier in this Proposal; and/or (C) if the completion of work called for in this Proposal occurs after the milestone mentioned earlier in this Proposal; and/or (3) charges from TK Elevator's shippers and/or freight forwarders.

f. Purchaser agrees to provide TK Elevator's personnel with a safe place in which to work and TK Elevator reserves the right to discontinue work at the jobsite whenever, in TK Elevator's sole opinion, this provision is being violated. g. The pricing set forth in this Proposal assumes that the elevator pits will not be classified as a confined space. TK Elevator will follow its standard safety policy and procedures. Any job specific safety requirements over and above TK Elevator's standard practices and policies may require additional costs.

h. TK Elevator will furnish and install all equipment in accordance with the terms, conditions, scope and equipment nomenclature as noted herein. Requested changes or modifications to such provisions will require a written change order issued on the Purchaser's letterhead and accepted by TK Elevator in writing prior to the execution of such work. This change order shall detail the current contract price, the amount of the change, and new contract value.

i. This Proposal does not include a schedule for the work described and any such schedule shall be mutually agreed upon by an authorized representative of both TK Elevator and Purchaser in writing before becoming effective.

j. In the event asbestos material is knowingly or unknowingly removed or disturbed in any manner at the jobsite, Purchaser shall monitor TK Elevator's work place and prior to and during TK Elevator's manning of the job, Purchaser shall certify that asbestos in the environment does not exceed .01 fibers per cc as tested by NIOSH 7400. In the event TK Elevator's employees or those of TK Elevator's subcontractors are exposed to an asbestos hazard, PCP's, lead or other hazardous substances, Purchaser agrees, to the fullest extent permitted by law, to indemnify, defend, and hold TK Elevator harmless from all damages, claims, suits, expenses, and payments resulting from such exposure. Identification, notification, removal and disposal of asbestos containing material, PCP's lead or other hazardous substances are the responsibility of the Purchaser.

k. TK Elevator retains title to and a security interest in all equipment it supplies – which TK Elevator and Purchaser agree can be removed without material injury to the real property – until all payments including deferred payments and any extensions thereof, are made. In the event of any default by Purchaser on any payment, or any other provision of this Proposal, TK Elevator may take immediate possession of the equipment and enter upon the premises where it is located – without legal process – and remove such equipment or portions thereof,



irrespective of the matter of its attachment to the real estate or the sale, mortgage or lease of the real estate. Pursuant to the Uniform Commercial Code, and at TK Elevator's request, Purchaser agrees to execute any financial or continuation statements which may be necessary for TK Elevator to file in public offices in order to perfect TK Elevator's security interest in such equipment.

- I. TK Elevator reserves the right to assign payments owed to TK Elevator under this Proposal.
- m. TK Elevator shall not be liable for any loss, damage or delay caused by acts of government, labor troubles, strikes, lockouts, fire, explosion, theft, floods, riot, civil commotion, war, malicious mischief, acts of God or any cause beyond its control.
- n. The rights of TK Elevator under this Proposal shall be cumulative and the failure on the part of the TK Elevator to exercise any rights hereunder shall not operate to forfeit or waive any of said rights. Any extension, indulgence or change by TK Elevator in the method, mode or manner or payment or any of its other rights shall not be construed as a waiver of any of its rights under this Proposal.
- o. In the event TK Elevator engages a third party to enforce the terms of this Proposal, and/or to collect payment due hereunder, either with or without suit, Purchaser agrees to pay all costs thereof together with reasonable attorney's fees. Purchaser does hereby waive trial by jury and does hereby consent to the venue of any proceeding or lawsuit under this Proposal to be in the county where the work covered by this Proposal is located. p. TK Elevator can furnish Certificate of Workers' Compensation, Bodily Injury and Property Damage Liability Insurance coverage to Purchaser upon written request.
- q. Should loss of or damage to TK Elevator's material, tools or work occur at the project site, Purchaser shall compensate TK Elevator for such loss, unless such loss or damage results from TK Elevator's own acts or omissions.
- r. Purchaser, in consideration of TK Elevator performing the services set forth in this Proposal, to the fullest extent permitted by law expressly agrees to indemnify, defend, save harmless, discharge, release and forever acquit TK Elevator Corporation, TK Elevator Manufacturing, Inc., their respective employees, officers, agents, insurers, affiliates, and subsidiaries (hereinafter singularly a "TK Elevator party" and collectively the "TK Elevator parties") from and against any and all claims, demands, suits, and proceedings for loss, property damage (including damage to the equipment which is the subject matter of this Proposal), personal injury or death that are alleged to either have arisen out of or be connected with the sale, marketing, presence, use, misuse, maintenance, installation, removal, modernization, manufacture, design, operation or condition of the equipment that is the subject matter of this Proposal or the labor and materials furnished in connection with this Proposal. Purchaser's duty to indemnify a TK Elevator party does not apply to the extent that the loss, property damage (including damage to the equipment which is the subject matter of this Proposal), personal injury or death is determined to be caused by or resulting from the negligence of that TK Elevator party. Purchaser recognizes that its obligation to defend the TK Elevator parties under this clause, which is separate and apart from its duty to indemnify the TK Elevator parties, includes payment of all attorneys' fees, court costs, judgments, settlements, interest and any other expenses of litigation arising out of such claims, demands, suits or proceedings.
- s. Purchaser further expressly agrees to name Tk Elevator Corporation and TK Elevator Manufacturing, Inc. along with their respective officers, agents, affiliates and subsidiaries as additional insureds in Purchaser's liability and any excess (umbrella) liability insurance policy(ies). Such insurance must insure TK Elevator Corporation and TK Elevator Manufacturing, Inc. for those claims and/or losses referenced in the above paragraph and those claims and/or or losses arising from the negligence of TK Elevator Corporation and TK Elevator Manufacturing, Inc. Such insurance must specify that its coverage is primary and non-contributory. Purchaser hereby waives its right of subrogation.
- t. TK Elevator's participation in any controlled insurance program is expressly conditioned upon review and approval of all controlled insurance program information and documentation prior to enrollment. Any insurance credits if applicable, will be provided at that time.



u. Unless so mutually agreed upon in a separate signed agreement, TK Elevator shall not be required to interact or correspond with any third party with whom Subcontractor is not in privity of contract concerning matters pertinent to this Agreement.

v. The Purchaser must inform TK Elevator if Purchaser is, or becomes, an individual or entity that is - or that is majority owned or controlled by a party that is - included on any list of restricted parties maintained by (i) the United States of America; (ii) the United Nations; (iii) the European Union or any EU member state; (iv) the UK; or (v) any other national authority binding the parties of this contract.

In case the Purchaser, or any other beneficiary of this transaction, e.g. the end-user, is or becomes an individual or entity that is - or that is majority owned or controlled by a party that is - included on any list of restricted parties, TK Elevator reserves the right to cancel this Proposal immediately.

If the goods subject to this Proposal would be exported, re-exported, resold, used, transferred or otherwise disposed of in violation of any sanctions applicable to TK Elevator, TK Elevator also reserves the right to cancel this Proposal immediately. In this respect, the Purchaser shall be obliged to disclose the final delivery address, end-user and end-use of the goods upon request - insofar as legally permissible - and to notify TK Elevator of all circumstances that indicate an aforementioned infringement.

"Sanctions" means here any economic, trade or financial sanctions, laws, regulations, embargoes or restrictive measures imposed, enacted, administered or enforced by any Sanctions Authority. "Sanctions Authority" means (i) the US;(ii) the UN Security Council;(iii) the EU and any EU member state;(iv) the UK; or(v) any governmental institutions of any of the foregoing which administer Sanctions, including HM Treasury, OFAC, the US State Department and the US Department of the Treasury.



### **Acceptance**

Purchaser's acceptance of this Proposal and its approval by an authorized manager of TK Elevator will constitute exclusively and entirely the agreement between the parties for the goods and services herein described and full payment of the sum of Two Hundred Forty Four Thousand Dollars (\$244,000.00) inclusive of all applicable sales and use taxes.

All other prior representations or regarding this work, whether written or verbal, will be deemed to be merged herein and no other changes in or additions to this Proposal will be recognized unless made in writing and properly executed by both parties as a change order. Should Purchaser's acceptance be in the form of a purchase order or other similar document, the provisions of this Proposal will exclusively govern the relationship of the parties with respect to this transaction. No agent or employee shall have the authority to waive or modify any of the terms of this Proposal without the prior written approval of an authorized TK Elevator manager.

(Purchaser):	TK Elevator Corporation Management Approval				
Ву:	Ву:				
(Signature of Authorized Individual) Zach Messier	(Signature of Branch Representative)				
	Dan Hall				
(Print or Type Name)	Branch Manager				
(Print or Type Title)					
(Date of Acceptance)	(Date of Execution)				

## Service Agreement Exhibit



#### Exhibit A

#### **TK Elevator Communications**

Building Name	Equipment Type	Nickname	MAX Link
	Hydraulic	Elevator 1	Current Selection
			Current Selection

#### **MAX Link**

"MAX Link" is selected for specific Units in the chart above and TK Elevator will provide those specified Units, through a MAX Device, with a cellular connection for one or more of the following: Purchaser's in-car emergency video, text or audio communication equipment compatible with such a connection (the "Communication Equipment") for the duration of this Agreement so long as that communication equipment meets all applicable laws and codes. For units with analog phone devices, MAX Link service will specifically include maintenance, repair or replacement of Purchaser's emergency analog telephone where TKE's VoIP analog telephone adapter is deployed.

In no event shall TK Elevator be liable or responsible to you or any other party for failure of a cellular connection, or for receipt of the same by a MAX Device when such failure is due in whole or in part to a temporary or permanent failure of any type of hardware, systems, networks or telecommunications infrastructure provided by you, or by your, or by TK Elevator's third party service providers or by any other third party, or is due in whole or in part to any circumstances beyond TK Elevator's reasonable control including, but not limited to, any of the following: acts of God, flood, fire, wind, rain, water, soil movement, earthquake, explosion, virus, disease, unlawful cyber activity, vandalism, abuse, misuse, war, terrorism, power outages, power fluctuations, and/or national or regional shortages of power or telecommunication infrastructure.

#### **Terms and Conditions**

Any of the services mentioned in this Exhibit shall be governed by both the terms and conditions of the Agreement covering the Unit(s) described in that Agreement and the terms and conditions of this Exhibit and in the event that those terms conflict, the terms and conditions of this Exhibit will exclusively govern the subject matter of those terms and conditions. Should the Agreement covering the Unit(s) be terminated for any reason by either Party then this Exhibit shall also be automatically terminated. In the event that this Exhibit is terminated for whatever reason, Purchaser agrees to immediately both transfer the connection of the communication equipment to an appropriate telephone service provider and also make arrangements with its replacement elevator service vendor to reprogram the communication equipment to initiate contact with a replacement call center.

#### TK Elevator Communications Contact Information - To Be Completed by Purchaser

Purchaser hereby acknowledges that as a condition precedent to TK Elevator's placement of calls to Purchaser's Designated Contacts and any Local Emergency Services under this Agreement, Purchaser must first complete all sections of the TK Elevator communications Contact Information section below. Purchaser further acknowledges that it is Purchaser's sole responsibility to advise TK Elevator immediately in writing of any changes to the information contained in this exhibit during the term of this Agreement. Purchaser acknowledges that no revision to that

## Service Agreement Exhibit

Ti+l\_



Secondary Telephone #

information will be made without TK Elevator first receiving such request in writing from Purchaser's authorized representative.

Under those circumstances where TK Elevator is unable to reach Purchaser's Designated Contacts, Purchaser hereby gives TK Elevator express permission to dispatch a TK Elevator service technician to the location of the equipment at Purchaser's expense in accordance with TK Elevator's applicable billing rates. Purchaser further agrees that TK Elevator does not assume any duty or responsibility to advise any caller, regardless of his or her location within or outside the elevator, to take or not take any specific action resulting from a medical or other emergency or any other situation including, but not limited to, entrapment of persons, evacuation, repair or return to service of any equipment.

In the event of an emergency, or perceived emergency, one or more of the following are to be Purchaser's Designated Contacts:

Primary Telephone #

		a. j	
In the event of an Emergency of the following (911 is not suffeed on the properties of the properties		•	ssion to contact one or more
Fire Department:	()	<del>-</del>	
Special instructions/remarks:			

In the event that a TK Elevator call center operator perceives that a call from within the elevator constitutes a medical or other emergency, Purchaser hereby gives TK Elevator the express permission to call Local Emergency Services at the telephone numbers provided above at TK Elevator's sole discretion. Under those circumstances, Purchaser agrees to pay all related charges for services provided by any Local Emergency Services in response to that call. Purchaser agrees that TK Elevator shall not be responsible for ensuring an appropriate (or any) response by Local Emergency Services to that call.

Contact Name

Dover Housing Aut Combined Budget		PUBLI			
June 30, 2023	Companison	PUBLI			
Julie 30, 2023			Prorated Budget	Combined Actual	Variance
Revenues		Budget 2023	12 Month	June 30, 2023	Year to Date
Dwelling rent		1,514,688	1,514,688	1.397.861	(116,827)
Excess utilities		0	1,514,000	0	(110,021)
Interest income		5,400	5,400	6,923	1,523
Other income & Mis	c Charges	57,644	57,644	74,898	17,254
Operating Fund	AMPs 2&3	876.787	876.787	821,385	(55,402)
oporating rand	AMP 1	0,70,707	0	0	0
Interest on Mortgage		0	0	0	0
Gain on Sale of 7 ar		0	0	0	0
ROSS Grant		0	0	0	0
Operating Grants - F	SS	0	0	0	0
Capital Fund - Oper		159,600	159,600	159,600	0
Capital Fund - Adm		0	0	0	0
Fees:	Property Mgmt fee PH & RAD	0	0	0	0
	Property Mgmt fee Section 8	0	0	0	0
	Property Mgmt fee CFP	0	0	0	0
	Bookkeeping fee PH & RAD	0	0	0	0
	Bookkeeping fee Section 8	0	0	0	0
	Asset Mgmt Fee PH	0	0	0	0
	Billable Time - frontline	0	0	0	0
Reserve Contribution		0	0	0	0
Management fee res		0	0	0	0
Total revenues	76,110	2,614,119	2,614,119	2,460,667	(153,452)
Expenses		2,011,110	2,011,110	2,100,001	(100,102)
Administrative Exp	enses				
Administrative Salar		134,120	134,120	135,886	(1,766)
Administrative Salar		0	0	0	(.,. 55)
Benefits - administra		87,540	87,540	91,015	(3,475)
Benefits - FSS		0	0	0	(0, 1.0)
Compensated Abser	nces	0	0	47,504	(47,504)
Legal		1,230	1,230	1,505	(275)
Development expen	ses	0	0	0	(2:0)
Training and Travel				0	
Conferences		2,459	2,459	0	2,459
Staff		3,689	3.689	2,733	956
Board Members		3,074	3,074	0	3,074
Lodging and mea		3,689	3,689	75	3,614
Mileage and airfa		2,459	2,459	990	1,469
Tenmast Training		0	0	0	0
Outside accounting		0	0	0	0
Audit		5,901	5,901	5,681	220
Property Manageme	nt fee	239,728	239,728	239,036	692
Bookkeeping Fee		24,660	24,660	24,195	465
Asset management	fees	32,880	32,880	32,880	0
Capital Fund Admin		0	0	0	0
Advertising and mar		1,500	1,500	1,451	49
Inspections - Section		0	0	0	0
Computer Consultar		12,294	12,294	16,768	(4,474)
Computer Hardware		1,967	1,967	3,584	(1,617)
Computer Software		12,294	12,294	13,218	(924)
Computer Sofware F		737	737	0	737
All other sundry:		. 0.	0		
Dues		1,844	1,844	1,362	482
Telephone		3,811	3,811	15,739	(11,928)
Office supplies		1,476	1,476	2,742	(1,266)
Cinco cappiloc		1,110	0	2,1 12	(1,200)
All other sundry ac	lmin	18,443	18,443	34,574	(16,131)
Total administratio		595,795	595,795	670,937	(75,142)
Tenant services		000,100	000,190	010,001	(10,142)
Tenant services - sa	laries	78,593	78,593	50,052	28,541
Tenant services - be		17,755	17,755	6,747	11,008
Tenant services - re		6,850	6,850	0,747	6,850
	oi oatioi i	0,000	0,000	U	0,030
Tenant services - co	ntract	0	0	0	Λ.

Dover Housing Authority					
Combined Budget Comparis	son				
June 30, 2023		Continued			
June 00, 2020			Prorated Budget	Combined Actual	Variance
Utilities		Budget 2023	12 Month	June 30, 2023	Year to Date
Water and Sewer		137.720	137,720	142,631	(4,911
Sewer (Combined with Water	9 Course above)	137,720	137,720	142,031	(4,911
•	& Sewer above)	158,920	158,920	138,686	20,234
Electric				,	
Gas		161,080	161,080	160,614	466
Fuel		0	0	0	0
Labor		0	0	0	0
Other		0	0	0	0
Total Utilities		457,720	457,720	441,932	15,788
Maintenance Costs					
Labor		351,640	351,640	338,961	12,679
Benefits		151,467	151,467	184,890	(33,423
Materials and Supplies		96,400	96,400	154,716	(58,316
Contract Costs:		0	0	0	0
Billled from COCC		86,005	86,005	70,988	15,018
Heating & Cooling		10,020	10,020	4,196	5,824
Snow Removal		0	0	0	0
Elevator maintenance		24,990	24,990	27.189	(2,199
Landscape and Grounds		0	0	0	(2,100
Unit turnaround		0	0	0	0
Electric repairs		3,160	3,160	4,295	(1,135
Plumbing repairs		1,930	1,930	15,462	(13,532
<b>.</b>				·	• •
Extermination		21,620	21,620	6,319	15,301
Janitorial		0	0	0	0
Vehicles		10,620	10,620	19,374	(8,754
Inspections		7,750	7,750	3,570	4,180
Security		20,000	20,000	39,468	(19,468
Garbage and trash		3,200	3,200	11,846	(8,646
Other		63,980	63,980	65,806	(1,826
Total Maintenance		852,782	852,782	947,080	(94,298
General Expense					
Insurance:					
Package Policy		0	0	0	0
Package Policy		133,526	133,526	145,817	(12,291
Payment in Lieu of taxes		109,721	109,721	100,166	9,555
Security		0	0	0	0
Collection losses		7,571	7,571	3,000	4,571
	PENSES	0	0	0	0
FSS Escrow Deposits	LINOLO	0	0	0	0
Total General Expense		250,818	250,818	248,983	1,835
Total Gelleral Expellse		250,616	250,010	240,903	1,033
Total Operating expense		2,260,313	2,260,313	2,365,731	(105,418
Net Income prior to non-routing	ne	353,806	353,806	94,936	(258,870
Non-routine expenses					
Non-routine Maintenance		31,000	31,000	94,707	(63,707
Replacement of equipment -	capitalized	232,300	232,300	216,913	15,387
Replacement of equipment - I	not capitalized	12,000	12,000	9,564	2,436
Betterments and additions		0	0	48,135	(48,135
Total non-routine		275,300	275,300	369,319	(94,019
		,	,	,	(2.,310
Net Income (Deficit)		78,506	78,506	(274,384)	(352,890

### FINANCIAL STATEMENTS

AS OF AND FOR THE YEAR ENDED JUNE 30, 2022

### **CONTENTS**

Independent Auditors' Report4-7
Management's Discussion and Analysis
Basic Financial Statements
Statement of Net Position
Required Supplementary Information
Schedule of Changes in the Total OPEB Liability and Related Ratios
Supplementary Information
Supplementary Financial Data Schedule51-70Statement of Actual Modernization Costs - Uncompleted71Statement of Actual Grant Costs72Statement of Actual Grant Costs - Uncompleted73Schedule of Expenditures of Federal Awards74Notes to Schedule of Expenditures of Federal Awards75

### **CONTENTS**

Independent Auditors' Report on Internal Control over Financial Reporting and on Compliance and Other Matters Based on an Audit of Financial Statements				
Performed in Accordance with Government Auditing Standards	76-77			
Independent Auditors' Report on Compliance for Each Major Federal Program and Report on Internal Control over Compliance Required by the				
Uniform Guidance	78-80			
Schedule of Findings and Questioned Costs	81-82			
Independent Accountants' Report on Applying Agreed-Upon Procedures	. 83-84			



#### INDEPENDENT AUDITORS' REPORT

To The Board of Commissioners Dover Housing Authority Dover, New Hampshire

#### **Report on the Audit of the Financial Statements**

#### **Opinions**

We have audited the accompanying financial statements of the business-type activities and the discretely presented component unit of the Dover Housing Authority, as of and for the year ended June 30, 2022, and the related notes to the financial statements, which collectively comprise the Dover Housing Authority's basic financial statements as listed in the table of contents.

In our opinion, based on our audit and the report of the other auditors, the accompanying financial statements referred to above present fairly, in all material respects, the respective financial position of the business-type activities and the discretely presented component unit of the Dover Housing Authority, as of June 30, 2022, and the respective changes in financial position, and, where applicable, cash flows thereof for the year then ended in accordance with accounting principles generally accepted in the United States of America.

We did not audit the financial statements of the discretely presented component unit as of June 30, 2022, and the respective changes in financial position thereof for the year then ended. Those statements were audited by other auditors whose report has been furnished to us, and our opinion, insofar as it relates to the amounts included for the discretely presented component unit is based solely on the report of the other auditors.

#### Basis for Opinion

We conducted our audit in accordance with auditing standards generally accepted in the United States of America (GAAS) and the standards applicable to financial audits contained in *Government Auditing Standards*, issued by the Comptroller General of the United States. Our responsibilities under those standards are further described in the Auditors' Responsibilities for the Audit of the Financial Statements section of our report. We are required to be independent of the Dover Housing Authority and to meet our other ethical responsibilities, in accordance with the relevant ethical requirements relating to our audit. We believe that the audit evidence we have obtained is sufficient and appropriate to provide a basis for our audit opinions.

#### Responsibilities of Management for the Financial Statements

Management is responsible for the preparation and fair presentation of the financial statements in accordance with accounting principles generally accepted in the United States of America, and for the design, implementation, and maintenance of internal control relevant to the preparation and fair presentation of financial statements that are free from material misstatement, whether due to fraud or error.

In preparing the financial statements, management is required to evaluate whether there are conditions or events, considered in the aggregate, that raise substantial doubt about the Dover Housing Authority's ability to continue as a going concern for twelve months beyond the financial statement date, including any currently known information that may raise substantial doubt shortly thereafter.

#### Auditor's Responsibilities for the Audit of the Financial Statements

Our objectives are to obtain reasonable assurance about whether the financial statements as a whole are free from material misstatement, whether due to fraud or error, and to issue an auditor's report that includes our opinions. Reasonable assurance is a high level of assurance but is not absolute assurance and therefore is not a guarantee that an audit conducted in accordance with GAAS and *Government Auditing Standards* will always detect a material misstatement when it exists. The risk of not detecting a material misstatement resulting from fraud is higher than for one resulting from error, as fraud may involve collusion, forgery, intentional omissions, misrepresentations, or the override of internal control. Misstatements are considered material if there is a substantial likelihood that, individually or in the aggregate, they would influence the judgment made by a reasonable user based on the financial statements.

In performing an audit in accordance with GAAS and Government Auditing Standards, we

- exercise professional judgment and maintain professional skepticism throughout the audit.
- identify and assess the risks of material misstatement of the financial statements, whether due to fraud or error, and design and perform audit procedures responsive to those risks. Such procedures include examining, on a test basis, evidence regarding the amounts and disclosures in the financial statements.
- obtain an understanding of internal control relevant to the audit in order to design audit procedures that are appropriate in the circumstances, but not for the purpose of expressing an opinion on the effectiveness of the Dover Housing Authority's internal control. Accordingly, no such opinion is expressed.
- evaluate the appropriateness of accounting policies used and the reasonableness of significant accounting estimates made by management, as well as evaluate the overall presentation of the financial statements.
- conclude whether, in our judgment, there are conditions or events, considered in the aggregate, that raise substantial doubt about the Dover Housing Authority's ability to continue as a going concern for a reasonable period of time.

We are required to communicate with those charged with governance regarding, among other matters, the planned scope and timing of the audit, significant audit findings, and certain internal control related matters that we identified during the audit.

#### Required Supplementary Information

Accounting principles generally accepted in the United States of America require that Management's Discussion and Analysis and the required supplementary information presented on pages 46 through 50, as listed in the table of contents, be presented to supplement the basic financial statements. Such information is the responsibility of management and, although not a part of the basic financial statements, is required by the Governmental Accounting Standards Board who considers it to be an essential part of financial reporting for placing the basic financial statements in an appropriate operational, economic, or historical context. We have applied certain limited procedures to the required supplementary information in accordance with auditing standards generally accepted in the United States of America, which consisted of inquiries of management about the methods of preparing the information and comparing the information for consistency with management's responses to our inquiries, the basic financial statements, and other knowledge we obtained during our audit of the basic financial statements. We do not express an opinion or provide any assurance on the information because the limited procedures do not provide us with sufficient evidence to express an opinion or provide any assurance.

#### Supplementary Information

Our audit was conducted for the purpose of forming an opinion on the financial statements that collectively comprise the Dover Housing Authority's basic financial statements. The supplementary information on pages 51 through 73, as listed in the table of contents, and the Schedule of Expenditures of Federal Awards, as required by Title 2 U.S. Code of Federal Regulations (CFR) Part 200, Uniform Administrative Requirements, Cost Principles, and Audit Requirements for Federal Awards (Uniform Guidance), are presented for purposes of additional analysis and are not a required part of the basic financial statements. Such information is the responsibility of management and was derived from and relates directly to the underlying accounting and other records used to prepare the basic financial statements. The information has been subjected to the auditing procedures applied in the audit of the basic financial statements and certain additional procedures, including comparing and reconciling such information directly to the underlying accounting and other records used to prepare the basic financial statements or to the basic financial statements themselves, and other additional procedures in accordance with auditing standards generally accepted in the United States of America. In our opinion, the supplementary information on pages 51 through 73, as listed in the table of contents, and the Schedule of Expenditures of Federal Awards, are fairly stated, in all material respects, in relation to the basic financial statements as a whole.

#### Other Reporting Required by Government Auditing Standards

In accordance with Government Auditing Standards, we have issued our report dated February 3, 2023 on our consideration of the Dover Housing Authority's internal control over financial reporting and our tests of its compliance with certain provisions of laws, regulations, contracts and grant agreements, and other matters. The purpose of that report is solely to describe the scope of our testing of internal control over financial reporting and compliance and the results of that testing, and not to provide an opinion on the effectiveness of the Dover Housing Authority's internal control over financial reporting or on compliance. That report is an integral part of an audit performed in accordance with Government Auditing Standards in considering Dover Housing Authority's internal control over financial reporting and compliance.

Providence, Rhode Island February 3, 2023

Marcun LLP

#### MANAGEMENT'S DISCUSSION & ANALYSIS

#### **JUNE 30, 2022**

#### **OVERVIEW OF THE FINANCIAL STATEMENTS**

The Dover Housing Authority (the Authority) is pleased to present its basic financial statements as of and for the year ended June 30, 2022, which have been prepared in accordance with U.S. generally accepted accounting principles (GAAP). GAAP requires the inclusion of three basic financial statements: the statement of net position; the statement of revenues, expenses, and changes in net position; and the statement of cash flows. In addition, GAAP requires the inclusion of this management's discussion and analysis (MD&A) section as required supplementary information.

The basic financial statements provide both long-term and short-term information about the Authority's overall financial condition. The basic financial statements also include notes that provide additional information.

As provided for under GAAP, the Authority uses the accrual basis of accounting to prepare its basic financial statements. Under this basis of accounting, revenues are recognized in the period in which they are earned and expenses, including depreciation and amortization, are recognized in the period in which they are incurred. All assets and liabilities associated with the operation of the Authority are included in the statement of net position.

This section of the Authority's annual financial report presents our discussion and analysis of the Authority's financial performance during the year ended June 30, 2022, with comparative data for the year ended June 30, 2021. Please read this section in conjunction with the Authority's basic financial statements, which immediately follow this section.

#### **HIGHLIGHTS**

- Assets and deferred outflows of resources of the Authority exceeded liabilities and deferred inflows of resources at June 30, 2022 by \$14,058,466 (net position), representing an increase of \$423,278 from the prior year.
- Total revenues decreased by \$419,748 from the prior year, while total expenses decreased by \$131,575.
- The Authority's current ratio that measures liquidity increased during the year from 10.29 to 11.71.

#### MANAGEMENT'S DISCUSSION & ANALYSIS

#### **JUNE 30, 2022**

#### **OVERVIEW OF THE AUTHORITY'S OPERATIONS**

The Authority was established to provide decent and safe rental housing for eligible low-income families, the elderly, and persons with disabilities. These services are provided through the administration of the following programs:

#### Federal Programs

Section 8 Housing Choice Voucher and Mainstream Program Low Rent Public Housing Program Public Housing Capital Fund Program Family Self Sufficiency Program Twenty-First Century Program

#### State/Local and Other Programs

Central Office Cost Center Laughton Scholarship Fund Property Management

#### **Component Units**

Seymour Osman Community Center DHA RAD, Inc.
1623 Settlement Dover LP

For additional information on the Authority's programs, see the notes to financial statements.

#### MANAGEMENT'S DISCUSSION & ANALYSIS

#### **JUNE 30, 2022**

#### FINANCIAL ANALYSIS

#### **Summary of Net Position**

Presented below is the Authority's condensed summary of net position at June 30, 2022 compared to June 30, 2021. The statement of net position presents the assets and deferred outflows of resources, liabilities and deferred inflows of resources, and net position of the Authority at the end of the fiscal year. The purpose of the statement of net position is to give the financial statement readers a snapshot of the fiscal condition of the Authority as of a certain point in time. It presents end of year data for assets, deferred outflows of resources, liabilities, deferred inflows of resources, and net position (assets and deferred outflows of resources, minus liabilities and deferred inflows of resources).

## **SUMMARY OF NET POSITION June 30, 2022 and 2021**

	 2022	2021	Change	% Change
Current Assets Capital Assets Other Noncurrent Assets	\$ 5,427,267 6,376,404 7,931,308	\$ 5,533,837 5,911,112 8,015,737	\$ (106,570) 465,292 (84,429)	-1.93% 7.87% -1.05%
Total Assets	19,734,979	19,460,686	274,293	1.41%
Deferred Outflows of Resources	 1,063,353	 874,297	 189,056	21.62%
Current Liabilities Noncurrent Liabilities	 463,445 5,104,806	 537,838 5,598,199	 (74,393) (493,393)	-13.83% -8.81%
Total Liabilities	5,568,251	 6,136,037	(567,786)	-9.25%
Deferred Inflows of Resources	 1,171,615	 563,758	 607,857	107.82%
Investment in capital assets Restricted Unrestricted	6,376,404 5,423 7,676,639	5,911,112 31,338 7,692,738	465,292 (25,915) (16,099)	7.87% -82.70% -0.21%
Total Net Position	\$ 14,058,466	\$ 13,635,188	\$ 423,278	3.10%

Total assets of the Authority at June 30, 2022 and 2021 were \$19,734,979 and \$19,460,686, respectively, a change of 1.41%. The significant components of current assets are cash, investments and receivables. The significant components of noncurrent assets are capital assets and notes receivable. Capital assets include land, buildings and building improvements, construction in progress, and equipment. All capital assets except for land and construction in progress are shown net of accumulated depreciation.

#### MANAGEMENT'S DISCUSSION & ANALYSIS

#### **JUNE 30, 2022**

Total liabilities of the Authority at June 30, 2022 and 2021 were \$5,568,251 and \$6,136,037, respectively, a change of 9.25%. Current liabilities include accounts payable, accrued liabilities and unearned revenue. Noncurrent liabilities are primarily made up of the pension and OPEB liabilities.

Deferred inflows and outflows of resources relate to the Authority pension and OPEB liabilities. In 2022, the Authority's pension and OPEB related deferred outflows increased by \$189,056 and deferred inflows increased by \$607,857. These changes are the result of fluctuations in the actuarial valuations of the liabilities and the change in the value of pension assets.

Net position represents the Authority's equity, which is accounted for in three major categories. The first category, investment in capital assets, represents the Authority's equity in land, buildings and building improvements, construction in progress, and equipment. The next net position category is restricted net position; this shows the amounts subject to external restriction. The last category is unrestricted net position; these funds are available to use for any lawful and prudent purpose of the Authority. Unrestricted net position decreased by \$16,099, or 0.21%, for the fiscal year.

#### **MANAGEMENT'S DISCUSSION & ANALYSIS**

**JUNE 30, 2022** 

### **Summary of Revenues, Expenses and Changes in Net Position**

Presented below is the condensed summary of revenues, expenses and changes in net position information for fiscal year ended June 30, 2022 compared to the year ended June 30, 2021. The information reflects the results of operations for the Authority and displays the sources of revenue, the nature of expenses for the year and the resulting change in net position. All revenues and expenses are accounted for on an accrual basis. See notes to financial statements.

# **SUMMARY OF REVENUES, EXPENSES AND CHANGES IN NET POSITION**For the years ended June 30, 2022 and 2021

	2022 2021		2021	Change		% Change
Revenue						
Operating Revenues	\$ 8,604,139	\$	8,574,757	\$	29,382	0.34%
Non-operating Revenues	 572,973		1,022,103		(449,130)	-43.94%
Total Revenues	 9,177,112		9,596,860		(419,748)	-4.37%
Expenses						
Housing assistance payments	4,779,694		4,612,250		167,444	3.63%
Repair and maintenance	1,072,133		1,178,474		(106,341)	-9.02%
Administration	975,276		1,012,198		(36,922)	-3.65%
Depreciation expense	695,359		655,452		39,907	6.09%
Tenant services	446,965		546,677		(99,712)	-18.24%
Utilities	439,285		405,366		33,919	8.37%
Other general expenses	183,462		331,255		(147,793)	-44.62%
Insurance expense	149,660		134,737		14,923	11.08%
Protective services	 12,000		9,000		3,000	33.33%
Total Expenses	8,753,834		8,885,409		(131,575)	-1.48%
Change in Net Position	423,278		711,451		(288,173)	-40.50%
Net Position - Beginning of Year	 13,635,188		12,923,737		711,451	5.50%
Net Position - End of Year	\$ 14,058,466	\$	13,635,188	\$	423,278	3.10%

#### **MANAGEMENT'S DISCUSSION & ANALYSIS**

#### **JUNE 30, 2022**

Generally, operating revenues are amounts received for providing housing to the Authority's tenants as well as subsidies and grants received from the U.S. Department of Housing and Urban Development (HUD) that provide significant funding for the operations of the Authority's housing programs. Operating expenses are those incurred to operate, maintain, and repair the housing units and to provide supportive services to the tenants of the Authority. Nonoperating revenues are revenues earned for which goods and services are not provided, for example, interest income. Capital grants represent revenues earned for public housing capital repairs.

Significant changes in revenues and expenses from the fiscal year ended June 30, 2021 to June 30, 2022 include the following:

- Nonoperating revenues decreased by \$449,130, or 43.94%, due to an decreased in capital activity funded through HUD's Capital Fund Program.
- Housing assistance payments increased by \$167,444, or 3.63%, due to an increase in average contract rent.
- Repair and maintenance expenses decreased by \$106,341, or 9.02%, due to fluctuations in the pension and OPEB liabilities which caused a decrease in employee benefits expense.
- Tenant service expenses decreased by \$99,712, or 18.24% and other general expenses decreased by \$147,793, or 44.62%, due to a decrease in COVID related expenses.

#### **MANAGEMENT'S DISCUSSION & ANALYSIS**

#### **JUNE 30, 2022**

#### CAPITAL ASSETS AND DEBT ADMINISTRATION

### **Capital Assets**

At June 30, 2022, capital assets, net of accumulated depreciation was \$6,376,404 which includes land, buildings and building improvements, construction in progress, and equipment. The schedule below reflects the changes in capital assets, net of depreciation, from June 30, 2021 to June 30, 2022:

## CAPITAL ASSET ANALYSIS June 30, 2022 and 2021

		2022		2021		Change	% Change
Land	\$	1,292,589	\$	1,123,839	\$	168,750	15.02%
Buildings		23,155,274		22,649,024		506,250	2.24%
Furniture and equipment		838,944		761,265		77,679	10.20%
Construction in progress		716,326		308,357		407,969	132.30%
Total capital assets		26,003,133		24,842,485		1,160,648	4.67%
•						<u> </u>	
Accumulated depreciation		(19,626,729)		(18,931,373)		(695,356)	3.67%
recallance depresention		(15,020,725)		(10,751,575)		(0,0,000)	3.0770
Capital assets, net of							
•	\$	6,376,404	\$	5,911,112	\$	465,292	7 970/
accumulated depreciation	φ	0,570,404	Φ	3,711,112	ψ	703,232	7.87%

The majority of the additions were attributable to construction in progress. Additional information on the Authority's capital assets can be found in the notes to financial statements.

#### MANAGEMENT'S DISCUSSION & ANALYSIS

#### **JUNE 30, 2022**

### **Long-Term Debt**

At June 30, 2022, the Authority had no long-term debt.

#### ECONOMIC FACTORS AND NEXT YEAR'S BUDGET

Significant economic factors affecting the Authority's budget in the next year are as follows:

- The Authority is primarily dependent upon HUD for the funding of its federal programs; therefore, the Authority is affected more by the federal budget than by local economic conditions.
- Local labor supply and demand, which can affect salary and wage rates
- Local inflationary, recessionary and employment trends, which can affect resident incomes and, therefore, the amount of rental income
- Inflationary pressure on utility rates, housing costs, supplies and other costs
- Current trends in the housing market
- Local and national property rental markets that determine Housing Assistance Payments
- The economic impacts of COVID-19

#### REQUEST FOR INFORMATION

This financial report is designed to provide a general overview of the Authority's finances for all those interested. Questions concerning any of the information presented in this report or requests for additional information should be addressed to Ryan Crosby, Executive Director, Dover Housing Authority, 62 Whittier Street, Dover, NH 03820.

### STATEMENT OF NET POSITION

### **JUNE 30, 2022**

		Primary Sovernment	Component Unit 1623 Settlement Dover LP	
ASSETS Commont Agents				
Current Assets	¢	2 964 627	¢	241.076
Cash and cash equivalents	\$	2,864,627	\$	241,876
Restricted cash		154,433		992,108
Accounts receivable, net		101,432		13,932
Interest receivable		732,817		
Investments		1,527,454		
Prepaid expenses and other current assets		46,504		
<b>Total Current Assets</b>		5,427,267		1,247,916
Noncurrent Assets				
Restricted cash		202,148		
Investment in the financing of affordable housing developments		7,229,240		
Capital assets, non-depreciable		2,008,915		1,164,209
Capital assets, net of accumulated depreciation		4,367,489		16,932,881
Other noncurrent assets		499,920		131,127
Total Noncurrent Assets		14,307,712		18,228,217
TOTAL ASSETS		19,734,979		19,476,133
DEFERRED OUTFLOWS OF RESOURCES		1,063,353		

### STATEMENT OF NET POSITION (CONTINUED)

### **JUNE 30, 2022**

	Daimony	Component Unit 1623 Settlement
	Primary Government	Dover LP
	Government	Dovel LF
LIABILITIES		
Current Liabilities		
Accounts payable	78,843	48,598
Accounts payable, other government	109,905	
Current portion of long term debt		49,718
Accrued wages and current portion of compensated absences	133,389	
Interest payable		29,647
Other current liabilities	657	80,081
Unearned revenue	43,579	
Tenant security deposits	97,072	49,842
Total Current Liabilities	463,445	257,886
Noncurrent Liabilities		
Long term debt, net of current portion		14,069,801
Other noncurrent liabilities	253,755	, , ,
Net pension liability	1,405,843	
Net OPEB liability	3,445,208	
Total Noncurrent Liabilities	5,104,806	14,069,801
TOTAL LIABILITIES	5,568,251	14,327,687
DEFERRED INFLOWS OF RESOURCES	1,171,615	<del></del>
NET POSITION		
Investment in capital assets	6,376,404	3,977,447
Restricted:	, ,	, ,
Housing assistance payments	5,423	
Unrestricted	7,676,639	1,170,999
TOTAL NET POSITION	\$ 14,058,466	\$ 5,148,446

# STATEMENT OF REVENUES, EXPENSES AND CHANGES IN NET POSITION

# FOR THE YEAR ENDED JUNE 30, 2022

		Component Unit	
	Primary	1623 Settlement	
	Government	Dover LP	
OPERATING REVENUES	¢ (404.10 <b>2</b>	Ф	
HUD grants	\$ 6,494,182	\$	
Tenant rental income	1,441,552	2,024,721	
Other revenue	583,972	2,914	
Other government grants	84,433	2.027.625	
<b>Total Operating Revenues</b>	8,604,139	2,027,635	
OPERATING EXPENSES			
Housing assistance payments	4,779,694		
Repair and maintenance	1,072,133	508,974	
Administration	975,276	265,815	
Depreciation expense	695,359	488,458	
Tenant services	446,965		
Utilities	439,285	353,748	
Other general expenses	183,462	200,463	
Insurance expense	149,660		
Protective services	12,000		
Total Operating Expenses	8,753,834	1,817,458	
Operating Loss	(149,695)	210,177	
NONOPERATING REVENUES (EXPENSES)			
Interest and investment revenue	165,003	1,074	
Interest expense	<del></del>	(519,431)	
<b>Total Nonoperating Revenues (Expenses)</b>	165,003	(518,357)	
Income before Capital Grants	15,308	(308,180)	
CAPITAL GRANTS			
HUD capital grants	407,970		
Total Capital Grants	407,970	<del></del>	
Change in Net Position	423,278	(308,180)	
Net Position, Beginning of Year	13,635,188	4,606,626	
Capital contributions		850,000	
Net Position, End of Year	\$ 14,058,466	\$ 5,148,446	

The accompanying notes are an integral part of these financial statements.

# STATEMENT OF CASH FLOWS

# FOR THE YEAR ENDED JUNE 30, 2022

	Primary	Government
Cash Flows from Operating Activities		
HUD grants	\$	6,414,992
Other government grants		66,070
Receipts from tenants		1,456,129
Other operating receipts		557,198
Payments to employees		(1,940,841)
Payments to suppliers		(1,228,220)
Payments to landlords		(4,779,694)
Net cash provided by operating activities		545,634
Cash Flows from Capital and Related Financing Activities		
HUD capital grants		407,970
Acquisitions of capital assets		(1,160,651)
Net cash used in capital and related financing activities		(752,681)
Cash Flows from Investing Activities		
Interest and dividends received		3,253
Proceeds from the sale of investments		(22,104)
Proceeds from the collection on notes receivable		125,672
Net cash provided by investing activities		106,821
Net decrease in cash, cash equivalents and restricted cash		(100,226)
Cash, cash equivalents and restricted cash, beginning of year		3,321,434
Cash, cash equivalents and restricted cash, end of year	\$	3,221,208

# STATEMENT OF CASH FLOWS (CONTINUED)

# FOR THE YEAR ENDED JUNE 30, 2022

	Primai	ry Government
Reconciliation of operating loss to net cash provided by operating activities:		
Operating Loss	\$	(149,695)
Adjustments:		
Depreciation		695,359
Change in assets and liabilities:		
(Increase) decrease in accounts receivable, tenants		(5,482)
(Increase) decrease in accounts receivable, other		9,009
(Increase) decrease in accounts receivable, HUD		(44,365)
(Increase) decrease in accounts receivable, other government		(18,363)
(Increase) decrease in prepaid expenses and other current assets		208,156
(Decrease) increase in accounts payable		21,634
(Decrease) increase in accounts payable, other government		5,749
(Decrease) increase in compensated absences and accrued wages		(49,786)
deferred inflow/outflows of resources		(167,473)
(Decrease) increase in accrued expenses and other current liabilities		90,985
(Decrease) increase in tenant security deposits		10,213
(Decrease) increase in unearned operating revenue		(60,307)
Net cash provided by operating activities	\$	545,634
Cash, cash equivalents and restricted cash per Statement of Net Position:		
Cash and cash equivalents	\$	2,864,627
Restricted cash - current		154,433
Restricted cash - noncurrent		202,148
Total cash, cash equivalents and restricted cash per Statement of Net Position	\$	3,221,208

#### NOTES TO FINANCIAL STATEMENTS

### **JUNE 30, 2022**

#### NOTE 1 – ORGANIZATION

The Dover Housing Authority (the Authority) was incorporated under the laws of the State of New Hampshire. The Authority operates under a board of commissioner form of government to provide safe and decent housing to low and moderate-income families and elderly individuals.

The Authority maintains its accounting records by program and operates the following programs:

### Federal Programs

<u>Low Rent Public Housing – (Asset Management Projects (AMPS))</u> – This program accounts for all activities relating to the leasing and operation of apartments in buildings that were constructed and are owned by the Authority. These units are rented to low income families and low-income elderly, disabled, and special needs individuals. The properties were constructed with grants and or loans provided by the U.S. Department of Housing and Urban Development (HUD). The Authority receives grants from HUD to subsidize operating deficits. Tenants are charged rents based on a percentage of their income.

<u>Public Housing Capital Fund</u> – HUD provides grant funds to authorities with Low Rent Public Housing units on a formula basis. The funds are predominantly used to make physical improvements to buildings and dwelling units owned by the Authority under the Low Rent Public Housing Program. A portion of these funds may also be used to support operations and to make improvements in the management and operation of the Authority.

Section 8 Housing Choice Voucher and Mainstream Voucher Programs – HUD provides grants to the Authority to subsidize rents paid by low income families and individuals who rent dwelling units from private landlords. Under this program, qualified applicants are issued vouchers which may be used by the applicant to obtain housing in the private rental market. The Authority will subsidize the landlord for the difference between the rent requested and the tenant's share of the rent not to exceed a predetermined payment standard.

<u>Family Self Sufficiency Program (FSS)</u> – FSS helps eligible individuals acquire the skills and experience needed to obtain work that pays a living wage, and also offers them an opportunity to save towards home-ownership. The Authority works with welfare agencies, schools, businesses, and other local partners to help FSS participants access services including but not limited to; child care, transportation, education and training, and homeownership counseling.

#### NOTES TO FINANCIAL STATEMENTS

#### **JUNE 30, 2022**

# NOTE 1 – ORGANIZATION (CONTINUED)

<u>Twenty-First Century Community Learning Centers</u> – The Authority receives a grant from the Department of Education which is used to fund programs operated at the Seymour Osman Community Center for local students.

### State/Local and Other Programs

<u>Central Office Cost Center (COCC)</u> – This program tracks common overhead expenses incurred by the Authority. To offset these common expenses, the COCC receives monthly a property management, bookkeeping and asset management fee from the AMPs. Additionally, the COCC receives from the Section 8 Housing Choice Voucher Program a monthly property management and bookkeeping fee.

<u>The Laughton Scholarship Fund</u> – The Laughton Scholarship Fund was established approximately 20 years ago and has been primarily funded by David & Marcia Laughton's private donations. Scholarships are awarded to students of low-income households via an application process.

<u>Property Management</u> – These programs are used to account for leasing and management activities of property that is owned by the Authority as well as for property that is not owned by the Authority.

#### NOTES TO FINANCIAL STATEMENTS

#### **JUNE 30, 2022**

### NOTE 1 – ORGANIZATION (CONTINUED)

### Component Units and Affiliates

To manage its business and financial affairs more effectively, the Authority has created affiliate entities to support its various ventures. While the Authority, as the parent entity, manages federal programs, the affiliate entities support the various functions necessary to meet the Authority's mission to provide safe and decent housing to low and moderate income families and elderly individuals.

The Authority's financial statements include the accounts of all of the Authority's operations. The criteria for including organizations as component units within the Authority's reporting entity, as set forth in Section 2100 of GASB's *Codification of Governmental Accounting and Financial Reporting Standards*, include whether:

- the organization is legally separate (can sue and be sued in their own name)
- the Authority holds the corporate powers of the organization
- the Authority appoints a voting majority of the organization's board
- the Authority is able to impose its will on the organization
- the organization has the potential to impose a financial benefit/burden on the Authority
- there is fiscal dependency by the organization on the Authority

Based on the aforementioned criteria, the Authority's financial statements include the following component units:

<u>Component Unit (Discrete) – 1623 Settlement Dover Limited Partnership</u> – This entity purchased a portion of the property owned by the Authority as part of its Low Rent Public Housing Program and is operating the property utilizing RAD funding from the Authority, State of New Hampshire loan funds and tax credit funding to rehabilitate the property. The property receives project-based HUD funding under the Section 8 program.

Component Unit (Blended) – Seymour Osman Community Center (a not-for-profit entity) – The Authority receives grants from the State of New Hampshire, the City of Dover and other local organizations to support the Seymour Osman Community Center which provides social services programs to its participants. Dover Housing Authority holds the corporate powers of Seymour Osman Community Center.

<u>Component Unit (Blended) – DHA RAD, Inc.</u> – This entity was created to be the general partner of 1623 Settlement Dover Limited Partnership. Dover Housing Authority holds the corporate powers of DHA RAD, Inc.

#### NOTES TO FINANCIAL STATEMENTS

### **JUNE 30, 2022**

#### NOTE 2 – SUMMARY OF SIGNIFICANT ACCOUNTING POLICIES

#### BASIS OF PRESENTATION AND ACCOUNTING

The Authority is a special-purpose government entity engaged only in business-type activities and, as such, the financial statements are presented as a single enterprise fund utilizing the accrual basis of accounting. Under the accrual basis, revenues are recognized when earned and expenses when the related liability for goods and services is incurred, regardless of the timing of the related cash flows.

The Authority's financial statements are prepared in accordance with Governmental Accounting Standards Board (GASB). The Authority follows GASB as applied to governmental entities.

The Authority's primary source of nonexchange revenue relates to grants and subsidies. Grants and subsidies revenue is recognized at the time eligible program expenses occur and/or the Authority has complied with the grant and subsidy requirements, in accordance with GASB Statement No. 33, *Accounting and Financial Reporting for Nonexchange Transactions*. Grants received in advance of expenses are recorded as a liability until earned.

#### NEW ACCOUNTING STANDARDS ADOPTED

During 2022, the Authority adopted the following accounting standards that did not impact the Authority's financial statements.

GASB Statement	
Number	Name
87	Leases
89	Accounting for interest cost incurred before the end of a construction period

#### **USE OF ESTIMATES**

The preparation of financial statements in accordance with accounting principles generally accepted in the United States of America requires the use of estimates that affect reported amounts of assets, liabilities, revenues and expenses and related disclosures. Actual amounts could differ from those estimates.

#### NOTES TO FINANCIAL STATEMENTS

#### **JUNE 30, 2022**

# NOTE 2 – SUMMARY OF SIGNIFICANT ACCOUNTING POLICIES (CONTINUED)

### CASH AND CASH EQUIVALENTS

The Authority considers cash equivalents to be all highly liquid investments with a maturity of three months or less when purchased. Also included in cash equivalents are non-negotiable certificates of deposits, recorded at cost in accordance with GASB Statement No. 31, Accounting and Financial Reporting for Certain Investments and for External Investment Pools.

### ACCOUNTS RECEIVABLE

Accounts receivable from tenants are carried at the original amount billed less an estimate made for doubtful accounts based on a review of all outstanding amounts on a monthly basis. Management determines the allowance for doubtful accounts by using historical experience applied to an aging of accounts receivable. Accounts receivable from tenants are written off with board approval when deemed uncollectible. Recoveries of accounts receivable previously written off are recorded when received. Allowances for other non-tenant receivables are reviewed annually. See Note 6 for details of accounts receivable and allowances at year end.

#### CAPITAL ASSETS

Capital assets include property, furniture, equipment and machinery with initial, individual costs that equal or exceed \$5,000 and estimated useful lives of more than one year. Capital assets are recorded at historical cost or estimated historical cost if purchased or constructed. Donated capital assets are recorded at fair value at the time of acquisition. Major outlays for capital assets and improvements are capitalized as projects are constructed. Capital assets are depreciated using the straight-line method over the following estimated useful lives:

Buildings 40 years Land and Building Improvements 15-20 years Furniture, Equipment and Machinery 5-7 years

#### **IMPAIRMENT OF CAPITAL ASSETS**

Governmental Accounting Standards Board's, Statement No. 42, *Accounting and Financial Reporting for Impairment of Capital Assets and for Insurance Recoveries* requires certain note disclosures or recognition regarding impairments of capital assets. The Authority did not recognize any impairments of capital assets in fiscal year 2022.

#### NOTES TO FINANCIAL STATEMENTS

#### **JUNE 30, 2022**

### NOTE 2 – SUMMARY OF SIGNIFICANT ACCOUNTING POLICIES (CONTINUED)

#### COMPENSATED ABSENCES

Annual Leave with pay shall be earned by all regular, full-time employees as follows: No Annual Leave with pay shall be earned during the first ninety (90) days of employment. Five (5) days of Annual Leave shall be earned after the first ninety (90) days of employment. Five (5) additional days of Annual Leave shall be earned after the first year of employment. Annual leave with pay shall be earned by all regular, full-time employees at the rate of 10 days per year after two (2) full years of employment; and 1 additional day for each additional year of employment up to a maximum total of 20 vacation days. Total accrued compensated absences at June 30, 2022 aggregated \$95,423.

#### **OPERATING REVENUES AND EXPENSES**

Operating revenue includes operating grants and subsidies, rental income, management services provided and all other revenue relating to the provision of safe, decent and affordable housing services that do not result from transactions defined as capital and related financing, non-capital and related financing or investing activities. Operating expenses include wages, housing assistance payments, utilities, maintenance, depreciation of capital assets, administrative expenses and all other expenses relating to the provision of safe, decent and affordable housing services that do not result from transactions defined as capital and related financing, non-capital and related financing or investing activities.

#### NON-OPERATING REVENUES AND EXPENSE

The Authority's nonoperating revenues relate primarily to capital grants provided by HUD and interest income. For reporting purposes, capital grant revenue is recognized when expenditures are incurred, and advance receipts are initially recorded as unearned revenue. Nonoperating expenses are expenditures derived from transactions other than those associated with the Authority's primary housing operations and are reported as incurred.

#### **ECONOMIC DEPENDENCY**

The Authority's federal programs are economically dependent on grants and annual contributions from HUD. These programs operate at a loss prior to receiving these grants and contributions.

#### NOTES TO FINANCIAL STATEMENTS

### **JUNE 30, 2022**

# NOTE 2 – SUMMARY OF SIGNIFICANT ACCOUNTING POLICIES (CONTINUED)

#### **PENSIONS**

For purposes of measuring the net pension liability, deferred outflows or resources and deferred inflows of resources related to pensions, and pension expense, information about the fiduciary net position of the retirement system and additions/deductions from the system's fiduciary net position have been determined on the same basis as they are reported by the retirement system.

# OTHER POSTEMPLOYMENT BENEFITS OTHER THAN PENSIONS (OPEB)

For purposes of measuring the total OPEB liability, deferred outflows of resources and deferred inflows of resources related to OPEB, and OPEB expense, have been determined by an actuarial valuation conducted by the Authority and are accounted for in accordance with the requirements of GASB Statement No. 75 Accounting and Financial Reporting for Postemployment Benefits Other Than Pensions (OPEB).

#### DEFERRED OUTFLOWS AND INFLOWS OF RESOURCES

Deferred outflows of resources are the consumption of net position by the Authority that is applicable to a future reporting period. Deferred inflows of resources are the acquisition of net position by the Authority that is applicable to a future reporting period. These consist of the deferral of the recognition of revenues and expenses until the future period to which the outflows and inflows are related. The Authority's deferred outflows and inflows of resources are related to pension or related to OPEB. The following is a summary of deferred outflows and inflows of resources at June 30, 2022:

	Defe	Deferred Outflows D			
	of	of Resources		of Resources	
Related to Pensions Related to OPEB	\$	397,903 665,450	\$	486,602 685,013	
Total	<u>\$</u>	1,063,353	\$	1,171,615	

#### APPLICATION OF RESOURCES

The Authority would first apply restricted resources when an expense is incurred for which both restricted and unrestricted resources are available.

#### NOTES TO FINANCIAL STATEMENTS

### **JUNE 30, 2022**

### NOTE 2 – SUMMARY OF SIGNIFICANT ACCOUNTING POLICIES (CONTINUED)

#### **SUBSEQUENT EVENTS**

Management has evaluated subsequent events through February 3, 2023, which is the date these financial statements were available to be issued. There were no subsequent events requiring recognition or disclosure in these financial statements.

#### NOTE 3 – NET POSITION

Net position is reported in three categories:

<u>Investment in Capital Assets</u> consists of all capital assets, reduced by accumulated depreciation, the outstanding balances of any bonds, mortgages, notes or other borrowing that are attributable to the acquisition, construction, or improvement of those assets. The Authority had no debt related to its capital assets at June 30, 2022. At June 30, 2022, the investment in capital assets was \$6,376,404.

<u>Restricted Net Position</u> consists of restricted assets, when constraints are placed on the assets by creditors (such as debt covenants), grantors, contributors, laws, regulations, etc. At June 30, 2022, restrictions of \$5,423 represent the net position restricted by HUD related to the Housing Choice Voucher Program to be used for future HAP payments.

<u>Unrestricted Net Position</u> is designed to represent the net available assets, for the entire Authority. At June 30, 2022, the unrestricted net position was \$7,676,639.

#### NOTES TO FINANCIAL STATEMENTS

**JUNE 30, 2022** 

### NOTE 4 – CASH, CASH EQUIVALENTS AND INVESTMENTS

The Authority has adopted HUD's Investment Regulation PIH 1996-33 as its investment policy. HUD regulations require that all HUD deposits in financial institutions and investments be fully insured or collateralized, by U.S. Government obligations that have a fair value of not less than the principal amount of the deposits. The policy also requires that investments not have a maturity period longer than three years.

### <u>Custodial Credit Risk – Cash Deposits</u>

At times, the Authority's balances may exceed the Federal insurance limits; however, the Authority has not experienced any losses with respect to its bank balance in excess of government provided insurance. In addition, balances are fully collateralized through agreements with the financial institutions. Management believes that no significant risk exists with respect to cash balances as of June 30, 2022.

### Investments - Credit Risk

Pursuant to HUD's Cash Management and Investment Policies and Procedures, the Authority is authorized to invest in various investment instruments including, but not limited to, U.S. Treasury Bills, Notes and Bonds, obligations of federal government agencies, demand and savings deposits, Municipal Depository Fund accounts, repurchase agreements, and certificates of deposit. The objectives of the policy are: safety of principal, yield on investments, liquidity of investments, and maintaining scheduled maturities that are consistent with cash needs.

The Authority's investment policy generally limits the maturities of investments to not more than three years. However, the Authority may invest in securities with maturities in excess of three years if they can be traded in the secondary market. Eligible investments shall be consistent with those permitted by HUD's Cash Management and Investment Policies and Procedures. The Authority's investments, along with their investment maturities and credit quality ratings as of June 30, 2022 are as follows:

		Average	Investr	nent Maturity (ii	n Years)
Type of Investment	Fair Value	Rating	1	1-2	2-3
Certificates of Deposit	\$ 1,527,454	N/A	\$ 1,527,454	\$	\$
Total	\$ 1,527,454		\$ 1,527,454	\$	\$

#### NOTES TO FINANCIAL STATEMENTS

### **JUNE 30, 2022**

# NOTE 4 – CASH, CASH EQUIVALENTS AND INVESTMENTS (CONTINUED)

### <u>Investments</u> - <u>Interest Rate Risk</u>

Interest rate risk is the risk that changes in interest rates of debt securities will adversely affect the fair value of an investment. The Authority's investment policy generally limits the maturities of investments to not more than three years to reduce the risk of impact on the fair value of investments. However, the Authority may invest in securities with maturities in excess of three years if they can be traded in the secondary market.

### Investments – Custodial Credit Risk

Custodial credit risk for investments is the risk that, in the event of the failure of the counterparty, the Authority will not be able to recover the value of its investments or collateral securities that are in the possession of an outside party. The Authority follows HUD's Cash Management and Investment Policies and Procedures.

# NOTE 5 - RESTRICTED CASH

The Authority's restricted cash balance consists of funds restricted for future HAP payments, funds restricted for scholarships, funds held in escrow for participants in the FSS Program, as well as funds designated for tenant security deposits. These amounts support either a corresponding liability or restricted net position. At June 30, 2022, restricted cash was categorized as follows:

Category of Restriction	1	Amount
Housing assistance payments	\$	5,423
Laughton Scholarship Trust Fund		51,938
FSS escrow		202,148
Tenant security deposits		97,072
Total	\$	356,581

# NOTES TO FINANCIAL STATEMENTS

# **JUNE 30, 2022**

# NOTE 6 – ACCOUNTS RECEIVABLE

The following is a listing of receivables for the Authority including the applicable allowances for uncollectible accounts at June 30, 2022.

Category of Receivable	A	Amount
HUD	\$	46,173
Other Government		38,477
Miscellaneous		10,216
Tenants		26,174
Gross Receivables		121,040
Allowance - Tenants		(19,608)
Net Receivables	\$	101,432

# NOTE 7 - CAPITAL ASSETS

The following is a summary of changes in capital assets and related accumulated depreciation.

	July 1, 2021	Increases	Decreases	June 30, 2022
	2021	Hicreases	Decreases	2022
Capital assets - non-depreciable				
Land	\$ 1,123,839	\$ 168,750	\$	\$ 1,292,589
Construction in progress	308,357	407,969		716,326
Total capital assets - non-depreciable	1,432,196	576,719		2,008,915
Capital assets - depreciable				
Buildings	22,649,024	506,250		23,155,274
Furniture & equipment	761,265	77,679		838,944
Total capital assets - depreciable	23,410,289	583,929		23,994,218
Less accumulated depreciation				
Buildings	18,246,158	612,788		18,858,946
Furniture & equipment	685,212	82,571		767,783
Total accumulated depreciation	18,931,370	695,359		19,626,729
Capital Assets Net	\$ 5,911,115	\$ 465,289	<u>\$</u>	\$ 6,376,404
Depreciation expense was charged to:				
Federal Public Housing		\$ 654,612		
State/Local Programs		\$ 27,980		
COCC		\$ 12,767		

# NOTES TO FINANCIAL STATEMENTS

# **JUNE 30, 2022**

# NOTE 8 – NONCURRENT LIABILITIES

Noncurrent liability activity for the year ended June 30, 2022 is as follows:

	 July 1, 2021	Additions	Reductions	June 30, 2022	mount due hin one year
FSS Escrow	\$ 114,316	\$ 138,532	\$ (51,031)	\$ 201,817	\$ 
Scholarship Fund	46,558	5,380		51,938	
Net Pension Liability	2,077,199		(671,356)	1,405,843	
OPEB Liability	 3,360,126	 85,082	 	 3,445,208	 
Total	\$ 5,598,199	\$ 228,994	\$ (722,387)	\$ 5,104,806	\$ 

# NOTE 9 – REAL ESTATE TAXES

Property owned by the Authority is exempt from local real estate taxes. The Authority makes a payment in lieu of taxes equal to 10% of rental income charged less utility expenses annually for all of its properties constructed with and funded by HUD. The payment in lieu of taxes for the year ended June 30, 2022 aggregated \$110,553.

#### NOTES TO FINANCIAL STATEMENTS

**JUNE 30, 2022** 

#### NOTE 10 - COST-SHARING DEFINED BENEFIT PENSION PLAN

#### **PLAN DESCRIPTION**

The Authority provides pension benefits to certain employees through the Middlesex County Retirement System (MCRS), a cost-sharing, multiple-employer public employee retirement system regulated by Public Employee Retirement Administration Commission (PERAC). The plan is a defined benefit plan. Participation is mandatory for all full time employees of the Authority. The retirement plan is a pooled risk type of plan. Under this type of plan, funding is determined based on all employees covered for all employing units. The funding liabilities are shared by each employing unit pro-rata based on the number of employees in the employing unit. Since the Authority's share of the net pension liability is not based on their employees, pension expense is determined by the total required payment to be made to the retirement plan for the year. The MCRS issues a publicly available financial report that includes financial statements and required supplementary information. This report may be obtained by writing to MCRS, 25 Linnell Circle, Billerica, MA 01865 or by calling (978) 439-3000.

The Authority provides pension benefits to certain employees through the New Hampshire Retirement System (NHRS), a cost-sharing, multiple-employer defined benefit pension plan regulated by the New Hampshire Retirement Board. Members at age 60 or 65 (for members who commence service after July 1, 2011) qualify for a normal service retirement allowance based on years of creditable service and average final salary for the highest of either three or five years, depending on when their service commenced. The yearly pension amount is 1/60 or 1.667% of average final compensation (AFC), multiplied by years of creditable service. At age 65, the yearly pension amount is recalculated at 1/66 or 1.515% of AFC multiplied by years of creditable service.

Members may qualify for vested deferred allowances, disability allowances and death benefit allowances subject to meeting various eligibility requirements. Benefits are based on AFC or earnable compensation and/or service.

The NHRS issues a publicly available financial report that includes financial statements and required supplementary information. This report may be obtained by writing to NHRS, 54 Regional Drive Concord, NH 03301-8507 or by calling (603) 410-3500.

#### **PLAN MEMBERSHIP**

The Authority has 23 employees participating in the plan.

#### NOTES TO FINANCIAL STATEMENTS

### **JUNE 30, 2022**

# NOTE 10 - COST-SHARING DEFINED BENEFIT PENSION PLAN (CONTINUED)

### SIGNIFICANT PLAN PROVISIONS AND REQUIREMENTS

State law establishes benefit provisions and contribution requirements of the NHRS. The pension plan is comprised of two groups of members. Group I consists of state and local employees and teachers. Group II consists of police and firefighters.

Group I members at age 60 or 65 (if hired after July 1, 2011) qualify for a normal service retirement allowance based upon years of service and average final salary for the highest of either three or five years depending on the date hired. The yearly pension amount is calculated as a percentage of average final compensation.

Members of both groups may qualify for vested deferred allowances. Disability and death benefit allowance are subject to certain eligibility requirements.

### **FUNDING POLICY**

Employees contribute 7% of their gross regular compensation. The Authority contributed to the plan .032% of covered payroll for the year ended June 30, 2021. The Authority's required and actual contributions to NHRS for the year ended June 30, 2022 were \$205,119. Employee contributions for the same period were \$95,061.

#### **PENSION LIABILITIES**

At June 30, 2022, the Authority reported a liability of \$1,405,843 for its proportionate share of the net pension liability. The net pension liability was measured as of June 30, 2021, and the total pension liability used to calculate the net pension liability was determined by an actuarial valuation as of that date. The Authority's proportion of the net pension liability was based on a projection of the Authority's long-term share of contributions to the pension plan relative to the projected contributions of all participating employers, actuarially determined.

# NOTES TO FINANCIAL STATEMENTS

# **JUNE 30, 2022**

# NOTE 10 - COST-SHARING DEFINED BENEFIT PENSION PLAN (CONTINUED)

#### PENSION EXPENSE AND DEFERRED INFLOWS AND OUTFLOWS OF RESOURCES

For the year ended June 30, 2022, the Authority recognized pension expense of \$57,237. The deferred outflows of resources resulting from contributions after the measurement date will be recognized as a reduction of the net pension liability in the subsequent year. At June 30, 2022, the Authority reported deferred outflows of resources and deferred inflows of resources related to pensions from the following sources:

	$\Gamma$	eferred	]	Deferred	
	Outflows of		I	Inflows of	
	Resources		R	Resources	
Differences between expected and actual experience	\$	39,367	\$	14,719	
Changes of assumptions		146,832			
Net difference between projected and actual earnings					
on pension plan investments				393,182	
Changes in proportion and differences between					
contributions and proportionate share of contributions		6,585		78,701	
Contributions subsequent to the measurement date		205,119		<u></u>	
Total	\$	397,903	\$	486,602	

These amounts will be recognized as expense, or as a reduction of expense, as follows:

		Deferred
		Outflows
	(J	Inflows of)
Year	F	Resources
2023	\$	171,493
2024		(26,325)
2025		(33,900)
2026		(127,851)
2027	_	(72,116)
T-4-1	¢	(99 (00)
Total	\$	(88,699)

#### NOTES TO FINANCIAL STATEMENTS

#### **JUNE 30, 2022**

# NOTE 10 – COST-SHARING DEFINED BENEFIT PENSION PLAN (CONTINUED)

#### ACTUARIAL METHODS & ASSUMPTIONS

The total pension liability in the June 30, 2020 actuarial valuation was determined using the following actuarial methods and assumptions, applied to all periods included in the measurement:

Actuarial cost method	Entry Age Normal Cost Method
Investment rate of return	6.75%
Discount rate	6.75%
Inflation	2.00%
Salary increases	5.60%
Cost of living adjustments	2.75%
Mortality rates	RP-2014 Blue Collar Employee Mortality Table projected generationally using Scale MP-2017.

The long-term expected rate of return on pension plan investments was determined using a building-block method in which best-estimate ranges of expected future real rates of return (expected returns, net of pension plan investment expense and inflation) are developed for each major asset class. These ranges are combined to produce the long-term expected rate of return by weighting the expected future real rates of return by the target asset allocation percentage and by adding expected inflation. The target allocation and best estimates of arithmetic real rates of return for each major asset class are summarized in the following table:

	Target	Expected Rate
Asset Class	Allocation	of Return
Large Cap Equities	22.50%	6.46%
Small/Mid Cap Equities	7.50%	1.14%
Int'l Equities (unhedged)	14.00%	5.53%
Emerging Int'l Equities	6.00%	2.37%
Core US Fixed Income	25.00%	3.60%
Private Equity	10.00%	8.85%
Private Debt	5.00%	7.25%
Real Estate	10.00%	6.60%

#### NOTES TO FINANCIAL STATEMENTS

**JUNE 30, 2022** 

# NOTE 10 – COST-SHARING DEFINED BENEFIT PENSION PLAN (CONTINUED)

#### DISCOUNT RATE

The discount rate used to measure the total pension liability was 6.75 percent. The projection of cash flows used to determine the discount rate assumed that employee contributions will be made at the current contribution rate and that contributions from the Authority will be made at contractually required rates, actuarially determined. Based on those assumptions, the pension plan's fiduciary net position was projected to be available to make all projected future benefit payments of current active and inactive employees. Therefore, the long-term expected rate of return on pension plan investments was applied to all periods of projected benefit payments to determine the total pension liability.

#### SENSITIVITY OF THE NET PENSION LIABILITY TO CHANGES IN THE DISCOUNT RATE

The following presents the Authority's proportionate share of the net pension liability calculated using the discount rate, as well as what the Authority's proportionate share of the net pension liability would be if it were calculated using a discount rate that is 1-percentage-point lower or 1-percentage-point higher than the current rate:

	Current						
	1%	Decrease 5.75%	Discount 1% Increa 6.75% 7.75%		% Increase 7.75%		
Net pension liability	\$	2,010,516	\$	1,405,843	\$	901,447	

#### PENSION PLAN FIDUCIARY NET POSITION

Detailed information about the pension plan's fiduciary net position is available in the separately issued NHRS financial report.

#### PAYABLES TO THE PENSION PLAN

As of June 30, 2022, the Authority had no outstanding payables to NHRS.

#### NOTES TO FINANCIAL STATEMENTS

### **JUNE 30, 2022**

### NOTE 11 – OTHER POST-EMPLOYMENT BENEFITS OTHER THAN PENSIONS (OPEB)

#### PLAN DESCRIPTION AND BENEFITS PROVIDED

The Authority's defined benefit OPEB plan provides OPEB for all permanent full-time employees of the Authority. The OPEB plan is a single employer defined benefit OPEB plan administered by the Authority. No assets are accumulated in a trust that meets the criteria in paragraph 4 of GASB statement 75.

Employees hired before April 13, 2004 are eligible for Authority-paid retiree medical benefits upon attainment of age 55 and 20 years of service. The Authority pays the full premium for the eligible retirees and their spouses through the Authority's group health insurance plan. Benefits are paid for the lifetime of the retiree.

Employees hired on or after April 13, 2004 are eligible to continue on the Authority's group health insurance plan, upon attainment of age 55 and 20 years of service, at their own expense. Coverage is available for the lifetime of the retiree.

#### PLAN MEMBERSHIP

At June 30, 2022, there are 17 active employees and 8 retired employees enrolled in the plan.

#### TOTAL OPEB LIABILITY

The Authority's total OPEB liability of \$3,412,842 was measured as of June 30, 2021 and was determined by an actuarial valuation as of July 1, 2021.

#### NOTES TO FINANCIAL STATEMENTS

### **JUNE 30, 2022**

# NOTE 11 - OTHER POST-EMPLOYMENT BENEFITS OTHER THAN PENSIONS (OPEB) (CONTINUED)

#### **ACTUARIAL METHODS AND ASSUMPTIONS**

The total OPEB liability was determined by an actuarial valuation using the following actuarial assumptions, applied to all periods included in the measurement, unless otherwise specified.

•

Actuarial Cost Method	Individual Entry Age Normal
-----------------------	-----------------------------

Investment Rate of Return N/A

Municipal Bond Rate 1.92%

Discount Rate 1.92%

Inflation 2.50%

Salary Increase 3.00%

Pre-Retirement Mortality

RP-2010 General Healthy Employee Mortality, with fully

generational mortality improvement using MP-2019.

Post-Retirement Mortality

RP-2010 General Healthy Retiree Mortality, with fully generational

mortality improvement using MP-2019.

The actuarial assumptions used to calculate the actuarial accrued

liability and the service cost primarily reflect the latest experience studies of PERAC issued in 2014 and their most recent analysis of

studies of 1 Livie issued in 2014 and their most recent analy

retiree mortality during 2015 and 2016.

Healthcare Trend 5.20%

Mortality Experience Study

Plan participants are expected to withdraw from the plan at a

Withdrawal Rates decreasing rate, based on years of service and age, from 8.26% at

age 25 to 4.39% at age 45.

#### NOTES TO FINANCIAL STATEMENTS

### **JUNE 30, 2022**

# NOTE 11 - OTHER POST-EMPLOYMENT BENEFITS OTHER THAN PENSIONS (OPEB) (CONTINUED)

#### CHANGES IN THE TOTAL OPEB LIABILITY

Balance at beginning of year	\$ 3,323,858
Changes for the year:	
Service cost	28,169
Interest	81,019
Difference between expected and actual experience	(368,047)
Changes of Assumptions	438,621
Benefit payments	 (90,778)
Net changes	 88,984
Balance at end of year	\$ 3,412,842

#### SENSITIVITY OF THE TOTAL OPEB LIABILITY TO CHANGES IN THE DISCOUNT RATE

The following table presents the Plan's total OPEB liability, calculated using the discount rate of 1.92% as well as what the total OPEB liability would be if it were calculated using a discount rate that is 1-percentage point lower, or 1 percentage-point higher, than the current rate.

				Current		
	1% Decrease 0.92%		Discount 1.92%		1% Increase 2.92%	
Total OPEB liability	\$	3,971,540	\$	3,412,842	\$	2,964,565

# SENSITIVITY OF THE TOTAL OPEB LIABILITY TO CHANGES IN THE HEALTHCARE TREND RATE

The following table presents the net other postemployment benefit liability, calculated the healthcare trend rate if it was 1 percentage-point lower or 1 percentage-point higher than the current rate.

				Current		
	1%	Decrease		Trend	1	% Increase
	4.20%		5.20%		6.20%	
Total OPEB liability	\$	2,957,315	\$	3,412,842	\$	3,979,925

#### NOTES TO FINANCIAL STATEMENTS

# **JUNE 30, 2022**

# NOTE 11 - OTHER POST-EMPLOYMENT BENEFITS OTHER THAN PENSIONS (OPEB) (CONTINUED)

### OPEB Expense and Deferred Outflows and Inflows of Resources Related to OPEB

For the year ended June 30, 2022, the Authority recognized OPEB expenses of \$81,653. The deferred outflows of resources resulting from contributions after the measurement date will be recognized as a reduction of the net pension liability in the subsequent year. At June 30, 2022, the Authority reported deferred outflows and deferred inflows of resources related to OPEB from the following sources:

	Deferred	Deferred		
	Outflows of	Inflows of		
	Resources	Resources		
Differences between expected and actual experience	\$	\$ 606,941		
Changes of assumptions	574,672	77,653		
Contributions subsequent to the measurement date	90,778			
Total	\$ 665,450	\$ 684,594		

Amounts reported as deferred outflows of resources and deferred inflows of resources related to OPEB will be recognized in OPEB expense as follows:

	D	eferred
	C	Outflows
	(In	flows of)
Measurement Period Ending June 30,	Re	esources
2023	\$	63,243
2024		(27,535)
2025		(27,535)
2026		(27,535)
2027		(19,848)
Thereafter		20,066
Total	\$	(19,144)

#### NOTES TO FINANCIAL STATEMENTS

### **JUNE 30, 2022**

# NOTE 12 – COST-SHARING POST-EMPLOYMENT BENEFITS OTHER THAN PENSIONS (OPEB)

#### PLAN DESCRIPTION AND BENEFITS PROVIDED

The New Hampshire Retirements System is a public employee retirement system which administers a cost-sharing multiple-employer other postemployment benefit (OPEB) plan. Benefit amounts and eligibility requirements for the OPEB plan are set by state law and members are designated in statute by type. The OPEB Plan provides a medical insurance subsidy to qualified retired members. The medical insurance subsidy is a payment made by NHRS to the former employer or its insurance administrator toward the cost of health insurance for a qualified retiree, their qualified spouse and their certified dependent children with a disability who are living in the household and being cared for by the retiree.

The Authority's total OPEB liability for the plan of \$32,366 was measured as of June 30, 2021 and was determined by an actuarial valuation as of June 30, 2020. At June 30, 2022, deferred inflows of resources were \$419.

For additional plan information, please refer to the plan's website at www.nhrs.org.

# SUMMARY OF OPEB EXPENSE, DEFERRED OUTFLOWS/INFLOWS OF RESOURCES RELATED TO ALL OPEB PLANS OF THE AUTHORITY

	NHRS Plan	DHA Plan		Total
Deferred outflows of resources	\$ 665,450	\$		\$ 665,450
Deferred inflows of resources	684,594		419	685,013
Net OPEB liability	3,412,842		32,366	3,445,208
OPEB Expense	81,653		645	82,298

#### NOTE 13 – RELATED PARTY TRANSACTIONS

#### **MANAGEMENT AGREEMENTS**

The Authority provides management services to 1623 Settlement Dover Limited Partnership for a fee equal to 5.5% of collected rents. Management fees earned were \$111,709 for 2022.

#### INVESTMENTS IN THE FINANCING OF AFFORDABLE HOUSING DEVELOPMENTS

As part of the sale related to the Rental Assistance Demonstration Program, the Authority entered into a promissory note with 1623 Settlement Dover Limited Partnership for \$6,470,000. The note bears interest of 2.5% per annum and matures on December 19, 2047. As of June 30, 2022, \$6,470,000 of principal was outstanding. Deferred interest receivable totaled \$732,817 as of June 30, 2022.

#### NOTES TO FINANCIAL STATEMENTS

### **JUNE 30, 2022**

### NOTE 13 – RELATED PARTY TRANSACTIONS (CONTINUED)

### INVESTMENTS IN THE FINANCING OF AFFORDABLE HOUSING DEVELOPMENTS (CONTINUED)

As part of the sale related to the Rental Assistance Demonstration Program, the Authority entered into a second promissory note with 1623 Settlement Dover Limited Partnership for \$325,063. The note bears no interest and matures on December 19, 2047. As of June 30, 2022, \$325,063 was outstanding.

During 2020, the Authority recognized a developer fee of \$1,650,000, of which \$1,215,823 was received and \$434,177 remained outstanding at June 30, 2022. Future payments of the outstanding developer fee will be made from capital contributions to the development as well as from surplus cash.

#### INVESTMENTS IN PARTNERSHIP

DHA RAD, Inc., an entity related to the Authority, has invested \$499,920 in 1623 Settlement Dover Limited Partnership.

#### NOTE 14 – RISK MANAGEMENT

#### **LITIGATION**

The Authority is contingently liable with respect to lawsuits and other claims incidental to the ordinary course of its operations. Claims covered by the risk management program are reviewed and losses are accrued as required in the judgment of management. In the opinion of management, based on the advice of legal counsel, the ultimate disposition of lawsuits and claims will not have a material adverse effect on the financial position of the Authority.

#### **GRANTS**

Amounts received or receivable from the grantor agencies are subject to audit and adjustment by grantor agencies. If expenditures are disallowed as a result of these audits, the claims for reimbursement to the grantor agency would become a liability of the Authority. In the opinion of management, any such adjustments would not be significant.

# NOTES TO FINANCIAL STATEMENTS

# **JUNE 30, 2022**

# NOTE 15 – BLENDED COMPONENT UNITS

Condensed financial information of the Authority's component units for the year ended June 30, 2022 is presented below:

	Cor	our Osman nmunity Center	рна	RAD, Inc.	,	Total	
<del>-</del>		CHICI	DIIA	KAD, IIIC.	10001		
<b>Condensed Summary of Net Position</b>							
Assets							
Current	\$	151,222	\$		\$	151,222	
Other				499,951		499,951	
Total Assets		151,222		499,951		651,173	
Liabilities							
Current		55,732				55,732	
Total Liabilities		55,732		<u></u>		55,732	
Net Position							
Unrestricted		95,490		499,951		595,441	
Total Net Position	\$	95,490	\$	499,951	\$	595,441	
Condensed Summary of Revenues, Expenses and	nd Cha	inges in Net	Position				
Operating Revenues							
Other Revenue	\$	357,482	\$		\$	357,482	
Total Operating Revenues		357,482		<u></u>		357,482	
<b>Operating Expenses</b>							
Other Operating		300,124				300,124	
Total Operating Expenses		300,124		<u></u>		300,124	
Operating Income		57,358		<u></u>		57,358	

# NOTES TO FINANCIAL STATEMENTS

# **JUNE 30, 2022**

# NOTE 15 – BLENDED COMPONENT UNITS (CONTINUED)

	Seymour Osman Community Center	DHA RAD, Inc.	Total
Non-operating Revenues (Expenses)			
Interest Income	57		57
Enity Expense		(33)	(33)
Total Non-operating Revenues (Expenses)	57	(33)	24
Change in Net Position	57,415	(33)	57,382
<b>Beginning Net Position</b>	38,075	499,984	538,059
<b>Ending Net Position</b>	\$ 95,490	\$ 499,951	\$ 595,441
<b>Condensed Summary of Cash Flows</b>			
Net Cash Provided by (Used In):			
Operating Activities	\$ 125,253	\$	\$ 125,253
Investing	57	<del></del>	57
Net Change in Cash	125,310		125,310
Cash and cash equivalents at beginning of year	25,912	<del></del>	25,912
Cash and cash equivalents at end of year	\$ 151,222	\$	<u>\$ 151,222</u>

# SCHEDULE OF CHANGES IN THE TOTAL OPEB LIABILITY AND RELATED RATIOS

# LAST FIVE FISCAL YEARS

									Difference							
	T	otal OPEB							between				N	et Change in	T	otal OPEB
		Liability -				(	Changes of	e	xpected and		Changes of	Benefit	Т	Total OPEB		Liability -
Year		Beginning	Se	ervice cost	Interest	be	enefit terms	actı	al experience	1	Assumptions	payments		Liability		Ending
2022	\$	3,323,858	\$	28,169	\$ 81,019	\$		\$	(368,047)	\$	438,621	\$ (90,778)	\$	88,984	\$	3,412,842
2021	\$	2,990,300	\$	41,425	\$ 93,573	\$		\$		\$	283,576	\$ (85,016)	\$	333,558	\$	3,323,858
2020	\$	3,494,912	\$	38,072	\$ 126,785	\$		\$	(482,431)	\$	(125,194)	\$ (61,844)	\$	(504,612)	\$	2,990,300
2019	\$	3,410,309	\$	36,645	\$ 104,929	\$		\$		\$		\$ (56,971)	\$	84,603	\$	3,494,912
2018	\$	3,324,476	\$	36,645	\$ 104,929	\$		\$		\$		\$ (55,741)	\$	85,833	\$	3,410,309

OPEB Liability as a Percentage of Covered

Year	Cove	ered Payroll	Payroll
			_
2022	\$	351,105	972.03%
2021	\$	373,414	890.13%
2020	\$	382,230	782.33%
2019	\$	366,941	952.45%
2018	\$	352,263	968.11%

The Schedule is intended to present information for 10 years, additional years will be displayed as they become available.

# SCHEDULE OF THE PROPORTIONATE SHARE OF THE NET PENSION LIABILITY NEW HAMPSHIRE RETIREMENT SYSTEM

# LAST EIGHT FISCAL YEARS

Measurement Period Ending June 30,	Proportion of the net pension liability	ortionate share of t pension liability	Covered payroll	Proportionate share of the net pension liability as a percentage of covered payroll	Plan fiduciary net position as a percentage of the total pension liability
2021	0.032%	\$ 1,405,843	\$ 943,051	149.1%	72.220%
2020	0.032%	\$ 2,077,199	\$ 1,254,843	165.5%	58.720%
2019	0.032%	\$ 1,551,415	\$ 1,149,124	135.0%	65.590%
2018	0.034%	\$ 1,631,784	\$ 1,192,476	136.8%	64.730%
2017	0.036%	\$ 1,792,956	\$ 1,356,006	132.2%	62.660%
2016	0.036%	\$ 1,938,756	\$ 1,192,429	162.6%	58.300%
2015	0.037%	\$ 1,349,188	\$ 1,157,550	116.6%	65.470%
2014	0.035%	\$ 1,206,479	\$ 1,143,808	105.5%	66.320%

The Schedule is intended to present information for 10 years, additional years will be displayed as they become available.

# SCHEDULE OF PENSION CONTRIBUTIONS NEW HAMPSHIRE RETIREMENT SYSTEM

# LAST EIGHT FISCAL YEARS

Measurement Period Ending June 30,	ontractually red contribution	Contributions in relation to the stractually required contribution	Contribution iciency (excess)	C	overed payroll	Contributions as a percentage of covered payroll
2021	\$ 145,734	\$ 145,734	\$ 	\$	943,051	15.45%
2020	\$ 144,271	\$ 144,271	\$ 	\$	1,254,843	11.50%
2019	\$ 147,020	\$ 147,020	\$ 	\$	1,149,124	12.79%
2018	\$ 143,231	\$ 143,231	\$ 	\$	1,192,476	12.01%
2017	\$ 133,558	\$ 133,558	\$ 	\$	1,356,006	9.85%
2016	\$ 130,553	\$ 130,553	\$ 	\$	1,192,429	10.95%
2015	\$ 123,325	\$ 123,325	\$ 	\$	1,157,550	10.65%
2014	\$ 122,231	\$ 122,231	\$ 	\$	1,143,808	10.69%

The Schedule is intended to present information for 10 years, additional years will be displayed as they become available.

### NOTES TO REQUIRED SUPPLEMENTARY INFORMATION

#### **JUNE 30, 2022**

#### NOTE 1 – OTHER POSTEMPLOYMENT BENEFIT PLANS OTHER THAN PENSIONS

#### DESCRIPTION OF REQUIRED SUPPLEMENTARY INFORMATION

The Schedule of Changes in the Total OPEB Liability and Related Ratios details the Plan's other postemployment benefit liability and the covered employee payroll. It demonstrates the Plan's total liability and the Plan's liability as a percentage of covered payroll.

#### 10-YEAR TREND INFORMATION

The Schedule of Changes in the Total OPEB Liability and Related Ratios is intended to present information for 10 years. Until a 10-year trend is compiled, information is presented for those years in which information is available.

#### **CHANGES IN BENEFIT TERMS**

There were no changes in benefit terms from the prior measurement date.

#### **CHANGES IN ASSUMPTIONS**

Effective June 30, 2022;

- Discount rate is 1.92%, previously 2.45%
- Healthcare trend rate is 5.20%, previously 5.90%

#### NOTE 2 – PENSION PLAN SCHEDULES

### DESCRIPTION OF REQUIRED SUPPLEMENTARY INFORMATION

The Schedule of the Proportionate Share of the Net Pension Liability presents multi-year trend information on the Authority's share of the Net Pension Liability and related ratios.

The Schedule of Contributions presents multiyear trend information for the Authority's required and actual contributions relating to the pension plan.

#### 10-YEAR TREND INFORMATION

The Schedules of the Proportionate Share of the Net Pension Liability and the Schedule of Contributions are intended to present information for 10 years. Until a 10-year trend is compiled, information is presented for those years in which information is available.

# NOTES TO REQUIRED SUPPLEMENTARY INFORMATION (CONTINUED)

# **JUNE 30, 2022**

# NOTE 2 – PENSION PLAN SCHEDULES (CONTINUED)

# **CHANGES IN BENEFIT TERMS**

There were no changes in benefit terms from the prior measurement date.

# **CHANGES IN ASSUMPTIONS**

There were no changes in assumptions from the prior measurement date.

# SUPPLEMENTARY FINANCIAL DATA SCHEDULE

# **JUNE 30, 2022**

FDS					
Line Item	Description	AMP 01	AMP 02	AMP 03	AMPs
Item	Description	AMI UI	AMI UZ	AMI 03	AMIS
111	Cash - Unrestricted	-	353,739	1,062,177	1,415,916
113	Cash - Other Restricted	-	-	-	-
114	Cash - Tenant Security Deposits	2,057	22,433	61,480	85,970
100	Total Cash	2,057	376,172	1,123,657	1,501,886
			,	, ,	, ,
122	Accounts Receivable - HUD Other Projects	-	-	-	-
124	Accounts Receivable - Other Government	-	-	-	-
125	Accounts Receivable - Miscellaneous	-	-	-	-
126	Accounts Receivable - Tenants	-	1,261	1,407	2,668
126.1	Allowance for Doubtful Accounts -Tenants	-	(560)	(420)	(980)
128	Fraud Recovery	-	-	-	-
128.1	Allowance for Doubtful Accounts - Fraud	-	-	=	-
129	Accrued Interest Receivable	732,817	-	-	732,817
120	Total Receivables, Net of Allowances for Doubtful Accounts	732,817	701	987	734,505
131	Investments - Unrestricted	221,054	220,898	743,193	1,185,145
142	Prepaid Expenses and Other Assets	3,540	6,167	12,647	22,354
150	Total Current Assets	959,468	603,938	1,880,484	3,443,890
161	Land	18,337	169,874	476,678	664,889
162	Buildings	1,291,730	7,485,719	13,379,275	22,156,724
164	Furniture, Equipment & Machinery - Administration	201,562	110,167	361,840	673,569
166	Accumulated Depreciation	(1,161,697)	(6,160,696)	(12,045,630)	(19,368,023)
167	Construction in Progress	1,300	14,706	700,320	716,326
160	Total Capital Assets, Net of Accumulated Depreciation	351,232	1,619,770	2,872,483	4,843,485
171	Notes, Loans and Mortgages Receivable - Non-Current	6,795,063	-	-	6,795,063
174	Other Assets	-	-	-	-
180	Total Non-Current Assets	7,146,295	1,619,770	2,872,483	11,638,548
200	Deferred Outflow of Resources	198,704	104,795	214,685	518,184
290	Total Assets and Deferred Outflow of Resources	8,304,467	2,328,503	4,967,652	15,600,622
312	Accounts Payable <= 90 Days	4,642	19,879	25,924	50,445
321	Accrued Wage/Payroll Taxes Payable	586	6,702	12,781	20,069
J41	1 1001ucu 11 ugo/1 uyi0ii 1 uxos 1 uyu0ic	300	0,702	12,701	20,009

See Independent Auditors' Report

# SUPPLEMENTARY FINANCIAL DATA SCHEDULE

# **JUNE 30, 2022**

FDS					
Line					
Item	Description	AMP 01	AMP 02	AMP 03	AMPs
322	Accrued Compensated Absences - Current Portion	-	9,403	28,774	38,177
325	Accrued Interest Payable	-	-	-	-
333	Accounts Payable - Other Government	5,565	25,781	69,971	101,317
341	Tenant Security Deposits	2,057	22,433	61,480	85,970
342	Unearned Revenue	-	7,443	15,614	23,057
343	Current Portion of Long-term Debt - Capital Projects/Mortgage Revenue	-	=	=	-
345	Other Current Liabilities	-	-	657	657
310	Total Current Liabilities	12,850	91,641	215,201	319,692
351	Long-term Debt, Net of Current - Capital Projects/Mortgage Revenue	-	-	-	-
353	Non-current Liabilities - Other	-	-	-	-
357	Accrued Pension and OPEB Liabilities	1,550,988	414,654	719,846	2,685,488
350	Total Non-Current Liabilities	1,550,988	414,654	719,846	2,685,488
300	Total Liabilities	1,563,838	506,295	935,047	3,005,180
500	Total Bitolifico	1,505,050	300,233	755,017	3,003,100
400	Deferred Inflow of Resources	11,825	139,722	298,183	449,730
508.4	Net Investment in Capital Assets	351,232	1,619,770	2,872,483	4,843,485
511.4	Restricted Net Position	-	-	-,0,2,.00	-
512.4	Unrestricted Net Position	6,377,572	62,716	861,939	7,302,227
513	Total Equity - Net Assets / Position	6,728,804	1,682,486	3,734,422	12,145,712
600	Total Liab., Def. Inflow of Res., and Equity - Net Assets / Position	8,304,467	2,328,503	4,967,652	15,600,622
	, <b>1</b> ,		, ,	, ,	
70300	Net Tenant Rental Revenue	-	384,366	957,325	1,341,691
70500	Total Tenant Revenue	-	384,366	957,325	1,341,691
70600	HUD PHA Operating Grants	_	377,127	633,656	1,010,783
70610	Capital Grants	1,300	1,400	405,270	407,970
70710	Management Fee	-	-	-	=
70720	Asset Management Fee	-	-	-	-
70730	Book Keeping Fee	-	-	-	-
70740	Front Line Service Fee	-	-	-	-
70700	Total Fee Revenue	-	-	-	-

See Independent Auditors' Report

# SUPPLEMENTARY FINANCIAL DATA SCHEDULE

# **JUNE 30, 2022**

FDS					
Line					
Item	Description	AMP 01	AMP 02	AMP 03	AMPs
	·				
70800	Other Government Grants	-	-	-	-
71100	Investment Income - Unrestricted	131	68	498	697
71200	Mortgage Interest Income	161,750	-	-	161,750
71400	Fraud Recovery	-	-	-	-
71500	Other Revenue	98,205	6,778	17,022	122,005
70000	Total Revenue	261,386	769,739	2,013,771	3,044,896
		,	,	, ,	
91100	Administrative Salaries	-	34,623	68,715	103,338
91200	Auditing Fees	-	1,804	3,630	5,434
91300	Management Fee	-	96,433	195,697	292,130
91310	Book-keeping Fee	-	8,025	16,282	24,307
91500	Employee Benefit contributions - Administrative	-	23,239	49,072	72,311
91600	Office Expenses	-	22,135	49,442	71,577
91700	Legal Expense	-	1,980	974	2,954
91800	Travel	_	569	1,706	2,275
91900	Other	203	219	447	869
91000	Total Operating - Administrative	203	189.027	385,965	575,195
	1 6				,
92000	Asset Management Fee	-	10,800	22,080	32,880
92100	Tenant Services - Salaries	-	5,757	7,085	12,842
92300	Employee Benefit Contributions - Tenant Services	-	3,603	2,385	5,988
92400	Tenant Services - Other	_	-	-	-
92500	Total Tenant Services	-	9,360	9,470	18,830
			. ,	.,	- ,
93100	Water	3,327	46,534	78,413	128,274
93200	Electricity	18,736	31,932	98,869	149,537
93300	Gas	19,070	48,085	80,334	147,489
93400	Fuel	-	-	-	_
93000	Total Utilities	41,133	126,551	257,616	425,300
		-,	- ,	,	- /- * *
94100	Ordinary Maintenance and Operations - Labor	10,680	89,918	202,169	302,767
94200	Ordinary Maintenance and Operations - Materials and Other	14,256	29,699	62,345	106,300
94300	Ordinary Maintenance and Operations Contracts	16,965	70,327	125,033	212,325
94500	Employee Benefit Contributions - Ordinary Maintenance	5,037	44,728	92,830	142,595
94000	Total Maintenance	46,938	234,672	482,377	763,987
		10,550	,.,2	, /	

See Independent Auditors' Report

## SUPPLEMENTARY FINANCIAL DATA SCHEDULE

# **JUNE 30, 2022**

FDS					
Line Item	Description	AMP 01	AMP 02	AMP 03	AMPs
Ittiii	Description	Ami	AMI 02	AMI 03	AMIS
95200	Protective Services - Other Contract Costs	-	3,936	8,064	12,000
95000	Total Protective Services	-	3,936	8,064	12,000
				ĺ	· ·
96110	Property Insurance	1,891	26,514	50,929	79,334
96120	Liability Insurance	1,214	7,663	15,557	24,434
96140	All Other Insurance	250	4,113	9,969	14,332
96100	Total insurance Premiums	3,355	38,290	76,455	118,100
96200	Other General Expenses	-	-	-	-
96210	Compensated Absences	-	1,281	23,264	24,545
96300	Payments in Lieu of Taxes	5,565	25,781	69,971	101,317
96400	Bad debt - Tenant Rents	-	454	1	455
96000	Total Other General Expenses	5,565	27,516	93,236	126,317
96710	Interest of Mortgage (or Bonds) Payable	-	-	-	-
96700	Total Interest Expense and Amortization Cost	-	-	-	-
0.6000	T . 10	07.104	640.150	1 225 262	2.072.600
96900	Total Operating Expenses	97,194	640,152	1,335,263	2,072,609
97000	Excess of Operating Revenue over Operating Expenses	164,192	129,587	678,508	972,287
97000	Excess of Operating Revenue over Operating Expenses	104,192	129,387	0/8,308	972,287
97100	Extraordinary Maintenance	678	22,332	48,082	71,092
97300	Housing Assistance Payments	-		-	-
97400	Depreciation Expense	40,023	219,647	394,942	654,612
90000	Total Expenses	137,895	882,131	1,778,287	2,798,313
10010	Operating Transfer In	-	43,635	87,324	130,959
10020	Operating transfer Out	-	(43,635)	(87,324)	(130,959)
10100	Total Other financing Sources (Uses)	-	-	-	-
10000	Excess (Deficiency) of Total Revenue Over (Under) Total Expenses	123,491	(112,392)	235,484	246,583
11020	D 14 1D1(D::1D				
11020 11030	Required Annual Debt Principal Payments	- ( (05.212	1 704 979	2 409 029	11.000.100
	Beginning Equity	6,605,313	1,794,878	3,498,938	11,899,129
11040	Prior Period Adjustments, Equity Transfers and Correction of Errors	-	-	-	-
11170	Administrative Fee Equity	-	-	=	-

## SUPPLEMENTARY FINANCIAL DATA SCHEDULE

# **JUNE 30, 2022**

FDS Line Item	Description	AMP 01	AMP 02	AMP 03	AMPs
11190	Unit Months Available	=	1,080	2,208	3,288
11210	Number of Unit Months Leased	-	1,070	2,171	3,241
11620	Building Purchases	1,300	1,400	405,270	407,970

## SUPPLEMENTARY FINANCIAL DATA SCHEDULE

# **JUNE 30, 2022**

FDS Line Item	Description	Resident Opportunity and Supportive Services	Housing Choice Vouchers	Mainstream Vouchers	Other Federal Program 1
111	Cash - Unrestricted	-	535,493	22,996	-
113	Cash - Other Restricted	-	202,148	5,423	-
114	Cash - Tenant Security Deposits	-	-	-	-
100	Total Cash	-	737,641	28,419	-
122	Accounts Receivable - HUD Other Projects	_	46,173	-	_
124	Accounts Receivable - Other Government	_	-	_	_
125	Accounts Receivable - Miscellaneous	_	_	-	-
126	Accounts Receivable - Tenants	_	-	_	_
126.1	Allowance for Doubtful Accounts -Tenants	_	_	_	_
128	Fraud Recovery	_	18,628	-	_
128.1	Allowance for Doubtful Accounts - Fraud	_	(18,628)	_	_
129	Accrued Interest Receivable	-	(10,020)	_	_
120	Total Receivables, Net of Allowances for Doubtful Accounts	_	46,173	_	_
	,		- 7 - 1		
131	Investments - Unrestricted	-	-	-	-
142	Prepaid Expenses and Other Assets	-	-	-	-
150	Total Current Assets	-	783,814	28,419	-
161	Land	=	-	-	=
162	Buildings	-	-	-	-
164	Furniture, Equipment & Machinery - Administration	-	-	-	-
166	Accumulated Depreciation	-	-	-	-
167	Construction in Progress	-	-	-	-
160	Total Capital Assets, Net of Accumulated Depreciation	-	-	-	-
171	Notes, Loans and Mortgages Receivable - Non-Current	_	_	_	_
174	Other Assets	<u> </u>	-	-	
180	Total Non-Current Assets		-	-	
100	TOMETON CHICKENOOUS	<u> </u>	_	-	_
200	Deferred Outflow of Resources	-	75,077	-	-
290	Total Assets and Deferred Outflow of Resources	-	858,891	28,419	-
212	D 11 - 00 D		15.51		
312	Accounts Payable <= 90 Days	-	15,711	=	=

## SUPPLEMENTARY FINANCIAL DATA SCHEDULE

# **JUNE 30, 2022**

FDS Line Item	Description	Resident Opportunity and Supportive Services	Housing Choice Vouchers	Mainstream Vouchers	Other Federal Program 1
321	Accrued Wage/Payroll Taxes Payable	-	3,613	-	-
322	Accrued Compensated Absences - Current Portion	-	7,322	-	-
325	Accrued Interest Payable	-	-	-	-
333	Accounts Payable - Other Government	-	-	-	-
341	Tenant Security Deposits	-	-	-	-
342	Unearned Revenue	-	-	-	-
343	Current Portion of Long-term Debt - Capital Projects/Mortgage Revenue	-	-	-	-
345	Other Current Liabilities	-	-	-	-
310	Total Current Liabilities	-	26,646	-	-
351	Long-term Debt, Net of Current - Capital Projects/Mortgage Revenue	-	-	-	-
353	Non-current Liabilities - Other	-	202,148	-	-
357	Accrued Pension and OPEB Liabilities	-	200,202	-	-
350	Total Non-Current Liabilities	-	402,350	-	-
300	Total Liabilities	-	428,996	-	-
400	Deferred Inflow of Resources	-	114,490	-	-
508.4	Net Investment in Capital Assets		-	-	_
511.4	Restricted Net Position	-	=	5,423	=
512.4	Unrestricted Net Position	-	315,405	22,996	=
513	Total Equity - Net Assets / Position	-	315,405	28,419	-
600	Total Liab., Def. Inflow of Res., and Equity - Net Assets / Position	-	858,891	28,419	-
70300	Net Tenant Rental Revenue	-	-	-	-
70500	Total Tenant Revenue	-	-	-	-
70600	HUD PHA Operating Grants	60,866	4,974,988	305,781	-
70610	Capital Grants	-	-	-	-
70710	Management Fee	-	-	-	-
70720	Asset Management Fee	-	=	-	-
70730	Book Keeping Fee	-	-	-	-
70740	Front Line Service Fee	-	-	-	_

## SUPPLEMENTARY FINANCIAL DATA SCHEDULE

# **JUNE 30, 2022**

FDS Line Item	Description	Resident Opportunity and Supportive Services	Housing Choice Vouchers	Mainstream Vouchers	Other Federal Program 1
70700	Total Fee Revenue				
/0/00	Total Fee Revenue	-	-	-	-
70800	Other Government Grants	_	_	-	84,433
71100	Investment Income - Unrestricted	_	36	_	-
71200	Mortgage Interest Income	-	-	-	=
71400	Fraud Recovery	-	3,050	-	=
71500	Other Revenue	-	3,840	-	=
70000	Total Revenue	60,866	4,981,914	305,781	84,433
		ĺ	,	ĺ	,
91100	Administrative Salaries	-	116,221	5,270	-
91200	Auditing Fees	-	8,966	1,000	-
91300	Management Fee	-	99,747	6,724	-
91310	Book-keeping Fee	-	42,555	2,700	-
91500	Employee Benefit contributions - Administrative	-	41,632	1,675	-
91600	Office Expenses	-	75,003	4,759	-
91700	Legal Expense	-	-	-	-
91800	Travel	-	7,675	487	-
91900	Other	-	7,546	479	-
91000	Total Operating - Administrative	-	399,345	23,094	-
92000	Asset Management Fee	-	-	-	-
92100	Tenant Services - Salaries	32,572	-	-	-
92300	Employee Benefit Contributions - Tenant Services	18,297	-	-	=
92400	Tenant Services - Other	9,997	-	-	=
92500	Total Tenant Services	60,866	-	-	=
93100	Water	-	-	-	-
93200	Electricity	-	-	-	-
93300	Gas	-	-	-	-
93400	Fuel	-	-	-	-
93000	Total Utilities	-	-	-	-
94100	Ordinary Maintenance and Operations - Labor	-	-	-	-
94200	Ordinary Maintenance and Operations - Materials and Other	-	-	-	-
94300	Ordinary Maintenance and Operations Contracts	-	-	-	-

## SUPPLEMENTARY FINANCIAL DATA SCHEDULE

# **JUNE 30, 2022**

FDS Line Item	Description	Resident Opportunity and Supportive Services	Housing Choice Vouchers	Mainstream Vouchers	Other Federal Program 1
94500	Employee Benefit Contributions - Ordinary Maintenance		_	_	_
94000	Total Maintenance	-	-	-	-
95200	Protective Services - Other Contract Costs	-	-	-	-
95000	Total Protective Services	-	-	-	-
96110	Property Insurance	-	-	-	-
96120	Liability Insurance	-	4,215	267	-
96140	All Other Insurance	-	-	-	-
96100	Total insurance Premiums	-	4,215	267	-
96200	Other General Expenses	_	3,955	_	_
96210	Compensated Absences	_	12,291	_	_
96300	Payments in Lieu of Taxes	_	-	_	_
96400	Bad debt - Tenant Rents	-	_	_	_
96000	Total Other General Expenses	-	16,246	-	-
96710	Interest of Mortgage (or Bonds) Payable	_	_	_	_
96700	Total Interest Expense and Amortization Cost	-	-	-	-
96900	Total Operating Expenses	60,866	419,806	23,361	-
97000	Excess of Operating Revenue over Operating Expenses	-	4,562,108	282,420	84,433
97100	Extraordinary Maintenance	-	_	_	_
97300	Housing Assistance Payments	-	4,512,956	266,738	-
97400	Depreciation Expense	-			-
90000	Total Expenses	60,866	4,932,762	290,099	-
10010	Operating Transfer In	_	_	_	_
10020	Operating transfer Out	-	_	-	(84,433)
10100	Total Other financing Sources (Uses)	-	-	-	(84,433)
10000	Excess (Deficiency) of Total Revenue Over (Under) Total Expenses		49,152	15,682	_
10000	Execus (Deficiency) of Total Revenue Over (Older) Total Expelleds	-	77,132	15,002	-

## SUPPLEMENTARY FINANCIAL DATA SCHEDULE

# **JUNE 30, 2022**

FDS Line Item	Description	Resident Opportunity and Supportive Services	Housing Choice Vouchers	Mainstream Vouchers	Other Federal Program 1
11020	Required Annual Debt Principal Payments	-	-	-	-
11030	Beginning Equity	-	266,253	12,737	-
11040	Prior Period Adjustments, Equity Transfers and Correction of Errors	-	-	-	-
11170	Administrative Fee Equity	-	315,405	-	-
11190	Unit Months Available	=	6,012	360	-
11210	Number of Unit Months Leased	=	5,674	360	-
11620	Building Purchases	=	-	-	-

## SUPPLEMENTARY FINANCIAL DATA SCHEDULE

# **JUNE 30, 2022**

FDS			PIH Family Self		
Line		HCV CARES Act	Sufficiency		Component Unit -
Item	Description	Funding	Program	State/Local	Blended
111	Cash - Unrestricted	-	-	642,143	163,400
113	Cash - Other Restricted	-	-	51,938	-
114	Cash - Tenant Security Deposits	-	-	11,102	-
100	Total Cash	-	-	705,183	163,400
122	Accounts Receivable - HUD Other Projects	-	-	-	-
124	Accounts Receivable - Other Government	-	-	-	38,477
125	Accounts Receivable - Miscellaneous	-	-	-	-
126	Accounts Receivable - Tenants	-	-	4,878	-
126.1	Allowance for Doubtful Accounts -Tenants	-	-	-	-
128	Fraud Recovery	-	-	-	-
128.1	Allowance for Doubtful Accounts - Fraud	-	-	-	-
129	Accrued Interest Receivable	-	-	-	-
120	Total Receivables, Net of Allowances for Doubtful Accounts	-	-	4,878	38,477
131	Investments - Unrestricted	_	_	342,309	_
142	Prepaid Expenses and Other Assets		_	5 12,505	_
150	Total Current Assets		_	1,052,370	201,877
130	Total Culter Abbets			1,032,370	201,077
161	Land	-	-	627,700	_
162	Buildings	-	-	998,550	_
164	Furniture, Equipment & Machinery - Administration	-	-	-	7,838
166	Accumulated Depreciation	-	-	(106,491)	(7,838)
167	Construction in Progress	-	=	-	-
160	Total Capital Assets, Net of Accumulated Depreciation	-	=	1,519,759	-
				,	
171	Notes, Loans and Mortgages Receivable - Non-Current	-	=	434,177	-
174	Other Assets	-	=	-	499,920
180	Total Non-Current Assets	-	-	1,953,936	499,920
200	Deferred Outflow of Resources	-	-	-	-
290	Total Assets and Deferred Outflow of Resources	-	-	3,006,306	701,797
312	Accounts Payable <= 90 Days	-	-	-	4,481
321	Accrued Wage/Payroll Taxes Payable	-	-	-	-

## SUPPLEMENTARY FINANCIAL DATA SCHEDULE

# **JUNE 30, 2022**

325 333 341	Accrued Compensated Absences - Current Portion Accrued Interest Payable	Funding -	Sufficiency Program	State/Local	Component Unit - Blended
325 333 341	Accrued Interest Payable	-			
325 333 341	Accrued Interest Payable	-			
333 341	7		-	-	-
341		-	-	-	-
	Accounts Payable - Other Government	-	-	8,588	-
342	Tenant Security Deposits	-	-	11,102	-
	Unearned Revenue	-	-	-	20,522
	Current Portion of Long-term Debt - Capital Projects/Mortgage Revenue	-	-	-	-
	Other Current Liabilities	-	-	-	-
310	Total Current Liabilities	-	-	19,690	25,003
351	Long-term Debt, Net of Current - Capital Projects/Mortgage Revenue	-	-	-	-
353	Non-current Liabilities - Other	-	-	51,607	-
357	Accrued Pension and OPEB Liabilities	-	-	-	-
350	Total Non-Current Liabilities	-	-	51,607	-
300	Total Liabilities			71,297	25,003
300	Total Liabilities	-	-	/1,29/	25,005
400	Deferred Inflow of Resources	-	-	-	-
508.4	Net Investment in Capital Assets		-	1,519,759	_
511.4	Restricted Net Position	-	-	-	=
	Unrestricted Net Position	-	-	1,415,250	676,794
513	Total Equity - Net Assets / Position	-	-	2,935,009	676,794
600	Total Liab., Def. Inflow of Res., and Equity - Net Assets / Position	_	-	3,006,306	701,797
	• •				
70300	Net Tenant Rental Revenue	-	=	99,861	=
70500	Total Tenant Revenue	-	-	99,861	-
70600	HUD PHA Operating Grants	34,825	106,939		_
	Capital Grants	,025	-	_	_
	Management Fee	_	_	_	_
	Asset Management Fee	-	_	-	_
	Book Keeping Fee	-	-	_	_
	Front Line Service Fee	-	-	-	_
	Total Fee Revenue	-	-	-	-

## SUPPLEMENTARY FINANCIAL DATA SCHEDULE

# **JUNE 30, 2022**

		HCV CARES Act	PIH Family Self Sufficiency		Component Unit -
Item	Description	Funding	Program	State/Local	Blended
70800	Other Government Grants	-	-	-	-
71100	Investment Income - Unrestricted	-	-	695	28
	Mortgage Interest Income	-	=	=	=
71400	Fraud Recovery	-	=	=	-
71500	Other Revenue	-	=	72,731	248,886
70000	Total Revenue	34,825	106,939	173,287	248,914
91100	Administrative Salaries	19,455	=	-	-
91200	Auditing Fees	-	-	=	5,200
91300	Management Fee	-	-	-	-
91310	Book-keeping Fee	-	-	=	-
91500	Employee Benefit contributions - Administrative	12,381	=	-	-
91600	Office Expenses	2,989	=	-	4,665
91700	Legal Expense	-	-	990	-
91800	Travel	-	-	-	720
91900	Other	-	-	-	-
91000	Total Operating - Administrative	34,825	-	990	10,585
92000	Asset Management Fee	-	-	=	-
92100	Tenant Services - Salaries	-	62,429	-	107,540
92300	Employee Benefit Contributions - Tenant Services	-	44,510	-	27,007
92400	Tenant Services - Other	-	-	-	125,783
92500	Total Tenant Services	-	106,939	-	260,330
93100	Water	-	-	6,149	-
93200	Electricity	-	=	3,779	-
93300	Gas	-	=	4,057	-
93400	Fuel	-	-	-	-
93000	Total Utilities	-	-	13,985	-
94100	Ordinary Maintenance and Operations - Labor	-	-	-	-
94200	Ordinary Maintenance and Operations - Materials and Other	-	-	1,515	-
94300	Ordinary Maintenance and Operations Contracts	-	-	30,411	-
94500	Employee Benefit Contributions - Ordinary Maintenance	-	-	-	-
94000	Total Maintenance	-	-	31,926	-

## SUPPLEMENTARY FINANCIAL DATA SCHEDULE

# **JUNE 30, 2022**

FDS Line		HCV CARES Act	PIH Family Self Sufficiency		Component Unit -
Item	Description	Funding	Program	State/Local	Blended
95200	Protective Services - Other Contract Costs	-	-	-	-
95000	Total Protective Services	-	-	-	-
96110	Property Insurance		-		_
96120	Liability Insurance	-	-	_	-
96140	All Other Insurance	_	-	4,619	4,079
96100	Total insurance Premiums	-	-	4,619	4,079
96200	Other County Francisco			2.071	
	Other General Expenses	-	=	2,071	-
96210	Compensated Absences	-	-	- 0.226	-
96300	Payments in Lieu of Taxes	-	-	9,236	-
96400	Bad debt - Tenant Rents	-	=	11 207	=
96000	Total Other General Expenses	-	-	11,307	-
96710	Interest of Mortgage (or Bonds) Payable	-	-	-	-
96700	Total Interest Expense and Amortization Cost	-	-	-	-
96900	Total Operating Expenses	34,825	106,939	62,827	274,994
70700	Total Operating Expenses	3 1,023	100,555	02,027	271,551
97000	Excess of Operating Revenue over Operating Expenses	-	-	110,460	(26,080)
97100	Extraordinary Maintenance	-	-	5,073	-
97300	Housing Assistance Payments	-	-	-	-
97400	Depreciation Expense	-	-	27,980	-
90000	Total Expenses	34,825	106,939	95,880	274,994
10010	Operating Transfer In	_	-		107,433
10020	Operating transfer Out	-	-	(23,000)	-
10100	Total Other financing Sources (Uses)	-	-	(23,000)	107,433
10000	Excess (Deficiency) of Total Revenue Over (Under) Total Expenses	-	-	54,407	81,353
11020	Required Annual Debt Principal Payments	-	-		_
11030	Beginning Equity	-	_	2,880,602	595,441
11040	Prior Period Adjustments, Equity Transfers and Correction of Errors	-	-	-,,,,,,,	-
11170	Administrative Fee Equity	-	=	=	=

## SUPPLEMENTARY FINANCIAL DATA SCHEDULE

# **JUNE 30, 2022**

FDS Line Item	Description	HCV CARES Act Funding	PIH Family Self Sufficiency Program	State/Local	Component Unit - Blended
11190	Unit Months Available	=	=	41	-
11210	Number of Unit Months Leased	-	=	41	-
11620	Building Purchases	-	-	-	-

## SUPPLEMENTARY FINANCIAL DATA SCHEDULE

# **JUNE 30, 2022**

FDS		Component Unit -			
Line		Discretely			
Item	Description	Presented	COCC	Eliminations	Total
111	Cash - Unrestricted	241,876	84,679	-	3,106,503
113	Cash - Other Restricted	942,266	-	-	1,201,775
114	Cash - Tenant Security Deposits	49,842	-	-	146,914
100	Total Cash	1,233,984	84,679	-	4,455,192
122	Accounts Receivable - HUD Other Projects	-	-	-	46,173
124	Accounts Receivable - Other Government	-	-	=	38,477
125	Accounts Receivable - Miscellaneous	1,083	10,216	=	11,299
126	Accounts Receivable - Tenants	12,849	-	-	20,395
126.1	Allowance for Doubtful Accounts -Tenants	-	-	=	(980)
128	Fraud Recovery	-	-	=	18,628
128.1	Allowance for Doubtful Accounts - Fraud	-	-	=	(18,628)
129	Accrued Interest Receivable	-	-	=	732,817
120	Total Receivables, Net of Allowances for Doubtful Accounts	13,932	10,216	=	848,181
131	Investments - Unrestricted	-	-	=	1,527,454
142	Prepaid Expenses and Other Assets	-	24,150	=	46,504
150	Total Current Assets	1,247,916	119,045	-	6,877,331
161	Land	1,171,122	-	=	2,463,711
162	Buildings	17,530,811	-	=	40,686,085
164	Furniture, Equipment & Machinery - Administration	678,490	157,537	=	1,517,434
166	Accumulated Depreciation	(1,283,333)	(144,377)	=	(20,910,062)
167	Construction in Progress	-	-	=	716,326
160	Total Capital Assets, Net of Accumulated Depreciation	18,097,090	13,160	=	24,473,494
171	Notes, Loans and Mortgages Receivable - Non-Current	-	-	=	7,229,240
174	Other Assets	131,127	-	=	631,047
180	Total Non-Current Assets	18,228,217	13,160	-	32,333,781
200	Deferred Outflow of Resources	-	470,092	-	1,063,353
290	Total Assets and Deferred Outflow of Resources	19,476,133	602,297	-	40,274,465
312	Accounts Payable <= 90 Days	48,598	8,206	-	127,441
321	Accrued Wage/Payroll Taxes Payable	-	14,284	-	37,966

## SUPPLEMENTARY FINANCIAL DATA SCHEDULE

# **JUNE 30, 2022**

FDS		Component Unit -			
Line		Discretely			
Item	Description	Presented	COCC	Eliminations	Total
			10.051		
322	Accrued Compensated Absences - Current Portion	-	49,924	-	95,423
325	Accrued Interest Payable	29,647	-	-	29,647
333	Accounts Payable - Other Government	35,322	-	-	145,227
341	Tenant Security Deposits	49,842	-	-	146,914
342	Unearned Revenue	-	-	-	43,579
343	Current Portion of Long-term Debt - Capital Projects/Mortgage Revenue	49,718	-	-	49,718
345	Other Current Liabilities	44,759	-	-	45,416
310	Total Current Liabilities	257,886	72,414	-	721,331
351	Long-term Debt, Net of Current - Capital Projects/Mortgage Revenue	13,535,624	-	-	13,535,624
353	Non-current Liabilities - Other	534,177	-	-	787,932
357	Accrued Pension and OPEB Liabilities	-	1,965,361	-	4,851,051
350	Total Non-Current Liabilities	14,069,801	1,965,361	-	19,174,607
300	Total Liabilities	14,327,687	2,037,775	-	19,895,938
400	Deferred Inflow of Resources	-	607,395	-	1,171,615
508.4	Net Investment in Capital Assets	4,511,748	13,160	-	10,888,152
511.4	Restricted Net Position	-	-	_	5,423
512.4	Unrestricted Net Position	636,698	(2,056,033)	_	8,313,337
513	Total Equity - Net Assets / Position	5,148,446	(2,042,873)	-	19,206,912
600	Total Liab., Def. Inflow of Res., and Equity - Net Assets / Position	19,476,133	602,297	_	40,274,465
000	Total Blab., Bel. lillow of Rest, and Belatty Tee Assets / Tosition	17,470,133	002,277		40,274,403
70300	Net Tenant Rental Revenue	2,024,721	=	=	3,466,273
70500	Total Tenant Revenue	2,024,721	-	-	3,466,273
70600	HUD PHA Operating Grants	-	_	-	6,494,182
70610	Capital Grants	-	-	=	407,970
70710	Management Fee	-	398,601	(398,601)	-
70720	Asset Management Fee	-	32,880	(32,880)	-
70730	Book Keeping Fee	-	69,562	(69,562)	-
70740	Front Line Service Fee	-	69,323	(69,323)	-
70700	Total Fee Revenue	-	570,366	(570,366)	-

## SUPPLEMENTARY FINANCIAL DATA SCHEDULE

# **JUNE 30, 2022**

FDS		Component Unit -			
Line Item	Description	Discretely Presented	COCC	Eliminations	Total
Ittili	Description	Tresented	cocc	Limitations	Total
70800	Other Government Grants	-	-	-	84,433
71100	Investment Income - Unrestricted	1,074	1,797	-	4,327
71200	Mortgage Interest Income	-	´ <u>-</u>	-	161,750
71400	Fraud Recovery	-	-	-	3,050
71500	Other Revenue	852,914	133,460	-	1,433,836
70000	Total Revenue	2,878,709	705,623	(570,366)	12,055,821
			,	` '	
91100	Administrative Salaries	50,033	228,832	-	523,149
91200	Auditing Fees	7,000	6,600	-	34,200
91300	Management Fee	-	-	(398,601)	-
91310	Book-keeping Fee	-	-	(69,562)	-
91500	Employee Benefit contributions - Administrative	44,505	54,302	-	226,806
91600	Office Expenses	35,937	58,172	-	253,102
91700	Legal Expense	3,195	1,277	-	8,416
91800	Travel	733	10,980	-	22,870
91900	Other	112,225	39,242	-	160,361
91000	Total Operating - Administrative	253,628	399,405	(468,163)	1,228,904
	•				
92000	Asset Management Fee	-	-	(32,880)	=
92100	Tenant Services - Salaries	65,542	-	-	280,925
92300	Employee Benefit Contributions - Tenant Services	25,770	-	-	121,572
92400	Tenant Services - Other	-	-	-	135,780
92500	Total Tenant Services	91,312	-	-	538,277
93100	Water	146,936	-	=	281,359
93200	Electricity	46,881	-	-	200,197
93300	Gas	-	-	-	151,546
93400	Fuel	159,931	-	-	159,931
93000	Total Utilities	353,748	-	-	793,033
94100	Ordinary Maintenance and Operations - Labor	198,661	130,279	-	631,707
94200	Ordinary Maintenance and Operations - Materials and Other	57,331	2,807	-	167,953
94300	Ordinary Maintenance and Operations Contracts	113,693	13,653	(69,323)	300,759
94500	Employee Benefit Contributions - Ordinary Maintenance	139,289	114,911	-	396,795
94000	Total Maintenance	508,974	261,650	(69,323)	1,497,214

## SUPPLEMENTARY FINANCIAL DATA SCHEDULE

# **JUNE 30, 2022**

FDS		Component Unit -			
Line		Discretely			
Item	Description	Presented	COCC	Eliminations	Total
95200	Durch skins Comings Other Contract Contr				12,000
95200	Protective Services - Other Contract Costs	-	-	-	
93000	Total Protective Services	-	-	-	12,000
96110	Property Insurance	52,913	-	-	132,247
96120	Liability Insurance	-	-	-	28,916
96140	All Other Insurance	-	18,380	-	41,410
96100	Total insurance Premiums	52,913	18,380	-	202,573
96200	Other General Expenses	27,600	-	-	33,626
96210	Compensated Absences	1	29,592	-	66,429
96300	Payments in Lieu of Taxes	28,637	-	-	139,190
96400	Bad debt - Tenant Rents	12,187	-	-	12,642
96000	Total Other General Expenses	68,425	29,592	-	251,887
96710	Interest of Mortgage (or Bonds) Payable	519,431	-	-	519,431
96700	Total Interest Expense and Amortization Cost	519,431	-	-	519,431
0.000	T (10	1.040.421	700.027	(570.266)	5.042.210
96900	Total Operating Expenses	1,848,431	709,027	(570,366)	5,043,319
97000	Excess of Operating Revenue over Operating Expenses	1,030,278	(3,404)	-	7,012,502
97000	Excess of Operating Revenue over Operating Expenses	1,030,278	(3,404)	-	7,012,302
97100	Extraordinary Maintenance	-	7,728	-	83,893
97300	Housing Assistance Payments	-	-	-	4,779,694
97400	Depreciation Expense	488,458	12,767	=	1,183,817
90000	Total Expenses	2,336,889	729,522	(570,366)	11,090,723
10010	Operating Transfer In	-	-	(238,392)	-
10020	Operating transfer Out	-	-	238,392	-
10100	Total Other financing Sources (Uses)	-	-	-	-
10000	Excess (Deficiency) of Total Revenue Over (Under) Total Expenses	541,820	(23,899)		965,098
10000	Excess (Deficiency) of Total Revenue Over (Onder) Total Expenses	341,820	(23,899)	-	905,098
11020	Required Annual Debt Principal Payments	47,338	-	-	47,338
11030	Beginning Equity	4,606,626	(2,018,974)	-	18,241,814
11040	Prior Period Adjustments, Equity Transfers and Correction of Errors	-	- 1	-	-
11170	Administrative Fee Equity	-	-	-	315,405

## SUPPLEMENTARY FINANCIAL DATA SCHEDULE

# **JUNE 30, 2022**

FDS		Component Unit -			
Line		Discretely			
Item	Description	Presented	COCC	Eliminations	Total
11190	Unit Months Available	696	-	-	10,397
11210	Number of Unit Months Leased	685	i i	Ī	10,001
11620	Building Purchases	-	-	-	407,970

## STATEMENT OF ACTUAL MODERNIZATION COSTS – UNCOMPLETED

## FOR THE YEAR ENDED JUNE 30, 2022

Project:	NH01P003501-20		NH01P003501-21	
Modernization Funds Approved	\$	586,150	\$	654,795
Modernization Funds Expended		493,977		586,469
Excess of Modernization Funds Approved	\$	92,173	\$	68,326
Modernization Funds Advanced	\$	493,977	\$	586,469
Modernization Funds Expended		493,977		586,469
Excess of Modernization Funds Advanced	\$	<u></u>	\$	

## STATEMENT OF ACTUAL GRANT COSTS

## FOR THE YEAR ENDED JUNE 30, 2022

Grant:	FSS	21NH3716	ROS	S191230
Grant Funds Approved	\$	72,000	\$	239,250
Grant Funds Expended		72,000		239,250
Excess of Grant Funds Approved	\$	<u></u>	\$	
Grant Funds Advanced	\$	72,000	\$	239,250
Grant Funds Expended		72,000		239,250
Excess of Grant Funds Advanced	\$	<u></u>	\$	

Based on our review of the completed grant:

<sup>1)</sup> All work in connection with the grant is complete.

<sup>2)</sup> All liabilities have been incurred and discharged through payment.

## STATEMENT OF ACTUAL GRANT COSTS - UNCOMPLETED

## FOR THE YEAR ENDED JUNE 30, 2022

Grant:	FSS22	NH4311
Grant Funds Approved	\$	174,000
Grant Funds Expended		75,389
Excess of Grant Funds Approved	\$	98,611
Grant Funds Advanced	\$	75,389
Grant Funds Expended		75,389
Excess of Grant Funds Advanced	<u>\$</u>	

## SCHEDULE OF EXPENDITURES OF FEDERAL AWARDS

## FOR THE YEAR ENDED JUNE 30, 2022

Federal Grantor / Pass-Through Grantor / Program or Cluster Title	Assistance Listing Number	Pass-Through Entity Identifying Number	Provid Sub-rec	Ех	Total Federal spenditures
Department of Housing & Urban Development (HUD)					
Housing Voucher Cluster					
Section 8 Housing Choice Vouchers	14.871		\$	 \$	4,932,762
Section 8 Housing Choice Vouchers - CARES Act	14.871				34,825
Total Section 8 Housing Choice Vouchers					4,967,587
Mainstream Vouchers	14.879				290,099
Total Housing Voucher Cluster					5,257,686
Public and Indian Housing	14.850				821,534
Public Housing Capital Fund (CFP)	14.872				597,219
Resident Opportunity and Support Services	14.870				60,866
PIH Family Self Sufficiency Program	14.896				106,939
Total Department of Housing & Urban Development					6,844,244
Department of Education (ED)					
Twenty-First Century Community Learning Centers	84.287				84,433
Total Department of Education					84,433
<b>Total Expenditures of Federal Awards</b>			\$	 \$	6,928,677

#### NOTES TO SCHEDULE OF EXPENDITURES OF FEDERAL AWARDS

#### FOR THE YEAR ENDED JUNE 30, 2022

#### NOTE 1 – BASIS OF PRESENTATION

The accompanying schedule of expenditures of federal awards (the schedule) includes the federal grant activity of Dover Housing Authority, under programs of the federal government for the year ended June 30, 2022. The information in the schedule is presented in accordance with the requirements of Title 2 U.S. Code of Federal Regulations Part 200, Uniform Administrative Requirement, Cost Principles, and Audit Requirements for Federal Awards (Uniform Guidance). Because the schedule presents only a selected portion of the operations of Dover Housing Authority, it is not intended to and does not present the financial position, changes in net position or cash flows of Dover Housing Authority.

#### NOTE 2 – SUMMARY OF SIGNIFICANT ACCOUNTING POLICIES

Expenditures reported on the schedule are reported on the accrual basis of accounting. For cost-reimbursement awards, such expenditures are recognized following the cost principles contained in the Uniform Guidance, wherein certain types of expenditures are not allowable or are limited as to reimbursement. For performance-based awards, expenditures reported represent amounts earned.

#### NOTE 3 – INDIRECT COST RATE

The Dover Housing Authority has elected not to use the 10% de minimis indirect cost rate allowed under the Uniform Guidance.



# INDEPENDENT AUDITORS' REPORT ON INTERNAL CONTROL OVER FINANCIAL REPORTING AND ON COMPLIANCE AND OTHER MATTERS BASED ON AN AUDIT OF FINANCIAL STATEMENTS PERFORMED IN ACCORDANCE WITH GOVERNMENT AUDITING STANDARDS

To The Board of Commissioners Dover Housing Authority Dover, New Hampshire

We have audited, in accordance with auditing standards generally accepted in the United States of America and the standards applicable to financial audits contained in *Government Auditing Standards* issued by the Comptroller General of the United States, the financial statements of the Dover Housing Authority as of and for the year ended June 30, 2022, and the related notes to the financial statements, which collectively comprise the Dover Housing Authority's basic financial statements, and have issued our report thereon dated February 3, 2023. Our report includes a reference to other auditors who audited the financial statements of 1623 Settlement Dover LP, as described in our report on the Authority's financial statements. This report does not include the results of the other auditors' testing of internal control over financial reporting or compliance and other matters that are reported on separately by those auditors.

#### **Report on Internal Control over Financial Reporting**

In planning and performing our audit of the financial statements, we considered Dover Housing Authority's internal control over financial reporting (internal control) as a basis for designing the audit procedures that are appropriate in the circumstances for the purpose of expressing our opinions on the financial statements, but not for the purpose of expressing an opinion on the effectiveness of Dover Housing Authority's internal control. Accordingly, we do not express an opinion on the effectiveness of Dover Housing Authority's internal control.

A deficiency in internal control exists when the design or operation of a control does not allow management or employees, in the normal course of performing their assigned functions, to prevent, or detect and correct, misstatements on a timely basis. A material weakness is a deficiency, or a combination of deficiencies, in internal control, such that there is a reasonable possibility that a material misstatement of the Dover Housing Authority's financial statements will not be prevented, or detected and corrected on a timely basis. A significant deficiency is a deficiency, or a combination of deficiencies, in internal control that is less severe than a material weakness, yet important enough to merit attention by those charged with governance.

Our consideration of internal control was for the limited purpose described in the first paragraph of this section and was not designed to identify all deficiencies in internal control that might be material weaknesses or, significant deficiencies. Given these limitations, during our audit we did not identify any deficiencies in internal control that we consider to be material weaknesses. However, material weaknesses may exist that have not been identified.

#### **Report on Compliance and Other Matters**

As part of obtaining reasonable assurance about whether the Dover Housing Authority's financial statements are free of material misstatement, we performed tests of its compliance with certain provisions of laws, regulations, contracts, and grant agreements, noncompliance with which could have a direct and material effect on the financial statements. However, providing an opinion on compliance with those provisions was not an objective of our audit, and accordingly, we do not express such an opinion. The results of our tests disclosed no instances of noncompliance or other matters that are required to be reported under *Government Auditing Standards*.

#### **Purpose of this Report**

The purpose of this report is solely to describe the scope of our testing of internal control and compliance and the results of that testing, and not to provide an opinion on the effectiveness of the Dover Housing Authority's internal control or on compliance. This report is an integral part of an audit performed in accordance with *Government Auditing Standards* in considering the Dover Housing Authority's internal control and compliance. Accordingly, this communication is not suitable for any other purpose.

Providence, Rhode Island

Marcun LLP

February 3, 2023



# INDEPENDENT AUDITORS' REPORT ON COMPLIANCE FOR EACH MAJOR FEDERAL PROGRAM AND REPORT ON INTERNAL CONTROL OVER COMPLIANCE REQUIRED BY THE UNIFORM GUIDANCE

To The Board of Commissioners Dover Housing Authority Dover, New Hampshire

#### Report on Compliance for Each Major Federal Program

#### Opinion on Each Major Federal Program

We have audited the Dover Housing Authority's compliance with the types of compliance requirements identified as subject to audit in the OMB Compliance Supplement that could have a direct and material effect on each of the Dover Housing Authority's major federal program for the year ended June 30, 2022. The Dover Housing Authority's major federal program is identified in the summary of auditor's results section of the accompanying schedule of findings and questioned costs.

In our opinion, the Dover Housing Authority complied, in all material respects, with the types of compliance requirements referred to above that could have a direct and material effect on its major federal program for the year ended June 30, 2022.

#### Basis for Opinion on Each Major Federal Program

We conducted our audit of compliance in accordance with auditing standards generally accepted in the United States of America; the standards applicable to financial audits contained in *Government Auditing Standards*, issued by the Comptroller General of the United States; and the audit requirements of Title 2 U.S. *Code of Federal Regulations Part 200, Uniform Administrative Requirements, Cost Principles, and Audit Requirements for Federal Awards (Uniform Guidance).* Our responsibilities under those standards and the Uniform Guidance are further described in the Auditor's Responsibilities for the Audit of Compliance section of our report.

We are required to be independent of the Dover Housing Authority and to meet our other ethical responsibilities, in accordance with relevant ethical requirements relating to our audit. We believe that the audit evidence we have obtained is sufficient and appropriate to provide a basis for our opinion on compliance for each major federal program. Our audit does not provide a legal determination of the Dover Housing Authority's compliance with the compliance requirements referred to above.

#### Responsibilities of Management for Compliance

Management is responsible for compliance with the requirements referred to above and for the design, implementation, and maintenance of effective internal control over compliance with the requirements of laws, statutes, regulations, rules, and provisions of contracts or grant agreements applicable to the Dover Housing Authority's federal programs.

#### **Auditor's Responsibilities for the Audit of Compliance**

Our objectives are to obtain reasonable assurance about whether material noncompliance with the compliance requirements referred to above occurred, whether due to fraud or error, and express an opinion on the Dover Housing Authority's compliance based on our audit. Reasonable assurance is a high level of assurance but is not absolute assurance and therefore is not a guarantee that an audit conducted in accordance with generally accepted auditing standards, Government Auditing Standards, and the Uniform Guidance will always detect material noncompliance when it exists. The risk of not detecting material noncompliance resulting from fraud is higher than for that resulting from error, as fraud may involve collusion, forgery, intentional omissions, misrepresentations, or the override of internal control. Noncompliance with the compliance requirements referred to above is considered material if there is a substantial likelihood that, individually or in the aggregate, it would influence the judgment made by a reasonable user of the report on compliance about the Dover Housing Authority's compliance with the requirements of each major federal program as a whole.

In performing an audit in accordance with generally accepted auditing standards, *Government Auditing Standards*, and the Uniform Guidance, we:

- Exercise professional judgment and maintain professional skepticism throughout the audit.
- Identify and assess the risks of material noncompliance, whether due to fraud or error, and
  design and perform audit procedures responsive to those risks. Such procedures include
  examining, on a test basis, evidence regarding the Dover Housing Authority's compliance
  with the compliance requirements referred to above and performing such other procedures
  as we considered necessary in the circumstances.
- Obtain an understanding of the Dover Housing Authority's internal control over compliance relevant to the audit in order to design audit procedures that are appropriate in the circumstances and to test and report on internal control over compliance in accordance with the Uniform Guidance, but not for the purpose of expressing an opinion on the effectiveness of the Dover Housing Authority's internal control over compliance. Accordingly, no such opinion is expressed.

We are required to communicate with those charged with governance regarding, among other matters, the planned scope and timing of the audit and any significant deficiencies and material weaknesses in internal control over compliance that we identified during the audit.

#### **Report on Internal Control over Compliance**

A deficiency in internal control over compliance exists when the design or operation of a control over compliance does not allow management or employees, in the normal course of performing their assigned functions, to prevent, or detect and correct, noncompliance with a type of compliance requirement of a federal program on a timely basis. A material weakness in internal control over compliance is a deficiency, or a combination of deficiencies, in internal control over compliance requirement of a federal program will not be prevented, or detected and corrected, on a timely basis. A significant deficiency in internal control over compliance is a deficiency, or a combination of deficiencies, in internal control over compliance with a type of compliance requirement of a federal program that is less severe than a material weakness in internal control over compliance, yet important enough to merit attention by those charged with governance.

Our consideration of internal control over compliance was for the limited purpose described in the Auditor's Responsibilities for the Audit of Compliance section above and was not designed to identify all deficiencies in internal control over compliance that might be material weaknesses or significant deficiencies in internal control over compliance. Given these limitations, during our audit we did not identify any deficiencies in internal control over compliance that we consider to be material weaknesses, as defined above. However, material weaknesses or significant deficiencies in internal control over compliance may exist that were not identified.

Our audit was not designed for the purpose of expressing an opinion on the effectiveness of internal control over compliance. Accordingly, no such opinion is expressed.

The purpose of this report on internal control over compliance is solely to describe the scope of our testing of internal control over compliance and the results of that testing based on the requirements of the Uniform Guidance. Accordingly, this report is not suitable for any other purpose.

Marcun LLP

Providence, Rhode Island February 3, 2023

## SCHEDULE OF FINDINGS AND QUESTIONED COSTS

## FOR THE YEAR ENDED JUNE 30, 2022

# SECTION I - SUMMARY OF AUDITORS' RESULTS

## FINANCIAL STATEMENTS

ALN N 14.871 / 14.879	Housing Voucher Cluster
Identification of the major federal progra	am:
Any audit findings disclosed that are requested in accordance with 2 CFR 2	
Type of auditors' report issued on comp for the major federal program:	liance Unmodified Opinion
<ul> <li>Internal control over the major federal p</li> <li>Material weakness(es) identified</li> <li>Significant deficiency(ies) identified</li> </ul>	? Yes <u>X</u> No
FEDERAL AWARDS	
Noncompliance material to financial star	tements noted? Yes X No
<ul> <li>Internal control over financial reporting:</li> <li>Material weakness(es) identified</li> <li>Significant deficiency(ies) identified</li> </ul>	? Yes <u>X</u> No
Type of auditors' report issued on wheth audited were prepared in accordance wit	

## SCHEDULE OF FINDINGS AND QUESTIONED COSTS

## FOR THE YEAR ENDED JUNE 30, 2022

## SECTION II - FINANCIAL STATEMENTS FINDINGS

No matters were reported.

# SECTION III - FEDERAL AWARD FINDINGS AND QUESTIONED COSTS

No matters were reported.

## SECTION IV - SUMMARY SCHEDULE OF PRIOR AUDIT FINDINGS

No prior audit findings.



# INDEPENDENT ACCOUNTANTS' REPORT ON APPLYING AGREED-UPON PROCEDURES

To The Board of Commissioners Dover Housing Authority Dover, New Hampshire

We have performed the procedure described in the second paragraph of this report, which was agreed to by the Dover Housing Authority (the Authority) and the U.S. Department of Housing and Urban Development, Real Estate Assessment Center (REAC), on whether the electronic submission of certain information agrees with related hard copy documents included within the audit reporting package. The Authority is responsible for the accuracy and completeness of the electronic submission. The sufficiency of the procedure is solely the responsibility of the Authority and REAC. Consequently, we make no representation regarding the sufficiency of the procedure described below either for the purpose for which this report has been requested or for any other purpose.

We compared the electronic submission of the items listed in the chart below under the "UFRS Rule Information" column with the corresponding printed documents listed in the chart under the "Hard Copy Documents" column. The associated findings from the performance of our agreed-upon procedure indicate agreement or non-agreement of electronically submitted information and hard copy documents as shown in the chart below.

PROCEDURE	<b>UFRS RULE INFORMATION</b>	HARD COPY DOCUMENTS	<b>FINDINGS</b>
1	Balance Sheet and Revenue and Expense (data line items 111 to 13901)	Financial Data Schedule, all CFDAs Footnotes to audited basic financial	Agrees
2	Footnotes (data element G5000-010)	statements	Agrees
2	Type of opinion on FDS (data element	Auditor's supplemental report on FDS	A ~maaa
3	G3100-040) Audit findings narrative (data element	Schedule of Findings and	Agrees
4	G5200-010)	Questioned costs	Agrees
5	General information (data element series G2000, G2100, G2200, G9000, G9100)	OMB Data Collection Form	Agrees

<b>PROCEDURE</b>	<b>UFRS RULE INFORMATION</b>	HARD COPY DOCUMENTS	<b>FINDINGS</b>
6	Financial statement report information (data element G3000-010 to G3000-050)	Schedule of Findings and Questioned costs, Part 1 and OMB Data Collection Form Schedule of Findings and	Agrees
	Federal program report information (data	Questioned costs, Part 1 and OMB	
7	element G4000-020 to G4000-040)	Data Collection Form	Agrees
8	Type of Compliance Requirement (G4200-020 & G4000-030) Basic financial statements and auditor	OMB Data Collection Form	Agrees
	reports required to be submitted	Basic financial statements	
9	electronically	(inclusive of auditor reports)	Agrees

This agreed-upon procedures engagement was conducted in accordance with attestation standards established by the American Institute of Certified Public Accountants and the standards applicable to attestation engagements contained in *Government Auditing Standards* issued by the Comptroller General of the United States. We were not engaged to and did not conduct an examination or review, the objective of which would be the expression of an opinion or conclusion, respectively, on whether the electronic submission of the items listed in the "UFRS Rule Information" column in the agrees with the related hard copy documents within the audit reporting package. Accordingly, we do not express such an opinion or conclusion. Had we performed additional procedures, other matters might have come to our attention that would have been reported to you.

We were engaged to perform an audit in accordance with the *OMB Uniform Administrative Requirements, Cost Principles, and Audit Requirements for Federal Awards (OMB Uniform Guidance)*, by the Authority as of and for the year ended June 30, 2022 and have issued our reports thereon dated February 3, 2023. The information in the "Hard Copy Documents" column was included within the scope, or was a by-product, of that audit. Further, our opinion on the fair presentation of the Authority's supplementary information dated February 3, 2023, was expressed in relation to the basic financial statements of the Authority taken as a whole.

A copy of the reporting package required by the OMB Uniform Guidance, which includes the auditors' reports, is available in its entirety from the Authority. We have not performed any additional auditing procedures since the date of the aforementioned audit reports. Further, we take no responsibility for the security of the information transmitted electronically to the U.S. Department of Housing and Urban Development, REAC.

The purpose of this report on applying the agreed-upon procedures is solely to describe the procedure performed on the electronic submission of the items listed in the "UFRS Rule Information" column and associated findings, and not to provide an opinion or conclusion. Accordingly, this report is not suitable for any other purpose.

Providence, Rhode Island

Marcun LLP

February 3, 2023

## **APPLICATION: DOVER CDBG FY24**

APPLICANT INFORMATION				
Organization Triangle Club		Tax ID 22-2533853		
Name of Program or Project Upgraded Elect	trical/Mini Splits			
Name of Executive Director Heather Blumer	nfeld			
Mailing Address 120 Broadway Dover NH 0.  Physical Address 120 Broadway Dover NH 0.				
Contact Person Heather Blumenfeld		<b>Phone</b> 603-742-9803		
E-Mail Heathertriangleclub@gmail.com		Website www.triangleclubdovernh.org		
Please Identify the Type of Organization Applying for Funds (Note: More than one may apply)				
501(c)(3) Government	For-profit au	chorized under 570.201(o)	Unit of	
Faith-based Organization	☐ Institution of Higher Education			
Other (Explain):				
Tax ID # 22-2533853				
SAM UEI # 064375442		SAM Expiration Date 5/5/24		

## **ACTIVITY or PROJECT INFORMATION**

<b>A</b> CTIVITY O	R PROJECT INFORMATION
Amount of Dover CDBG funds requested for activity/p	roject: \$ 20,000
	for which the funds are requested. Keep responses to one or udents. Repair of homeless shelter roof.) Upgrading electrical in back room and upstairs office.

#### PROJECT LOCATION

Location(s) where services will be provided or physical improvements will be made. 120 Broadway Dover NH

Beneficiaries
Beneficiaries:
For FY 2024 (7/1/2023 – 6/30/2024) please provide the <i>estimated</i> number of unduplicated Dover beneficiaries that will benefit from this CDBG funded activity or project, not necessarily your entire client population (Note: these numbers will be monitored during the funding year): 520
For <u>FY 2022</u> (7/1/2021 – 6/30/2022) please provide the number of unduplicated Dover beneficiaries that benefited from this activity or program, not necessarily your entire client population: 360
Were Dover CDBG funds used to fund this activity or project in FY 2023 (7/1/2022 – 6/30/2023): no  If so, how much?
Beneficiary type: (e.g. Homeless Individuals, Low-Income Households, etc.) low and low moderate-income men and women and families in recovery from substance use disorder.

CLIENT POPULATION			
Does your organization have criteria/protocols in place that are used to determine when clients will or will not receive assistance for this program or activity?: Yes xx_ No  If yes, are the criteria/protocols in writing?: Yes No			

#### NARRATIVE - PUBLIC SERVICE ACTIVITY OR PROGRAM ONLY

Please provide a detailed description for the proposed <u>activity</u> (not the organization). This section should describe the use of funds, why the funds are needed and how the funds will ultimately benefit Dover low-moderate income individuals. We are seeking grant funding to cover the cost of our custodial services. Salary for two part time employees as well as cleaning products.

Please indicate who prepared the overall cost estimate for the activity. Heather Blumenfeld

#### NARRATIVE - PUBLIC FACILITY ACTIVITY OR PROJECT ONLY

Please provide the following information for the proposed project (not the organization):

Describe the nature of the project: upgrading electrical in two offices, adding 2 minisplits

Describe how the project will ultimately benefit Dover low/moderate income individuals or Dover presumed benefit populations: Will provide heat during winter months in two rooms that currently have no heat. We will be able to hold meetings in these two rooms year round.

Proposed project starting date: July 2024

Proposed project completion date: Sept 2024

Provide a total project cost broken down by major phases of the project (purchase property, clearing & grading, foundation, building construction, etc.): Estimates attached

Note: Written estimates, <u>based upon the information provided above</u>, are required and must be submitted with this application. Estimates must be prepared by qualified individuals/companies. Please include three estimates.

PERFORMANCE OUTCOME MEASURES			
Provide the <u>outcomes</u> proposed & the <u>method of measurement</u> . You may list multiple outcomes.			
Outcome Measurement			
Example 1: Decrease in number of "latch-key kids" Example 2: Decreased dependence on emergency care facilities for non-emergency care of low/mod adults	Example 1: # of children who participate in afterschool program Example 2: Increase in number of low/mod income residents that seek care from health program.		
Increased meeting space	More programming offered continually all year		
More comfortable office space	Ability to respond to more members needing services and resources		

#### **DESCRIPTION OF ORGANIZATION**

Please provide a description for the <u>organization or agency</u> that is undertaking the activity or project. The Triangle Club (TC), a leading center for addiction recovery programs, has been helping people stay sober and maintain various forms of recovery for 38 years. Established in 1984, the Triangle Club's mission is to promote the spiritual, physical, and mental health of people in recovery from addiction to alcohol and drugs, and to provide a safe place for those who acknowledge that staying substance-free is of primary importance. Within this safe, nurturing environment, substance misusers learn acceptance, self-love, coping strategies, and how the support of a community brings them hope for a new way of life.

#### **AUDIT AND EVALUATION**

Does your organization have an annual CPA audit or other financial statement? no

If yes, please submit most recent audit or financial statements as an attachment to this application.

Is your organization evaluated by outside agencies or programs? no

If yes, please note the agency/program and how often the evaluation occurs.

BOARD OF DIRECTORS		
Name	Residence (city/town)	
Rebecca Throop	Lee NH	
Marybeth Scholfield	Kittery ME	
Darren Ramsden	Barrington NH	
Ellen Arogonni	Rollinsford NH	
Jason Howard	Dover NH	
Samai Knight	Rye NH	
FX Bruton	Dover NH	
Alex Blumenfeld	Eliot ME	
Rebecca Balok Searles	Brookfield NH	

## **BUDGET: ACTIVITY or PROJECT**

Use box 1 or 2 below to provide a budget for the proposed activity or project. Include all proposed expenses. Note: Documentation must be kept that clearly tracks the use of the CDBG funds for the requested activities.

	Α	В	A + B
	Dover CDBG Funds Requested	Other Funding*	Total Proposed Budget
Office Supplies			
Utilities			
Repairs/Maintenance			
Travel			
Salaries (List relevant positions)			
Other:			
TOTAL PROPOSED BUDGET:			

2. <u>Public <b>Facilities</b></u>					
	Α	В	A + B		
	Dover CDBG Funds Requested	Other Funding*	Total Proposed Budget		
Hard Costs Note: Federal wage rates may	Hard Costs Note: Federal wage rates may apply for some projects. Applicants are encouraged to obtain estimates that				
reflect Davis Bacon wage rates estimates.					
Construction	20,000				
Other (list)					
Estimates for work and materials					
16, 269. Rounding up to 20,000 to					
account for possible increase cost in					
materials and labor					
Total Hard Costs	20,000				
Soft Costs					
Acquisition					
Appraisals					
Design/Engineering					
Other(list):					

Total Soft Costs		
TOTAL PROPOSED BUDGET:	20000	

<sup>\*</sup> Use the following table (*Activity or Project Funding Sources*) to identify other funding sources that will be used for this specific activity or project.

### **ACTIVITY OR PROJECT FUNDING SOURCES**

**Other Funding Sources** - please indicate the source and amount of other funding committed, pending or proposed that will be used <u>for this activity or project</u>, if any. *Do not include Dover CDBG amount requested*.

Funding Source (Name(s) of funding source(s))		ed, Pending or d Amount (\$):	Total Amount (\$)	Explanation
	Committed:			
Federal:	Pending:			
	Proposed:			
	Committed:			
State:	Pending:			
	Proposed:			
	Committed:			
Local:	Pending:			
	Proposed:			
	Committed:			
Private:	Pending:			
	Proposed:			
	Committed:			
Portsmouth CDBG:	Pending:			
	Proposed:			
	Committed:			
Rochester CDBG:	Pending:			
	Proposed:			
	Committed:			
Other:	Pending:			
	Proposed:			
	Committed:			
Total:	Pending:			
	Proposed:			

**Organizational Commitment**: For public facility projects (building addition, new roof, replacement windows, etc.) – indicate the amount of funds that the organization will be contributing to the project.

Funding Source (Name of Parent Organization)	Committed, Pendir Amount	-	Explanation
	Committed:		
	Pending:		
	Proposed:		
Total:			

### **BUDGET: ORGANIZATION**

Please provide a breakdown of your <u>organization's</u> overall annual budget. Please indicate the dates of your budget period, i.e. July 1 to June 30 or January 1 to December 31.

Budget Period: from to	Current Year	Next Year (projected)
REVENUES		
Federal Funds		
State Funds		
Foundations/Private Contributions	63,200	75,000
United Way		
Fundraising or other income	22,000	25,000
Other (describe) Bingo/ Meeting Room Rentals	113,000	82,000
Community Dev. Block Grant (include anticipated request)	31,500	38,000
Total Revenue	229,700	220,000
EXPENSES		
Salaries	111,064	112,543
Fringe Benefits	17,313	17,819
Supplies (include printing/copying)	3900	4900
Travel	500	583
Training	600	400
Communications	2500	2900
Audit	8800	7500
Property Maintenance	20,300	35,300
Service Contracts		
Construction Supplies/Materials		20,000

Other (describe)			
Utilities	14,000/16,100		
Bldg security/ alarm	1,000/2,500		
Insurance	8,000/8,500		
Interests/ dues/ subscriptions	1,600/2,000		
Misc	1200/1000		
Depreciation	17,000/17,000	42,800	47,100
			232,045
	TOTAL EXPENSES	207,177	
NET (Income - Expenses)		22,523	-12,045

### ORGANIZATION: SCHEDULE OF EXPENDITURES OF FEDERAL AWARDS

	Federal Grantor/Pass- Through Grantor/Program or Cluster Title	Federal CDFA Number	Pass-Through Entity's Identifying Number	Passed Through to Subrecipient	Total Federal Expenditures
U.S. Dept. of	[Agency Name]			\$	\$
Direct Program	[Program Name]				
Passed Through	[Entity Name]			\$	\$
	[Program Name]				
Total U.S. Dept. of	[Agency Name]			\$	\$
U.S. Dept. of	[Agency Name]			\$	\$
Direct Program	[Program Name]				
Passed Through	[Entity Name]			\$	\$
	[Program Name]				
Total U.S. Dept. of	[Agency Name]			\$	\$
U.S. Dept. of	[Agency Name]			\$	\$
Direct Program	[Program Name]				
Passed Through	[Entity Name]			\$	\$
	[Program Name]				
Total U.S. Dept. of	[Agency Name]			\$	\$
Total Expenditure of				\$	\$
Federal Awards					
NH Dont of	[Agongy Namo]			ė	ė
NH Dept. of	[Agency Name]			\$	\$

	[Program Name}	
Total NH Dept. of	[Agency Name]	\$ \$
NH Dept. of	[Agency Name]	\$ \$
	[Program Name}	
Total NH Dept. of	[Agency Name]	\$ \$
NH Dept. of	[Agency Name]	\$ \$
	[Program Name}	
Total NH Dept. of	[Agency Name]	\$ \$
Local Assistance:	[Agency Name]	\$ \$
	[Program Name]	
Total Local Assistance:	[Agency Name]	\$ \$
Total State and Local		\$ \$
Awards		
TOTAL FEDERAL, STATE, &		\$ \$
LOCAL ASSISTANCE		

I CERTIFY THAT THE INFORMATION CONTAINED IN THIS APPLICATION IS TRUE AND CORRECT AND THAT IT CONTAINS NO FALSIFICATIONS, MISREPRESENTATIONS, INTENTIONAL OMISSIONS, OR CONCEALMENT OF MATERIAL FACTS.

HEATHER K BLUMENFELD	
	11/15/23
SIGNATURE	DATE
HEATHER K BLUMENFELD	EXECUTIVE DIRECTOR
PRINTED NAME	TITLE

### FFATA Checklist (contracts \$30,000 and over)

The Federal Funding Accountability and Transparency Act (FFATA) require the Office of Management and Budget (OMB) to maintain a single, searchable website that contains information on all Federal spending awards. As part of this, the City of Dover's CDBG program requires all agencies that meet the following thresholds to report when the agencies:

- had a gross income, from all sources, over \$300,000 in the agency's previous tax year, and
- have been awarded \$30,000 and over.

Please check box, sign and date below and return form if	vour agency does not meet the above thresholds.

То	Be Filled Out By Dover CDBG Staff
Award title descriptive of the funding	
action	
CFDA program number for grant	14.218
Program source	CDBG
Amount of award	
	To Be Filled Out By Agency
Name of agency receiving award	
Address of the entity including:	
Place of performance including:	
Congressional district	
	1.
	2.
Total compensation and names of top five executives*	3.
executives	4.
	5.
DUNS number	
Central Contractors Registration (CCR) number**	
Innually, and (2) Compensation information is negistration expires annually, grantees are required flow do you get a DUNS number?  The unique identifier used in reporting to FFA system (DUNS) Number. For subgrantees, Out a valid DUNS number.  DUNS numbers may be with the compensation of the compensation information is neglected and compensation in the compensation i	ATA is the entity's Dun & Bradstreet (D&B) Data Universal Numbering MB has issued interim final guidance requiring such recipients to obtain be requested via the web at: <a href="http://fedgov.dnb.com/webform">http://fedgov.dnb.com/webform</a>
CCR stands for Central Contractor Registration Government. CCR collects, validates, stores,	ion, which is the primary registrant database for the U.S. Federal and disseminates data in support of agency acquisition missions. I become familiar with CCR is provided below.  /startregistration.aspx
Signature of Authorized Person	Date
Title	



## A-D Archambault Plumbing & Heating, Inc.

Proposal 50827

SENT

License # MBE0002884 61 Allen Street Rochester, NH 03867-1403 603-335-1800 www.adplumbing.com info@adplumbing.net

Triangle Club Inc. 120 Broadway Dover, New Hampshire 03820

Date: Nov 15, 2023

Expiration Date: Dec 14, 2023

Status: Sent

Reference: Mini Splits

PO Number:

### Mitsubishi Hyper Heat Mini Split System

Item	Unit Price	Quantity	Amount
Mitsubishi Mini-Split System	\$9,484.00	1.00	\$9,484.00
Installation of a Mitsubishi hyper heat mini split system for the	rear conference room and small office above	e to include:	

One model MXZ-2C20NAHZ Energy Star Rated outdoor condenser and accessories located in the far rear of the building.
 One model MSZ-GL15NA indoor wall unit and accessories located on the conference room wall.
 One model MSZ-GL09NA indoor wall unit and accessories located in the small second floor office.

- All pipe, fittings, controls, etc., included as required to satisfy the work outlined in this proposal.

1. Line voltage wiring to the outdoor condenser is not included in this Proposal.

By signing this proposal/contract, the (1) Proposal/Description of Work and (2) Contract/Terms & Conditions of Doing Business with A-D Archambault Plumbing & Heating, Inc. are understood and accepted.

PAYMENT TERMS: Payments are to be remitted as stated in Section IV of the Contract/Terms & Conditions of Doing Business with A-D Archambault Plumbing & Heating, Inc. Our billing is flat fee, we do not provide itemized breakdowns of labor and materials.

Thank you for considering A-D Archambault Plumbing & Heating, Inc. to assist you with your project!

Subtotal \$9,484.00 **Total** \$9,484.00

### NEGM ELECTRIC LLC

### **PROPOSAL**

302 MAIN STREET SOMERSWORTH NH 03878 OFFICE (603) 692-4806 FAX (603) 692-7135 CELL (603) 767-6827

EMAIL mnegm@negmelectric.com

TRIANGLE CLUB

November 13, 2023

TO: ROBERT OCONNELL BOB.TRIANGLECLUB@GMAIL.COM

## MATERIAL AND INSTALLATION OF:

- ITEMIZED LIST OF MISC ELECTRICAL INSTALLATION. ALL PRICING WITH DAVIS BACON WAGES RECONGNIZED.
- ADD 2 DEDICATE CIRCUITS AND OUTLET TO EACH OFFICE.
   SMALL OFFICE WILL HAAVE 2 QUAD OUTLETS OFF 1 CIRCUIT LARGE OFFICE WILL HAVE 3 QUAD OUTLETS OFF OF 1 DEDICATE CIRCUIT.
   TOTAL COST \$2195.00
- INSTALL POWER TO SPLIT UNIT W/2 HEADS 1 CONDENSER. 50/60 AMP BREAKER MAX. CONDUCTORS DISCONNECT, FROM PANEL IN 1 ST FLOOR UNTILITY OR FRONT PANEL IN 1<sup>ST</sup> MEETING ROOM TOTAL COST \$2995.00
- INSTALL A INTERNALLY SWITCHED EXTERIOR GFCI OUTLET ON DEDICATE CIRCTIUT.

  EXTERIOR:GFCI DUPLEX BELL BOX IN USE COVER.

  INTERIOR SWITCH SINGLE POLE LOCATED EITHER IN 1<sup>ST</sup> FLOOR UTILITY ROOM OR 1<sup>ST</sup> FLOOR PANEL FRONT MEETING ROOM.

  TOTAL COST \$1595.00
- Any/All excavation, trenching, backfilling.
- Any/All unforeseen conditions
- Engineered & stamped drawings unless stated above
- POWER STUDY, ARC FLASH STUDY, AND ALL STUDIES PERTAINING TO GEAR AND UTILITY POWER. UNLESS STATED ABOVE
- KNOX BOX
- CAD DRAWINGS
- HVAC CONTROLL WIRING, BATH FAN/LIGHT,
- FA PERMIT TBD UNKNOWN AS OF THIS TIME

### NOTE:

PARKING PROVIDED BY OWNER/GC

- CONSTRUCTION DUMPSTER PROVIDED BY OWNER/GC
- ALL WORK TO BE PERFORMED BETWEEN THE HOURS OF 7AM- 4:30 PM. MOMDAY-FRIDAY WITH THE EXCEPTION OF HOLIDAYS
- AT ANY TIME WORK IS TO BE STOPPED BY OTHER CONTRACTOR AND/OR CUSTOMER INTIATED DOWN TIME AND NEGM ELECTRIC TECHNITIONS NEED TO LEAVE JOB SITE AND RETURN AT OTHER TIME, CUSTOMER WILL BE BILLED AT THE STANDARD RATE DURING NORMAL BUSINESS HOUR AND TIME AND HALF AFTER HOURS.
- PROPOSALS ARE FIRM FOR 30 DAY ONLY
- ALL MARKET ADJUSTMENTS ON MATERIALS AND ITS AVAILABILITY MAY CAUSE INCREASED COST TO THE JOB

We propose to furnish all material labor – complete with all the above specifications, for the sum of : ITEMIZED LISTED ABOVE

Customer/Owner agrees that, in the event of nonpayment, it agrees to pay Contractor reasonable costs of collection, INCLUDING ATTORNEY'S FEES.

Terms submit payment NET 30 DAYS

Acceptance of proposal and terms: please date and sign

Respectfully Michael A Negm, NEGM ELECTRIC LLC

## **APPLICATION: DOVER CDBG FY25**

APPLICANT INFORMATION					
Organization Triangle Club					
Name of Program or Project Parking lot/ F	encing				
Name of Executive Director Heather Blum	enfeld				
Mailing Address 2 Pinecrest Drive Eliot Ma					
Physical Address 2 Pinecrest Drive Eliot M	aine 03903				
Contact Person Heather Blumenfeld			<b>Phone</b> 603-742-9803		
E-Mail Heathertriangleclub@gmail.com		,	Website https://www.triangleclubdovernh.org/		
Please Identify the Type of Organization A	pplying for Funds	ls (N	ote: More than one may apply)		
501(c)(3) X Government	For-profit authorized under 570.201(o) Unit of		Unit of		
Faith-based Organization	☐ Institution of Higher Education				
Other (Explain):					
Tax ID # 22-2533853					
<b>SAM UEI #</b> 064375442		SA	AM Expiration Date 5/5/24		
ACTIVITY or PROJECT INFORMATION	<u>N</u>				
	ACTIVITY OR PRO	OJEC.	T INFORMATION		

	ACTIVITY OR PROJECT INFORMATION
Amount of Do	over CDBG funds requested for activity/project: \$ 65,000
	ry brief summary of the <u>activity</u> or <u>project</u> for which the funds are requested. Keep responses to one or es (i.e. After School Care for K-4 <sup>th</sup> grade students. Repair of homeless shelter roof.) Repair and pavement of

Project Location	
Location(s) where services will be provided or physical improvements will be made.	120 Broadway Dover, NH 03820

Beneficiaries
Beneficiary type: (e.g. Homeless Individuals, Low-Income Households, etc.) low to low moderate-income men and women and families in recovery from substance use disorder.
Beneficiaries:
For <u>FY 2025</u> (7/1/2024 – 6/30/2025) please provide the <i>estimated</i> number of unduplicated Dover beneficiaries that will benefit from this CDBG funded activity or project, not necessarily your entire client population (Note: these numbers will be monitored during the funding year): 520
For <u>FY 2023</u> (7/1/2022 – 6/30/2023) please provide the number of unduplicated Dover beneficiaries that benefited from this activity or program, not necessarily your entire client population: 360
Were Dover CDBG funds used to fund this activity or project in FY 2024 (7/1/2023 – 6/30/2024): no If so, how much?

CLIENT POPULATION				
Does your organization have criteria/protocols in place that are used to determine when clients will or will not receive assistance for this program or activity?: Yesx No				
If yes, are the criteria/protocols in writing?:	Yes	No		

### NARRATIVE - PUBLIC SERVICE ACTIVITY OR PROGRAM ONLY

Please provide a detailed description for the proposed <u>activity</u> (not the organization). This section should describe the use of funds, why the funds are needed and how the funds will ultimately benefit Dover low-moderate income individuals.

### NARRATIVE - PUBLIC FACILITY ACTIVITY OR PROJECT ONLY

Please provide the following information for the proposed project (not the organization):

**Describe the nature of the project:** Repairing and repaving portion of existing parking lot. Remove and Replace existing fence.

Describe how the project will ultimately benefit Dover low/moderate income individuals or Dover presumed benefit populations: The repairs will make our parking lot safer. The fence needs replacement and will make our building and space look more welcoming and up to date.

Proposed project starting date: 8/24
Proposed project completion date: 9/24

Provide a total project cost broken down by major phases of the project (purchase property, clearing & grading, foundation, building construction, etc.): attached

Note: Written estimates, <u>based upon the information provided above</u>, are required and must be submitted with this application. Estimates must be prepared by qualified individuals/companies. Please include three estimates.

PERFORMANCE OUTCOME MEASURES			
Provide the <u>outcomes</u> proposed & the <u>method of measurement</u> . You may list multiple outcomes.			
Outcome Measurement			
Example 1: Decrease in number of "latch-key kids"  Example 2: Decreased dependence on emergency care facilities for non-emergency care of low/mod adults	Example 1: # of children who participate in afterschool program Example 2: Increase in number of low/mod income residents that seek care from health program.		
Decrease number of parking lot falls	Lack of insurance claims		
Increase amount of usable parking spots	Create a less congested parking lot		

#### **DESCRIPTION OF ORGANIZATION**

Please provide a description for the <u>organization or agency</u> that is undertaking the activity or project. The Triangle Club, a leading center for addiction recovery programs, has been helping people stay sober and maintain various forms of recovery for 38 years. Established in 1984, the Triangle Club's mission is to promote the spiritual, physical, and mental health of people in recovery from addiction to alcohol and drugs, and to provide a safe place for those who acknowledge that staying substance-free is of primary importance. Within this safe, nurturing environment, substance misusers learn acceptance, self-love, coping strategies, and how the support of a community brings them hope for a new way of life.

### **AUDIT AND EVALUATION**

Does your organization have an annual CPA audit or other financial statement? no

If yes, please submit most recent audit or financial statements as an attachment to this application.

Is your organization evaluated by outside agencies or programs?

If yes, please note the agency/program and how often the evaluation occurs.

BOARD OF DIRECTORS			
Name	Residence (city/town)		
Rebecca Throop	Lee, NH		
Marybeth Scholfield	Kittery, ME		
Darren Ramsden	Barrington, NH		
Ellen Arogonni	Rollinsford, NH		
Jason Howard	Dover, NH		
Samai Knight	Rye, NH		
FX Bruton	Dover, NH		
Alex Blumenfeld	Eliot, ME		
Rebecca Balok-Searles	Brookfield, NH		

### **BUDGET: ACTIVITY or PROJECT**

Use box 1 or 2 below to provide a budget for the proposed activity or project. Include all proposed expenses. Note: Documentation must be kept that clearly tracks the use of the CDBG funds for the requested activities.

	Α	В	A + B
	Dover CDBG Funds Requested	Other Funding*	Total Proposed Budget
Office Supplies			
Utilities			
Repairs/Maintenance			
Travel			
Salaries (List relevant positions)			
Other:			
TOTAL PROPOSED BUDGET:			

2. Public Facilities				
	Α	В	A + B	
	Dover CDBG Funds	Other Funding*	Total Proposed	
	Requested	Other running	Budget	
Hard Costs Note: Federal wage rates may	apply for some projects. Ap	plicants are encouraged to obt	ain estimates that	
reflect Davis Bacon wage rates estimates.				
Construction	65,000			
Other (list)				
Total Hard Costs	65,000			
Soft Costs				
Acquisition				
Appraisals				
Design/Engineering				
Other(list):				
Total Soft Costs				

TOTAL PROPOSED BUDGET:		
TOTAL FROPOSED BODGET.		

\* Use the following table (*Activity or Project Funding Sources*) to identify other funding sources that will be used for this specific activity or project.

### **ACTIVITY OR PROJECT FUNDING SOURCES**

**Other Funding Sources** - please indicate the source and amount of other funding committed, pending or proposed that will be used *for this activity or project*.. *Do not include Dover CDBG amount requested*.

Funding Source (Name(s) of funding source(s))		ed, Pending or d Amount (\$):	Total Amount (\$)	Explanation
	Committed:			
Federal:	Pending:			
	Proposed:			
	Committed:			
State:	Pending:			
	Proposed:			
	Committed:			
Local:	Pending:			
	Proposed:			
	Committed:			
Private:	Pending:			
	Proposed:			
	Committed:			
Portsmouth CDBG:	Pending:			
	Proposed:			
	Committed:			
Rochester CDBG:	Pending:			
	Proposed:			
	Committed:			
Other:	Pending:			
	Proposed:			
	Committed:			
Total:	Pending:			
	Proposed:			

**Organizational Commitment**: For <u>public facility projects</u> (building addition, new roof, replacement windows, etc.) – indicate the amount of funds that the organization will be contributing <u>to the project</u>.

Funding Source	Committed, Pending or Proposed	Explanation
(Name of Parent Organization)	Amount (\$)	

	Committed:	
	Pending:	
	Proposed:	
Total:		

### **BUDGET: ORGANIZATION**

Please provide a breakdown of your <u>organization's</u> overall annual budget. Please indicate the dates of your budget period, i.e. July 1 to June 30 or January 1 to December 31.

Budget Period: from to	Current Year	Next Year (projected)
REVENUES		
Federal Funds		
State Funds		
Foundations/Private Contributions	63,200	75,000
United Way		
Fundraising or other income	22,000	25,000
Other (describe)	113,000	82,000
Community Dev. Block Grant (include anticipated request)	31,500	65,000
TOTAL REVENUE	229,700	247,000
EXPENSES		
Salaries	111,064	112,543
Fringe Benefits	17,313	17,819
Supplies (include printing/copying)	3,900	4,900
Travel	500	583
Training	600	400
Communications	2500	2900
Audit	8800	7500
Property Maintenance	20,300	35,300
Service Contracts		
Construction Supplies/Materials		65,000
Other (describe)         Utilities       14,000/16,100         Bldg security/alarm       1000/2500         Insurance       8,000/8,500         Interest/dues/subscriptions       1600/2000         Misc       1,200/1,000         Descriptions       17,000/17,000	42.000	47.400
Depreciation 17,000/17,000	42,800	47,100
NET (Income - Expenses)	207,777 <b>21,923</b>	294,045 <b>-47</b> ,045

### ORGANIZATION: SCHEDULE OF EXPENDITURES OF FEDERAL AWARDS

	Federal Grantor/Pass- Through Grantor/Program or Cluster Title	Federal CDFA Number	Pass-Through Entity's Identifying Number	Passed Through to Subrecipient	Total Federal Expenditures
U.S. Dept. of	[Agency Name]			\$	\$
Direct Program	[Program Name]				
Passed Through	[Entity Name]			\$	\$
	[Program Name]				
Total U.S. Dept. of	[Agency Name]			\$	\$
U.S. Dept. of	[Agency Name]			\$	\$
Direct Program	[Program Name]				
Passed Through	[Entity Name]			\$	\$
	[Program Name]				
Total U.S. Dept. of	[Agency Name]			\$	\$
U.S. Dept. of	[Agency Name]			\$	\$
Direct Program	[Program Name]				
Passed Through	[Entity Name]			\$	\$
U	[Program Name]				
Total U.S. Dept. of	[Agency Name]			\$	\$
Total Expenditure of Federal Awards				\$	\$
NH Dept. of	[Agency Name]			\$	\$
	[Program Name]				
Total NH Dept. of	[Agency Name]			\$	\$
NH Dept. of	[Agency Name]			\$	\$
•	[Program Name]				
Total NH Dept. of	[Agency Name]			\$	\$
NH Dept. of	[Agency Name]			\$	\$
	[Program Name]				
Total NH Dept. of	[Agency Name]			\$	\$

Local Assistance:	[Agency Name]		\$ \$
	[Program Name]		
Total Local Assistance:	[Agency Name]		\$ \$
Total State and Local			\$ \$
Awards			
TOTAL FEDERAL, STATE, &			\$ \$
LOCAL ASSISTANCE			

I CERTIFY THAT THE INFORMATION CONTAINED IN THIS APPLICATION IS TRUE AND CORRECT AND THAT IT CONTAINS NO FALSIFICATIONS, MISREPRESENTATIONS, INTENTIONAL OMISSIONS, OR CONCEALMENT OF MATERIAL FACTS.

HEATHER K BLUMENFELD	
	11/17/23
SIGNATURE	DATE
HEATHER BLUMENFELD	EXECUTIVE DIRECTOR
PRINTED NAME	TITLE

## Dan Bogrett

## undefined

**Dan Bogrett** 

Po box 602 West ossipee Nh 03890

US

60

**BILL TO** Triangle club heathertriangleclub@gmail.com undefined # Date 17 Nov 2023 Due date 24 Nov 2023

Item	Quantity	Price	Amount
Triangle club1  1) Remove existing fence along att parking area.2) Install 400 ft of 6x8 vynl fencing with post. 3) dispose of all material.	1	\$34,000.00	\$34,000.00
		Subtotal	\$34,000.00
		Total	\$34,000.00

Amount Due

\$34,000.00

### FFATA Checklist (contracts \$30,000 and over)

The Federal Funding Accountability and Transparency Act (FFATA) require the Office of Management and Budget (OMB) to maintain a single, searchable website that contains information on all Federal spending awards. As part of this, the City of Dover's CDBG program requires all agencies that meet the following thresholds to report when the agencies:

- had a gross income, from all sources, over \$300,000 in the agency's previous tax year, and
- have been awarded \$30,000 and over.

Please check box, sign and date below and return form if	vour agency does not meet the above thresholds.

То	Be Filled Out By Dover CDBG Staff
Award title descriptive of the funding	
CEDA program number for grant	14010
CFDA program number for grant	14.218 CDBG
Program source Amount of award	СОВО
Amount of award	To Be Filled Out By Agency
Name of agency receiving award	10 be Fined Out by Agency
<u> </u>	
Address of the entity including:	
Place of performance including:	
Congressional district	
	1.
	2.
Total compensation and names of top five executives*	3.
CACCULIVES	4.
	5.
DUNS number	
Central Contractors Registration (CCR) number**	
annually, <u>and</u> (2) Compensation information is negistration expires annually, grantees are required.  How do you get a DUNS number?  The unique identifier used in reporting to FFA System (DUNS) Number. For subgrantees, O	from the federal government, and those revenues are greater than \$25M not already available through reporting to the SEC. **Note: Because CCR and to update their CCR information annually.  ATA is the entity's Dun & Bradstreet (D&B) Data Universal Numbering MB has issued interim final guidance requiring such recipients to obtain the requested via the web at: http://fedgov.dnb.com/webform
CCR stands for Central Contractor Registrati Government. CCR collects, validates, stores,	ion, which is the primary registrant database for the U.S. Federal and disseminates data in support of agency acquisition missions. I become familiar with CCR is provided below./startregistration.aspx
Signature of Authorized Person	Date
Title	



Original Asphalt NH Paving Co Mark nhpavingpros@aol.com 6037738144 NHPavingPros.com



Bill to

Heather Blumenfeld - W/ Triangle Club heathertriangleclub@gmail.com 120 Broadway Ave Dover , NH 03820 Estimate no.: 0349 Estimate 11/29 date:

11/29/2023

Parking Lot

- Dig out old asphalt, dirt, and small rocks Apply processed gravel as needed - Fine grade
and level as needed - Compact with 3 to 5 ton
vibratory roller - Apply 3" of commercial
asphalt - Compact with 3 to 5 ton vibratory
roller - Stripe all designated lines as needed

Total:

Payment Instruction

Make checks payable to: Original Asphalt \$ 24 550.00

# **APPLICATION: DOVER CDBG FY24**

APPLICANT INFORMATION			
Organization Strafford County	Tax ID 02-0519859		
Name of Program or Project Security Comer	as door alarms		
Name of Executive Director Jerniser Pare			
Mailing Address 200 Washington St. Rox	chosper, NH 03839		
Physical Address			
Contact Person Kathlen Levesque	Phone 403-781-0698		
E-Mail Kathelevesque 69mail.com	website NCSCnh. org		
Please Identify the Type of Organization Applying for Funds			
501(c)(3)	horized under 570.201(o) L Unit of		
Faith-based Organization Institution of	Higher Education		
Other (Explain):			
Tax ID# 02-0519859			
SAM UEI #	SAM Expiration Date		
ACTIVITY or PROJECT INFORMATION			
ACTIVITY OR PRO	JECT INFORMATION		
Amount of Dover CDBG funds requested for activity/projec	t: \$ 49,000.00		
Provide a <u>very brief</u> summary of the <u>activity</u> or <u>project</u> for we two sentences (i.e. After School Care for K-4th grade studen MSTALL UP TO CALL NOW WIFE SECULO CIPES OF THE SHELLER.	ts Renair of homeless shelter roof.)		
PROJECT	LOCATION		
Location(s) where services will be provided or physical imp SCURIO 1000 thing in Side 4 CUHSIO INSIDE TO Shouler.			

Beneficiaries
Beneficiaries:  For <u>FY 2024</u> (7/1/2023 – 6/30/2024) please provide the <i>estimated</i> number of unduplicated Dover beneficiaries that will benefit from this CDBG funded activity or project, not necessarily your entire client population (Note: these numbers will be monitored during the funding year):
For FY 2022 (7/1/2021 – 6/30/2022) please provide the number of unduplicated Dover beneficiaries that benefited from this activity or program, not necessarily your entire client population:
Were Dover CDBG funds used to fund this activity or project in FY 2023 (7/1/2022 – 6/30/2023):
If so, how much? NO.
Beneficiary type: (e.g. Homeless Individuals, Low-Income Households, etc.)  Homeless Individuals + families.
CLIENT POPULATION
Does your organization have criteria/protocols in place that are used to determine when clients will or will not receive assistance for this program or activity?:  Yes No  If yes, are the criteria/protocols in writing?:  Yes No
Narrative – <u>Public SERVICE</u> Activity or Program <u>Only</u>
Please provide a detailed description for the proposed <u>activity</u> (not the organization). This section should describe the use of funds, why the funds are needed and how the funds will ultimately benefit Dover low-moderate income individuals.
Please indicate who prepared the overall cost estimate for the activity.
NARRATIVE - <u>Public FACILITY</u> ACTIVITY OR PROJECT <u>ONLY</u>
Please provide the following information for the proposed <u>project</u> (not the organization):  Describe the nature of the project: RDDQQQ QLL OF dQLL PUB in, Securify System, with Narawyed System in Cambres placed throughout the inside to attack of Sheller, 1000 Describe how the project will ultimately benefit Dover low/moderate income individuals or Dover presumed benefit allow populations: Securify Sale in the Sheller, being able to monitor restack of the Sheller, being able to monitor Proposed project starting date: Sept 2024  Proposed project completion date: Sept 2024
Provide a total project cost broken down by major phases of the project (purchase property, clearing & grading, foundation, building construction, etc.):  MSTALLATION OF CAMERS + MONITURES & door alarm 5  Note: Written estimates, based upon the information provided above, are required and must be submitted with this application. Estimates must be prepared by qualified individuals/companies. Please include three estimates.

PERFORMANCE C	DUTCOME MEASURES	
Provide the <u>outcomes</u> proposed & the <u>method of measurement</u> . You may list multiple outcomes.		
Outcome	Measurement	
Example 1: Decrease in number of "latch-key kids"  Example 2: Decreased dependence on emergency care facilities for non-emergency care of low/mod adults	Example 1: # of children who participate in afterschool program Example 2: Increase in number of low/mod income residents that seek care from health program.	
funchmal secunty system to Safety monitor clients	allows clients & Stabb to beer super	
acrease satery issues when steub not in airect correctus residents	allows staff to be more productive	

### DESCRIPTION OF ORGANIZATION

Please provide a description for the organization or agency that is undertaking the activity or project.

### **AUDIT AND EVALUATION**

Does your organization have an annual CPA audit or other financial statement? \( \sqrt{L} \)

If yes, please submit most recent audit or financial statements as an attachment to this application.

Is your organization evaluated by outside agencies or programs? \( \sqrt{L} \).

If yes, please note the agency/program and how often the evaluation occurs.

BOARD OF DIRECTORS				
Name	Residence (city/town)			
Kathleen Levesque-President	Rochester, NH			
Rachel Gilman - Vice President	New Durham, NH			
Jolene Whitehead - Treasurer	Rochester, NH			
Zach Silk-Secretary	Dover, NH			
Brant Dolleman-Director	Dover, NH			
Jim Korth-Director	Barnington, NH			
Tony Viel-Director	Rochester, NH			
Stacey Cornis. Director	Famington, NH			
Ken Mauser- Director	Rochester, NH			
	·			

## **BUDGET: ACTIVITY or PROJECT**

Use box 1 or 2 below to provide a budget for the proposed activity or project. Include all proposed expenses. Note: Documentation must be kept that clearly tracks the use of the CDBG funds for the requested activities.

1. Public Standon	A	В	A + B
	Dover CDBG Funds Requested	Other Funding*	Total Proposed Budget
Office Supplies			
Utilities			
Repairs/Maintenance			
Travel			
Salaries (List relevant positions)			
Other:			
TOTAL PROPOSED BUDGET:			

2. Public Pacifics			
A CONTRACTOR OF THE PROPERTY O	A	В	A + B
	Dover CDBG Funds Requested	Other Funding*	Total Proposed Budget
Hard Costs Note: Federal wage rates may reflect Davis Bacon wage rates estimates.	apply for some projects. Ap	plicants are encouraged to	obtain estimates that
Construction	49 000.00	Ø	49,000.00
Other (list)			
Total Hard Costs		Ø	
Soft Costs			
Acquisition			
Appraisals	See attached	estimates	
Design/Engineering			
Other(list);			
Total Soft Costs			
TOTAL PROPOSED BUDGET:	49,000	Ø	49,000.0

<sup>\*</sup> Use the following table (Activity or Project Funding Sources) to identify other funding sources that will be used for this specific activity or project.

## **ACTIVITY OR PROJECT FUNDING SOURCES**

Other Funding Sources - please indicate the source and amount of other funding committed, pending or proposed that will be used for this activity or project, if any. Do not include Dover CDBG amount requested.

Punding Source (Names of widely through)	e syles		Established (
	Committed:		
Federal:	Pending:	NIA	
	Proposed:	70(1)	
	Committed:		
State:	Pending:	NIA	
	Proposed:	14 [ ]	
	Committed:		
Local:	Pending:	NIA	
	Proposed:	[4(7)	
	Committed:		
Private:	Pending:	NIA	
	Proposed:	14 11 1	
	Committed:		
Portsmouth CDBG:	Pending:	NA	
	Proposed:		<u> </u>
	Committed:		
Rochester CDBG:	Pending:	NA	
	Proposed:	<u> </u>	
	Committed:		
Other:	Pending:	NIA	
	Proposed:		 
	Committed:		
Total:	Pending:	NIA	
	Proposed:	<u>l.                                    </u>	

**Organizational Commitment**: For public facility projects (building addition, new roof, replacement windows, etc.) – indicate the amount of funds that the organization will be contributing to the project.

Funding Source (Name of Parent Organization)	Committéd, Poudin Amount	(T) x = x = x = x = x = x = x = x = x = x	Application
Homeless Center for Strafford County	Committed: Pending: Proposed:	Ø	We do not have any extra funds to Contribute towards unis project.
Total:		Ø	

## **BUDGET: ORGANIZATION**

Please provide a breakdown of your <u>organization's</u> overall annual budget. Please indicate the dates of your budget period, i.e. July 1 to June 30 or January 1 to December 31.

Budget Period: from 711 to 6130	Current Year	Next Year (projected)
REVENUES		
	Ø	20,000.00
Federal Funds	Ø	20,000.00
State Funds	17,450.00	20,000.00
Foundations/Private Contributions	Ø	25.000.00
United Way	70,000.00	78,000.00
Fundraising or other income	55M 00	10,000 .00
Other (describe) Community Dev. Block Grant	50,000.00	20,000.00
(include anticipated request)  TOTAL REVENUE	142,950.00	193.000.00
EXPENSES		21.0.000:00
Salaries	202,0000	$\lambda(00.000)$
Fringe Benefits	1560.00	300000
Supplies (include printing/copying)	14400.00	15,840.00
Travel	Ø	Ø
Training	Ø	2000.00
Communications	2184.00	3000.00
Audit	Ø	1500.00
Property Maintenance	13, 668.00	15,034.80
Service Contracts	17,000.00	17.960.00
Construction Supplies/Materials	500.00	1000.00
Other (describe)	2500.00	3000 po
TOTAL EXPENSES	253.812.00	321, 274.80
NET (Income - Expenses)		

## ORGANIZATION: SCHEDULE OF EXPENDITURES OF FEDERAL AWARDS

	Faderal Granter/Pass- Through Granter/Program or Cluster 19th	Federal COPA Number	Price Through Entity's Identifying Stumber	Citizan Delivativa Sistematica	Popel Sederal Expendibules
					\$
U.S. Dept. of	[Agency Name]			\$	3
Direct Program	[Program Name]				\$
Passed Through	[Entity Name]			\$	3
	[Program Name]				\$
Total U.S. Dept. of	[Agency Name]		_	\$	,
U.S. Dept. of	[Agency Name]			\$	\$
Direct Program	[Program Name]				
Passed Through	[Entity Name]			\$	\$
1 3350 YIII OOB.	[Program Name]				<del> </del>
Total U.S. Dept. of	[Agency Name]			\$	\$
U.S. Dept. of	[Agency Name]			\$	\$
Direct Program	[Program Name]				ļ. <u>.                                   </u>
Passed Through	[Entity Name]			\$	\$
rassea through	[Program Name]				ļ
Total U.S. Dept. of	[Agency Name]			\$	\$
Total Expenditure of	NIA	NIA	NIA	SNIA	SNIA
Federal Awards	1011	////	- WIM	7/1/	74111
NH Dept. of	[Agency Name]			\$	\$
	[Program Name]				<u> </u>
Total NH Dept. of	[Agency Name]			\$	\$
NH Dept. of	[Agency Name]			\$	\$
	[Program Name]				
Total NH Dept. of	[Agency Name]			\$	\$
NH Dept. of	[Agency Name]			\$	\$
	[Program Name]				
Total NH Dept. of	[Agency Name]			\$	\$
Local Assistance:	[Agency Name]			\$	\$
	[Program Name]				
Total Local Assistance:	[Agency Name]			\$	\$
Total State and Local Awards	NIA	NIA	NIA	* NIA	NIA
TOTAL FEDERAL, STATE, & LOCAL ASSISTANCE	NIA	NIA	NIA	\$ NIA	NIA

I CERTIFY THAT THE INFORMATION CONTAINED IN THIS APPLICATION IS TRUE AND CORRECT AND THAT IT CONTAINS NO FALSIFICATIONS, MISREPRESENTATIONS, INTENTIONAL OMISSIONS, OR CONCEALMENT OF MATERIAL FACTS.

11/17/23 DATE SUPUNSIYE

## FFATA Checklist (contracts \$30,000 and over)

The Federal Funding Accountability and Transparency Act (FFATA) require the Office of Management and Budget (OMB) to maintain a single, searchable website that contains information on all Federal spending awards. As part of this, the City of Dover's CDBG program requires all agencies that meet the following thresholds to report when the agencies:

- had a gross income, from all sources, over \$300,000 in the agency's previous tax year, and
- have been awarded \$30,000 and over.

Title

Please check box, sign and date below and return form	n if your agency <u>does not</u> meet the above thresholds. [
-------------------------------------------------------	---------------------------------------------------------------

10	Be Filled Out By Dover CDBG Staff
Award title descriptive of the funding action	
CFDA program number for grant	14.218
Program source	CDBG
Amount of award	
	To Be Filled Out By Agency
Name of agency receiving award	
Address of the entity including:	
Place of performance including:	
Congressional district	
	1.
	2.
Total compensation and names of top five executives*	3.
executives	4.
i 1	5.
DUNS number	
Central Contractors Registration (CCR) number**	
unnually, and (2) Compensation information is r	from the federal government, and those revenues are greater than \$25M not already available through reporting to the SEC. **Note: Because CCR
System (DUNS) Number. For subgrantees, O	ATA is the entity's Dun & Bradstreet (D&B) Data Universal Numbering MB has issued interim final guidance requiring such recipients to obtain the metal be requested via the web at: http://fedgov.dnb.com/webform
How do you get a DUNS number? The unique identifier used in reporting to FF. System (DUNS) Number. For subgrantees, O a valid DUNS number. DUNS numbers may  **What is a CCR and how do you register?  CCR stands for Central Contractor Registrat Government. CCR collects, validates, stores,	ATA is the entity's Dun & Bradstreet (D&B) Data Universal Numbering MB has issued interim final guidance requiring such recipients to obtain be requested via the web at: http://fedgov.dnb.com/webform tion, which is the primary registrant database for the U.S. Federal and disseminates data in support of agency acquisition missions. d become familiar with CCR is provided below.





A Division of HCSC | 603-332-3065

Homeless Center for Strafford County 202 Washington Street Rochester, NH 03869

Camera System Project Proposal -2311008

16 Quarry Drive, Rochester, NH 03867 v/603.335.9900 · f/603.335.9910 · info@howardsystems.net



November 16, 2023

Rachel Gilman
Board Vice President
Homeless Center for Strafford County
202 Washington Street
Rochester, NH 03869

Via e-Mail: Rachel Gilman (homedrgilman@aol.com) Jenn Pare (jpare@hcsnh.org)

Subject: CCTV System

Dear Rachel.

Thank you for allowing us to provide this proposal for the above referenced project. As a company providing technology integration services in Municipal, Commercial and Residential locations throughout New England and beyond, our past performance shows a leading role in the type of installation that would support your requirements.

Howard Systems understands the need to have systems meet budgets. We also look at long and short term cost and have provided a product that will allow upgrades to the CCTV system at a much less cost in the future.

### **SCOPE:** CCTV System

Howard Systems will provide and install a multi-site/multi-server intelligent IP surveillance software suite on a new commercial NVR server with monitor, keyboard, mouse, and 20TB onboard hard drive storage provided by Howard Systems. The NVR has a 3-year warranty. This software allows for up to 32 cameras and the NVR server can support an unlimited number of concurrent viewing clients. Howard Systems will provide and install seventeen (17) new cameras. Four (4) new IP 360/180-degree view cameras and thirteen (13) new IP fixed lens IR dome cameras in and around the main building. Four (4) 360 cameras on each outside corner of the building covering 100% of outer building areas. One (1) fixed camera covering smoking area. Three (3) fixed cameras outside above each door covering detail entrance and exit view. One camera (1) inside basement area covering general activity of common area activity and storage area. Five (5) fixed cameras inside on the first floor (2-Kitchen, 2- Main halls and 1- Front door). Second floor three fixed cameras (1-covering left hall, 1-covering right hall and 1-covering laundry room).

Seventeen (17) IP cameras are included in this proposal with cabling and interfacing with the new system, a system router and a built in 24 port POE switch provide data connection to cameras as well as viewing over the existing network. The network router and NVR will be installed in the basement in a new secured wall enclosure the Dmarc board. System allows for iPhone and Android mobile viewing with available apps. The proposal includes termination of new Cat6 cable, 24 port patch panel, wire management, patch cords, cameras, switch, software, power supply, UPS, shelves, monitor, keyboard, mouse, programming,

Voice: 603.335.9900

Fax: 603.335.9910

training, labeling and required equipment for a complete installation. Howard Systems will provide "soft copy" documentation of the install. This current configuring of the CCTV wiring and install allows for a more organized and documented installation.

Howard Systems will build pathways as needed.

### Suggestion and solution benefits

The system is an enterprise system with unlimited clients, and there are no limitations on concurrent users. You will have the ability to export multiple cameras that can all be played back at once using the software player or windows media.

The system allows for client viewing software to be installed on any PC/Laptop or mobile device to view live and recorded events.

Howard Systems will work with Management for camera placement and lens adjustment to provide the desired views.

Howard Systems will provide procurement, installation, testing and commissioning of CCTV system.

Recorded material can be downloaded to a file and time stamped. Recorded video can be sent via email.

The IP application would provide and allow for cost effective upgrades in the future allowing integration of existing cameras. The IP would be an upfront cost but give a unified and scalable solution across your buildings platform by reducing training cost and man hours in retrieving video from different systems. As technology hardware and software is changing so rapidly this would allow the video to keep up with the changes and reduce down time and cost. The CCTV software would also allow the owners to use the same CCTV software on a server/PC at another site. The video can be integrated into the access control and other systems in the future.

The 360/180-degree view cameras cover as much area as 3 to 4 fixed IP cameras and allow for less disruption to the appearance of the walls, rooms and building.

The camera can view at a wide angle of 360/180 degrees, providing complete video security with no dead angles. Featuring WDR Pro, the camera captures both the dark and bright areas of an image and combines the differences to create a highly realistic representation of the original scene. Further, with added SNV technology, high-quality full-color surveillance video becomes possible even under low-light conditions. These combined features enable the camera to provide video quality remarkably close to the capabilities of the human eye. When installing the unit, the unique mounting design facilitates easy installation on a wall or desktop in order to capture faces at eye level. Further increasing the level of surveillance, a built-in microphone that records sound within a 5-meter radius.

The camera also supports the industry-standard H.264 compression technology, drastically reducing file sizes and conserving valuable network bandwidth.

### **SCOPE: Door Alarms**

Howard Systems will provide and install a Battery Powered Door Exit Alarm on three doors identified. Each alarm are key activated and deactivated and comes with 2 keys, mortise Key Lock Cylinder and door contacts wired to the door.

Voice: 603.335.9900

Fax: 603.335.9910

### Suggestion and solution benefits

Takes a 9 volt battery easy to change and can be rekeyed locally

### PROJECT FEE:

The price for the proposed above is: \$48,814.00

### ASSUMPTIONS:

The following assumptions were made in preparation of this scope of work. Deviations from these assumptions will be subject to negotiation.

- Work accomplished during Howard Systems' normal business hours and Howard Systems will have ready access to the work areas on the agreed installation dates.
- Material may have a 2 to 3 week lead time.
- · Customer to provide 110v as needed.
- Customer responsible for network connection.
- Service calls do not include replacement of equipment not covered under warranty.
- 60% of cost due upfront. 40% remainder due at completion.

Howard Systems can provide your company with additional low voltage system from design to installation and service after the install on Phone System (VoIP or PBX) Access, Intrusion, Monitoring and Network Support with a 24X7 support available on your systems. Let Howard Systems integrate your older systems with new more effective technology.

TERMS:	
Howard Systems standard terms apply.	
ACCEPTED BY:	
Printed Name:	
Signature:	Date:
Oignature.	
Title:	
Purchase Order:	

Voice: 603.335.9900 Fax: 603.335.9910





ESTIMATE #

4372

DATE

11/13/2023

PO #

### **CUSTOMER**

Envert Military Part

alikusu ya talibasi Pari Bernistan Kenili Jose

Homeless Center for Strafford County Jennifer Pare 202 Washington Street Rochester, NH, 03839 (603) 332-3065 jpare@hcscnh.org

### SERVICE LOCATION

Homeless Center for Strafford County

202 Washington Street Rochester, NH, 03839 (603) 332-3065 jpare@hcscnh.org

### **DESCRIPTION**

#### **FULL BUILDING CCTV SYSTEM**

- (4) exterior turret cameras and brackets, (12) interior dome cameras, (2) interior fisheye cameras
- complete wiring throughout space as needed, all cabling to basement, include (1) network PoE switch, (1) UPS and install both in basement existing server rack

### **Estimate**

Description	Qty	Rate	Total
Service Charge #1			\$250.00
DW Spectrum video server, 8TB of storage, free apps/software/upgrades, windows 10/11 OS, tower style (up to 30 cameras)	1.00	\$1,985.0 0	\$1,985.00
DW Digital Watchdog spectrum VMS IP camera licenses, 4 PACK	5.00	\$364.00	\$1,820.00
UNV 4MP Turret IP Camera, 30M IR, 2.8MM Fixed Lens	4.00	\$239.00	\$956.00
UNV wall mount & junction box for turret cameras, (white) finish	4.00	\$56.00	\$224.00
UNV 4MP Dome IP Camera, 30M IR, 2.8MM Fixed Lens	12.00	\$239.00	\$2,868.00
DW 5MP fisheye IP camera, with digital dewarp feature, PoE powered, (white) finish	2.00	\$665.00	\$1,330.00
BV-Tech 18 port PoE switch with 1 uplink, 250W max output	1.00	\$385.00	\$385.00
CBP 500VA 1U rack mount UPS, 6 outlets, (black) finish	1.00	\$249.00	\$249.00
VC 6" CAT6A slimline patch cable, (any color)	20.00	\$3.75	\$75.00
VC CAT6 keystone jack, (any color)	20.00	\$6.25	<b>\$125.0</b> 0

VC 24port modular patch panel, less keystones, 1U, (black) finish	1.00	\$38.50	\$38.50
General Materials (cable, connections, fasteners, conduit, ect)	1.00	\$225.00	\$225.00
CAT6 network cable drop. Includes: faceplate, jacks, patch cable, install, and certification of line	18.00	\$155.00	\$2,790.00
LABOR: install, programming, networking, and testing	1.00	\$3,625.0 0	\$3,625.00

Estimate Total:

\$16,945.50

# **APPLICATION: DOVER CDBG FY24**

Applicant	INFORMATION
Organization 40 MUSS Centurar Strafford	Tax ID 02-0519859
	Replacement
Name of Executive Director Jennifer Pare	
Mailing Address 202 Washington 31. Roc	nesier N403839
Physical Address	
Contact Person Kathleen Levesque	Phone 403-781= 0698
contact Person Kathleln Levesque E-Mail Kathelevesque Egmail. Com	website hcscnh.org
Please Identify the Type of Organization Applying for Fund	
☐ For-profit at Government	uthorized under 570.201(o) Unit of
☐ Faith-based Organization ☐ Institution o	of Higher Education
Other (Explain):	
Tax ID# 02-0519859	
SAM UEI #	SAM Expiration Date
ACTIVITY or PROJECT INFORMATION	
ACTIVITY OR PR	OJECT INFORMATION
Amount of Dover CDBG funds requested for activity/proje	ct:\$ 5,000
Provide a <u>very brief</u> summary of the <u>activity</u> or <u>project</u> for two sentences (i.e. After School Care for K-4 <sup>th</sup> grade stude ROMACL 2 WINDOWS IN HO	which the funds are requested. Keep responses to one or nts. Repair of homeless shelter roof.)  LUTCHEN HAT DO NOT  NOT OPEN FOR AIT FLOW & VENHATION
PROJEC	CT LOCATION
Location(s) where services will be provided or physical im	provements will be made.

BENEFICIARIES
Beneficiaries:
For FY 2024 (7/1/2023 – 6/30/2024) please provide the <i>estimated</i> number of unduplicated Dover beneficiaries that will benefit from this CDBG funded activity or project, not necessarily your entire client population (Note: these numbers will be monitored during the funding year):
.50
For FY 2022 (7/1/2021 – 6/30/2022) please provide the number of unduplicated Dover beneficiaries that benefited from this activity or program, not necessarily your entire client population:
Were Dover CDBG funds used to fund this activity or project in FY 2023 (7/1/2022 – 6/30/2023):
if so, how much? $NO$ .
Beneficiary type: (e.g. Homeless Individuals, Low-Income Households, etc.)  HONUSS MAINAUUS + FAMILIS
CLIENT POPULATION
Does your organization have criteria/protocols in place that are used to determine when clients will or will not receive assistance for this program or activity?:  YesNo
If yes, are the criteria/protocols in writing?: Yes No
NARRATIVE - <u>Public SERVICE</u> ACTIVITY OR PROGRAM <u>Only</u>
Please provide a detailed description for the proposed <u>activity</u> (not the organization). This section should describe the use of funds, why the funds are needed and how the funds will ultimately benefit Dover low-moderate income individuals.
Please indicate who prepared the overall cost estimate for the activity.
NARRATIVE — PUBLIC FACILITY ACTIVITY OR PROJECT ONLY
Please provide the following information for the proposed project (not the organization):
Describe the nature of the project: RICLUS WINDOWS IN KITCHON THAT CUMENTLY CO NOT OPEN WITH A WINDOWS THAT WILL OPEN Describe how the project will ultimately benefit Dover low/moderate income individuals or Dover presumed benefit
populations: Outlow & ventuation in Shelter Kitchen when cooking + to let fresh Proposed project starting date: Sept 2024
Proposed project completion date: Sept 2024
Provide a total project cost broken down by major phases of the project (purchase property, clearing & grading, foundation, building construction, etc.): \$ 5000,000 purchase, insulation, caucurs, wood
Note: Written estimates, <u>based upon the information provided above</u> , are required and must be submitted with this application. Estimates must be prepared by qualified individuals/companies. Please include three estimates.

Performance (	DUTCOME MEASURES			
Provide the <u>outcomes</u> proposed & the <u>method of measurement</u> . You may list multiple outcomes.				
Outcome	Measurement			
Example 1: Decrease in number of "latch-key kids"  Example 2: Decreased dependence on emergency care facilities for non-emergency care of low/mod adults	Example 1: # of children who participate in afterschool program  Example 2: Increase in number of low/mod income residents that seek care from health program.			
functional k-tenon windows	allows fresh aw in & smore/sleamout			
alcrease # of five alarms are to Smoke in known	allows the dept to focus in true emergencies a not false alarms.			

DESCRIPTION OF <u>ORGANIZATION</u>
Please provide a description for the <u>organization or agency</u> that is undertaking the activity or project.  HOMOLOSS SNOLLER For MINDUOLS & FAMILY IN STRAFFYD COUNTY + SOUTHON MOINT.
sounding.

#### AUDIT AND EVALUATION

Does your organization have an annual CPA audit or other financial statement?

If yes, please submit most recent audit or financial statements as an attachment to this application.

If yes, please note the agency/program and how often the evaluation occurs.

BOARD OF D	DIRECTORS
Name	Residence (city/town)
Kathleen Levesque-President	Rochester, UH
Rachel Gilman-Vice President	New Durham, NH
Jolene While head - Treasurer	TROCHUSTER, NH
700511K-Sloretary	Dover, NH
Brant-Dolleman - Director	Dover, NH
Jim Korth-Director	Bannatur NH
Tony Viel-Director	Rochester, NH
Stacky Coms-Director	Farmington NH
Ken Mauser-Director	Rochester, NH

#### **BUDGET: ACTIVITY or PROJECT**

Use box 1 or 2 below to provide a budget for the proposed activity or project. Include all proposed expenses. Note: Documentation must be kept that clearly tracks the use of the CDBG funds for the requested activities.

	A	В	A+B
	Dover CDBG Funds Requested	Other Funding*	Total Proposed Budget
Office Supplies			
Utilities			
Repairs/Maintenance			
Travel			
Salaries (List relevant positions)			
Other:			
TOTAL PROPOSED BUDGET:			

	Α	В	A + B Total Proposed Budget	
	Dover CDBG Funds Requested	Other Funding*		
Hard Costs Note: Federal wage rates may reflect Davis Bacon wage rates estimates.		oficants are encouraged to	obtain estimates that	
Construction	\$5000.00	0	\$ 5000.00	
Other (list)				
Total Hard Costs Soft Costs	\$5000 . <u>00</u>	Ø	₹ 5000.a)	
Acquisition		<u>arango alamper (                                   </u>		
Appraisals	sel attached e	Stymores		
Design/Engineering				
Other(list):				
Total Soft Costs				
TOTAL PROPOSED BUDGET:	Em.00	6	5000.00	

<sup>\*</sup> Use the following table (Activity or Project Funding Sources) to identify other funding sources that will be used for this specific activity or project.

#### **ACTIVITY OR PROJECT FUNDING SOURCES**

Other Funding Sources - please indicate the source and amount of other funding committed, pending or proposed that will be used for this activity or project, if any. Do not include Dover CDBG amount requested.

Funding Source (Hamela) of funding source(4))	Committee Proposed	c, Panding ox Amount (8):	Total Amount (\$) Biglination
	Committed:		
Federal:	Pending:	NIA	
	Proposed:		
	Committed:		
State:	Pending:	NIA	
	Proposed:	, , , , ,	
	Committed:		
Local:	Pending:	NIA	
	Proposed:	[7] [7]	
	Committed:		
Private:	Pending:	NIA	
	Proposed:	10 17 (	
	Committed:		
Portsmouth CDBG:	Pending:	NIA	
	Proposed:	1017	
	Committed:		
Rochester CDBG:	Pending:	NA	<u> </u>
	Proposed:	10/71	
	Committed:		
Other:	Pending:	NIA	
	Proposed:	10 171	
	Committed:		
Total:	Pending:	NIA	
	Proposed:		

**Organizational Commitment**: For public facility projects (building addition, new roof, replacement windows, etc.) – indicate the amount of funds that the organization will be contributing to the project.

Funding Source (Name of Parent Organization)	Committed, Pending or Proposed Amount (\$)		Explanation		
Haxeless Contentor Strafford County	Committed: Pending: Proposed:	Ø	we do not have any extra funds to contribute towards this project.		
Total:		Ø			

### **BUDGET: ORGANIZATION**

Please provide a breakdown of your <u>organization's</u> overall annual budget. Please indicate the dates of your budget period, i.e. July 1 to June 30 or January 1 to December 31.

Budget Period: from 7   1 to 6 30		Current Year	Next Year (projected)
REVENUES			
Federal Funds		Ø	20,000.00
State Funds		8	20,000.∞
Foundations/Private Contributions		17,450.00	80,000.00
United Way		8	&5,000.∞
Fundraising or other income		70,000.00	78,000.00
Other (describe)		5,500.00	10,000.00
Community Dev. Block Grant (Include anticipated request)		5000.00	20.000.00
	TOTAL REVENUE	97,950.00	193.000.00
EXPENSES			
Salaries		202,000.00	260,000.00
Fringe Benefits		1560.00	2000.00
Supplies (include printing/copying)		14,400.00	15,840.00
Travel		Ø	Ø
Training		Ø	2000.00
Communications		2184.00	3000.00
Audit		Ø	1500.00
Property Maintenance		13.668.00	15.034.80
Service Contracts		17000.00	17,900.00
Construction Supplies/Materials		500.00	1000.00
Other (describe)		2500.∞	3000.00
	TOTAL EXPENSES	253,812.00	321,274.80
NET (Income - Expenses)	:		

# ORGANIZATION: SCHEDULE OF EXPENDITURES OF FEDERAL AWARDS

	Federal Grantor/Pasa- Through Grantor/Program or Cluster Title	Federal COFA Number	Pass-Through Entity's identifying Number	Passed Theough to Subrectplant	Potpi Federal Expenditures
	[Agency Name]			\$	\$
U.S. Dept. of			-	<u> </u>	
Direct Program	[Program Name] [Entity Name]			s	\$
Passed Through	(Program Name)			<u> </u>	
	[Agency Name]			Ś	\$
Total U.S. Dept. of	[Agency Name]			· ·	7
U.S. Dept. of	[Agency Name]			\$	\$
Direct Program	[Program Name]				
Passed Through	[Entity Name]			\$	\$
	[Program Name]				
Total U.S. Dept. of	[Agency Name]			\$	\$
U.S. Dept. of	[Agency Name]			\$	\$
Direct Program	[Program Name]				
Passed Through	[Entity Name]			\$	\$
rassed initiagir	[Program Name]				
Total U.S. Dept. of	[Agency Name]			\$	\$
Total Expenditure of Federal Awards	NA	NA	NIA	5 NIA	SNIA
NH Dept. of	[Agency Name]			\$	\$
	[Program Name]				
Total NH Dept. of	[Agency Name]			\$	\$
NH Dept. of	[Agency Name]			\$	\$
	[Program Name]				· · · · · · · · · · · · · · · · · · ·
Total NH Dept. of	[Agency Name]			\$	\$
NH Dept. of	[Agency Name]	***		\$	\$
Twi Dept. Of	[Program Name]		<del></del>	7	+
Total NH Dept. of	[Agency Name]			\$	\$
	[4			\$	
Local Assistance:	[Agency Name] [Program Name]			, , , , , , , , , , , , , , , , , , ,	\$
Total Local Assistance:	[Agency Name]			\$	\$
Total State and Local Awards	MA	NIA	NIA	* NIA	SNIA
TOTAL FEDERAL, STATE, & LOCAL ASSISTANCE	NIA	NIA	NA	SNIA	\$N[A

I CERTIFY THAT THE INFORMATION CONTAINED IN THIS APPLICATION IS TRUE AND CORRECT AND THAT IT CONTAINS NO FALSIFICATIONS, MISREPRESENTATIONS, INTENTIONAL OMISSIONS, OR CONCEALMENT OF MATERIAL FACTS.

Jennife Pare

11/17/23 DATE Supervisor

# FFATA Checklist (contracts \$30,000 and over)

The Federal Funding Accountability and Transparency Act (FFATA) require the Office of Management and Budget (OMB) to maintain a single, searchable website that contains information on all Federal spending awards. As part of this, the City of Dover's CDBG program requires all agencies that meet the following thresholds to report when the agencies:

- had a gross income, from all sources, over \$300,000 in the agency's previous tax year, and
- have been awarded \$30,000 and over.

Title

Please check box, sign and date below and return form if your agency <u>does not</u> meet the above thresholds. $\Box$	Please check box, sign and date below and return form if your agency d	loes not meet the above thresholds. 🗌	]
------------------------------------------------------------------------------------------------------------------------	------------------------------------------------------------------------	---------------------------------------	---

	Be Filled Out By Dover CDBG Staff
Award title descriptive of the funding	
action	
CFDA program number for grant	14.218
Program source	CDBG
Amount of award	T. D. F. J. O. A Pr. America
	To Be Filled Out By Agency
Name of agency receiving award	
Address of the entity including:	
Place of performance including:	
Congressional district	
	1.
	2.
Total compensation and names of top five executives*	3.
executives.	4.
	5.
DUNS number	
Central Contractors Registration (CCR) number**	
	from the federal government, and those revenues are greater than \$25M not already available through reporting to the SEC. **Note: Because CCR
egistration expires annually, grantees are required for do you get a DUNS number? The unique identifier used in reporting to FF and the control of the contr	ATA is the entity's Dun & Bradstreet (D&B) Data Universal Numbering
egistration expires annually, grantees are required to do you get a DUNS number? The unique identifier used in reporting to FF a system (DUNS) Number. For subgrantees, O valid DUNS number. DUNS numbers may *What is a CCR and how do you register? CCR stands for Central Contractor Registrat Government. CCR collects, validates, stores,	ATA is the entity's Dun & Bradstreet (D&B) Data Universal Numbering MB has issued interim final guidance requiring such recipients to obtain the requested via the web at: http://fedgov.dnb.com/webform  ion, which is the primary registrant database for the U.S. Federal and disseminates data in support of agency acquisition missions. It become familiar with CCR is provided below.



www.granitestateglass.com

( ) Concord	224-8897	( ) Plymouth	536-1205
( ) Conway	447-5471	( ) Portsmouth	436-0001
( ) Gilford	528-4748	(X) Rochester	332-1385
( ) Hudson	883-8545	( ) W. Lebanon	298-2980
( ) Keene	352-4527	( ) Wolfeboro	569-4311
( ) Laconia	524-0407	( ) Burlington, VT	802-862-5458
( ) Manchester	668-8735	( ) St. Johnsbury, VT	802-441-4127

# Proposal & Agreement

Homeless Center Of Strafford County 202 Washington Street Rochester, NH 03839 Attn: Rachel Gilman

603-781-2221 executivedirector@hcscnh.org September 29, 2023

Quote: D-27300

#### Furnish and Install:

# Two (2) GSG Advantage Harvey Single Casement Vinyl Windows

Specifications:

Hinged Left viewed from exterior New Construction with J-Fin

Style: Color:

White

Glass:

Double Glazed, Double Low-E RS, Argon

Energy Star Rating: 0.23 Exceeds Required 0.27

Grids:

White contoured - between the glass White, Compact folding handle

Hardware Finish:

Full Flex - fiberglass mesh


Screen: Details:

Includes Exterior Factory Applied Casing

Kitchen- Side & Rear Windows Spring/Summer 2024 Install

Price:

\$2,120.00 each





Warranties

Granite State Glass - 1-year Service and Workmanship

Harvey - Limited Lifetime Transferable on parts, mechanisms, and glass (including glass breakage)

**GSG** Advantages

Serving the Northern New England Market since 1984 Installation performed by Granite State Glass employees

Over 150,000 windows and doors installed

Our employees are fully covered by Worker's Compensation Insurance

Includes

Insulation and caulking

Removal of all debris and complete cleanup of work area

Washing of new windows and doors

**Excludes** 

Wood rot replacement not specifically listed above

Painting or staining

Payment: 50% deposit to order by cash, check, Visa, MasterCard or Discover with balance due the day of completion.

For the above work:

#### Four thousand two hundred forty dollars

\$4,240.00

- \*\* Will require a re-measure before order can be placed. \*\*
- \*\* Should the re-measure discover needed changes, a new proposal and price may need to be signed. \*\*

Prices are based on proposal being ordered complete. Any adjustment to the quantity count could result in the need to requote this proposal.

All material is guaranteed to be as specified. The work above to be performed in accordance with the specifications submitted and completed in a substantial workmanlike manner. You, the buyer, may cancel this transaction at any time prior to midnight of the third business day following the date of this transaction. Notice of cancellation can be verbal but must be followed up in writing no later than midnight of the following business day. This is a custom order, and all deposits are non-refundable. Any alteration/deviation from specifications will become an additional charge. Electrical, plumbing or HVAC work are the responsibility of the property owner. All agreements are contingent upon strikes, accidents, or delays beyond our control. Owner is responsible to provide permits if applicable. Drawings are similar but not exact representation of the design. Actual design may vary. Prices are subject to change upon final measurement.

Estimated start time is 10-12 weeks from the date of signed agreement, the deposit and final measurement. Orders that include factory paint or stain, tempered glass or custom hardware will increase lead time.

Signature:	
Note: This proposal may be withdrawn if not accepted within <u>30</u> days.	

Acceptance of Proposal: The above prices, specifications and conditions are satisfactory and are hereby accepted. You are authorized to do the work as specified. Payment will be made as outlined above.

Thank you for trusting Granite State Glass with your home improvement project!

Phil Tewell
Window, Door, and Siding Specialist
ptewell@granitestateglass.com/603-273-6196

#### R.A. JETT

#### Estimate 1185

#### CONSTRUCTION, LLC

19 Cottontail Ln

Farmington, NH 03835 US

603-365-7707

jettconstructionllc@hotmail.c

om

rajettconstruction.com



ADDRESS

HCSC'S 'Home for Now'

202 Washington Street

Rochester, NH 03839

DATE 11/08/2023 TOTAL \$6,111.45

P.O. NUMBER

**SALES REP** 

Windows Relocation

Bob

DATE		DESCRIPTION	QTY	RATE	AMOUNT
	General	General Carpentry- Windows Relocation Swap. Remove Siding Surrounding Windows, Remove Lower Level Windows and Kitchen Windows. Install Existing Lower level Windows into Kitchen Window Locations. Install Existing Non Opening Kitchen Widows into lower level openings. Tape Re- install siding.	1	4,296.00	4,296.00
	Materials	Materials- Siding Nails, Zip, Window and Door Foam	1	219.20	219.20
	Drywall Repairs	Drywall Repairs- Interior around windows	1	1,500.00	1,500.00
	Materials	Materials-45, Sanding supplies, Primer.	1	96.25	96.25

Materials Prices are Subjected to Change Due to the

Volatility of the Markets.

**TOTAL** 

\$6,111.45

All invoices are due within 14 days of the invoice date. Invoices 30 days past due from the invoice date will incur a late fee of \$75 Plus 2.5% of the total due and a \$25 Admin Fee Plus 2.5% monthly thereafter( Accrued Daily). Past Due Balance will be further subject to any costs incurred by R.A. Jett Construction LLC in collection activities should they become necessary. This includes but is not limited to: Attorneys Fees, Company representative down time costs. This will be the responsibility of the person signing this agreement. Failure to pay in full after 60 days will result in application of a mechanic's lien on property where work was completed.

We Accept Online Credit Card Payment (5% Processing fee will be added), Bank Payment(No Fee)

	•		
Approval <sub>2</sub>			
• •			

Accepted By

Accepted Date

# A Technology Design & Integration Company 16 Quarry Drive Rochester, NH 03867

То:	Homeless Center for Strafford County 202 Washington Street Rochester, NH 03869 Attn: Rachel Gilman Board Vice President	From:	Everett Howar 16 Quarry Driv Rochester, NH	e
Project	t Kitchen windows replacement	Locatio	n Rochester, N	1
Owner	Homeless Center for Strafford County	Date:	November 17	, 2023
Project	2311009	CC:		
☑ Urge	ent 🗹 For Review	☐ Please C	Comment	☐ Please Reply
New Re	quests as follows:			
chai 36 ii grid seal nee orde	place two (2) windows in the kitchen at H nnel and windows. Howard Systems will n. x 36 in. white painted clad wood right- s/grilles. Reinstall j-channel, siding and in ling with the repair or replacement of wind ded. The price includes a finished install ering.	provide and handed crant nside window dow trim as r	install two (2) ne k casement wind v trim. All window needed. Includes	ew construction windows, low with colonial as Include full painting, and as framing and siding as
Pric	e as above: <u><b>\$3,859.00</b></u>			
Terms: \$	Standard Terms Apply			
	PTED BY: d Name:			
Signati	ure:			Date:
Title:				

Morro, 603,335,9900

Fax: 603.335.9910